

## Model LK4460YHHB Yard Hydrant (Hose Bib) and Model LK4461YHLHB Yard Hydrant (Locking Hose Bib)

\*Please see table below for entire sku

### MODELS: LK4460YHHB and LK4461YHLHB

### GENERAL

Pedestal Steel yard hydrant with textured powder coat finish and E-Coat immersion for year-round beauty with minimum maintenance. The E-Coat immersion process coats the outside and inside of the hydrant for the ultimate in corrosion protection. Hydrant provides ability to connect garden hoses or fill pails in outdoor applications. Ideal for golf courses, ball parks and swimming pools for irrigation purposes. This hydrant is rated for inlet water pressure of 20-105 psi. Model LK4460YHHB is hydrant with nonlocking hose bib. Model LK4461YHLHB includes panel and a door that can be secured with a standard padlock (not included).

#### WATER INLET & DRAIN OUTLET

Inlet: 1/2" O.D. Tubing

### SUGGESTED SPECIFICATIONS

Hydrant shall include 10" domed cap with vandal-resistant screws. Model LK4460YHHB has access panel with recessed hose bib. Model LK4461YHLHB has access panel with recessed hose bib and a door that can be secured with a standad padlock (not included). Not designed for sub-freezing applications.

Note: Continued product improvement makes specifications subject to change without notice. See the Elkay website for the most current spec sheet





Each LK4460 / LK4461 consists of 1 carton of the following: Hydrant

Service Stop not included.

Job Name:	
Model:	Qty
Contact:	
Approval Signature:	
Notes:	

This specification describes an Elkay product with design, quality and functional benefits to the user. When making a comparison of other producer's offerings, be certain these features are not overlooked.

In keeping with our policy of continuing product improvement, Elkay reserves the right to change specification without notice. Please visit elkay.com for the most current version.

2222 Camden Court Oak Brook, IL 60523 630-572-3192 elkay.com

# MODELS LK4460YHHB and LK4461YHLHB Tubular Yard Hydrant

(CONTINUED)

### MOUNTING INSTRUCTIONS and PLUMBING CONNECTIONS

Provide solid, well-drained surface to mount hydrant (concrete pad recommended.) (6) 3/8" minimum fasteners (not included) should be attached securely to mounting surface in order to secure fountain. (Refer to rough-in diagram.)

Locate and install plumbing through ground as required. **NOTE: Hydrant is not furnished with service valve.** 

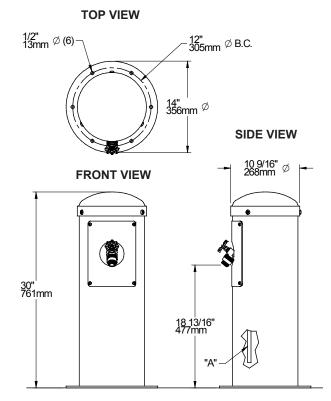
Position hydrant over plumbing and secure base to fasteners. Remove access panel and connect supply and water lines. Turn on water supply and check for leaks. Reassemble access panel to pedestal. Refer to owners' manual for detailed instructions.

Hydrant is rated for inlet water pressure of 20-105 psi. A pressure reducing regulator should be used if the inlet water supply exceeds 105 psi.

NOTE: Not designed for sub-freezing applications.

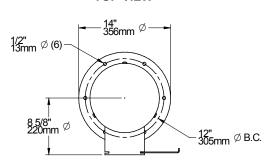
### **OPERATING PRESSURES:** Supply water 20 – 105 psi maximum

# Model LK4460YHHB



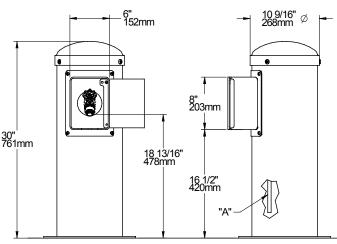
## Model LK4461YHLHB

**TOP VIEW** 





SIDE VIEW



A = 1/2" O.D. UNPLATED COPPER TUBE CONNECT SHUT OFF VALVE BY OTHERS