# Samsung Front-Load Electric Dryer

# 7.5 cu. ft. Capacity DOE



## Signature Features

#### 2016 ENERGY STAR® Certified

• Meets the strict 2016 energy efficiency specifications and standards.

#### Multi-Steam Technology

• Steam away wrinkles, odors, bacteria and static.

#### **Vent Sensor**

• Detects duct blockages and reminds you to clean your vent.

### **Available Colors**



Black Stainless Steel (shown)



White



Multi-Steam Technology



Vent Sensor

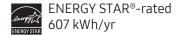
#### **Features**

- 2016 ENERGY STAR® Certified
- Multi-Steam Technology
- Vent Sensor
- Stainless Steel Drum
- Eco Dry Technology
- Smart Home Ready
- Smart Care
- Sensor Dry
- 14 Preset Dry Cycles
- 13 Options
- 5 Temperature Settings
- 4-Way Venting
- Dual Heaters
- Dryer Rack
- Dryer Drum Light
- Reversible See-Through Door

### Convenience

- Child Lock
- My Cycle Option
- Filter Check Indicator

### Rating



# **DV50K7500EV**

# SAMSUNG

# Samsung Front-Load Electric Dryer

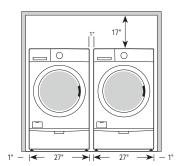
7.5 cu. ft. Capacity DOE

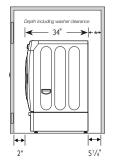
# **Installation Specifications**

If the washer and dryer are installed together or the dryer alone, the closet front must have two unobstructed air openings for a combined minimum total area of 72-inch² (see stacked build below). Your washer alone does not require a specific air opening.

#### 1. Alcove or closet installation

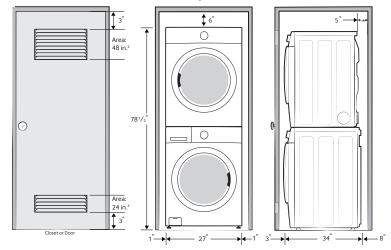
Minimum Clearance for Closet and Alcove Installations:





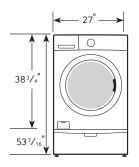
\*Required spacing (External exhaust elbow may require additional space.)

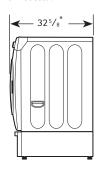
### 2. With stacked washer and dryer

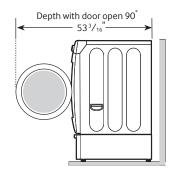


#### **Dimensions**

Required Dimensions for Installation with Pedestal:







#### 4-Way Venting

#### 14 Preset Dry Cycles:

Refresh, Wrinkle Away, Steam Sanitize, Eco Normal, Normal, Heavy Duty, Permanent Press, Active Wear, Bedding, Delicates, Wool, Time Dry, Air Fluff, Quick Dry

#### 13 Options:

Mixed Load Bell, Wrinkle Prevent, Anti-Static, My Cycle, Rack Dry, Adjust Time (Up), Adjust Time (Down), Eco Dry, Sound, Child Lock, Smart Control, Smart Care, Drum Light

### 5 Temperature Settings:

High, Medium, Medium Low, Low, Extra Low

#### 5 Dry Levels:

Very Dry, More Dry, Normal Dry, Less Dry, Damp Dry

#### Warranty

One (1) Year Parts and Labor

#### Product Dimensions & Weight (WxHxD)

Dimensions: 27" x 38<sup>3</sup>/<sub>4</sub>" x 32<sup>5</sup>/<sub>8</sub>"

Weight: 126 lbs

### Shipping Dimensions & Weight (WxHxD)

Dimensions:  $29^{3}/_{8}$ " x  $42^{3}/_{8}$ " x  $34^{11}/_{16}$ "

Weight: 134 lbs

Electric

Black Stainless Steel	DV50K7500EV	887276135946
White	DV50K7500EW	887276135960
Gas		
Black Stainless Steel	DV50K7500GV	887276135977
White	DV50K7500GW	887276135984

Model#

**UPC Code** 

#### **Matching Washer**

Black Stainless Steel WF50K7500AV 887276135557 White WF50K7500AW 887276135564