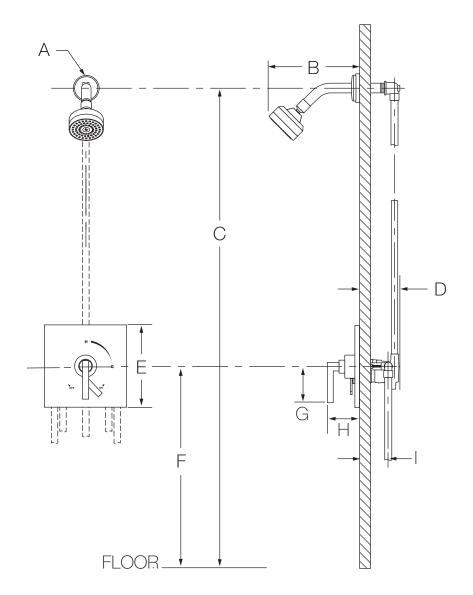






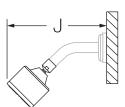
S-3601 Shower System Specification Submittal

Dimensions

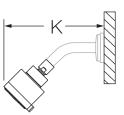


Measurements	
Α	Ø 2-1/2", 64 mm
В	6", 152 mm
С	Ref. 77", 1956 mm
D	3-1/2", 89 mm
Е	7-1/2", 191 mm
F	Ref. 42", 1067 mm
G	3-1/8", 79 mm
Н	3-1/2", 89 mm
I	Rough-in
	2-3/8" ± 1/2", 60 mm ± 13 mm
J	6-3/4", 171 mm
K	6-3/4", 171 mm
L	5-5/8", 143 mm
_	6-3/4", 171 mm 6-3/4", 171 mm

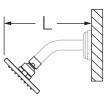












Notes:

- 1) All dimensions measured from nominal rough-in (see I as reference).
- 2) Dimensions subject to change without notice.