SYMMONS[®] Sereno[®]

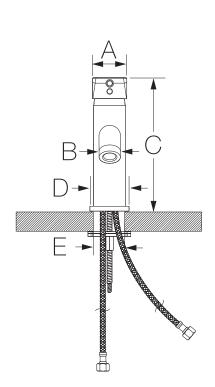
SLS-0488-1.0, SLS-0488-1.5 Single Handle Lavatory Faucet Installation Guide

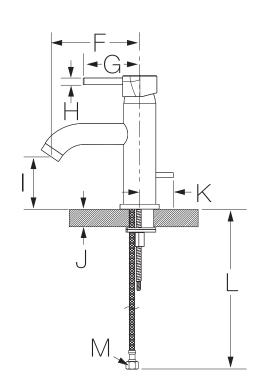


E

Feature Highlights	Options/Modifications	
Single Handle Lavatory Faucet shall include single hole mount configuration, ceramic cartridge, braided hose connections, metal drain assembly and 1.0 gpm (3.8 L/min) aerator. Faucet shall be metal construction, plated in standard polished chrome finish.	□ -1.0 CG 1.0 gpm (3.8 L/min) aerator □ -1.5 CG 1.5 gpm (5.7 L/min) aerator □ -STN Satin Nickel finish	
Model Numbers	Note: Append appropriate -suffix to model number.	
 SLS-0488-1.0 Single Handle Lavatory Faucet (1.0 gpm - 3.8 L/min) SLS-0488-1.5 Single Handle Lavatory Faucet (1.5 gpm - 5.7 L/min) Warranty 	Compliance -ASME A112.18.1/CSA B125.1 -NSF/ANSI 61.9, NSF/ANSI 372 -WaterSense 1.5 gpm (5.7 L/min)	
 Limited Lifetime - to the original end purchaser in consumer/residential installations. 5 Years - for industrial/commercial installations. Go to www.symmons.com/warranty for complete warranty information. 		

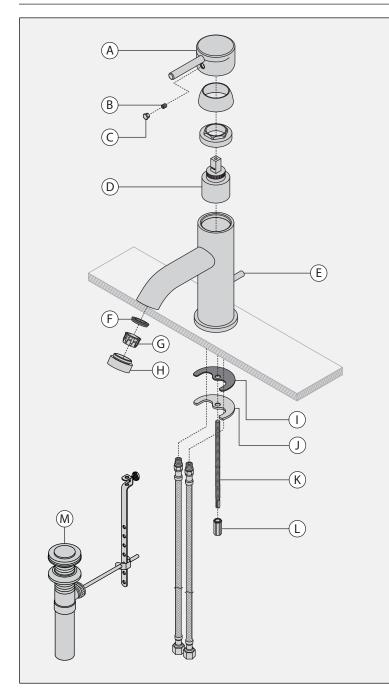
Dimensions





	Measurements		
Α	Ø 1-3/4", 44 mm		
В	1-3/16", 30 mm		
С	7-3/8", 187 mm		
D	Ø 2-1/4", 57 mm		
	Hole Size:		
E Min. Ø 1-1/4", 32 mm			
	Max. Ø 1-3/4", 44 mm		
F	4-15/16", 125 mm		
G	3-1/8", 79 mm		
Н	Ø 3/8", 10 mm		
Ι	2-15/16", 75 mm		
J	Deck Thickness Ref.		
J	Max. 1-1/4", 32 mm		
Κ	1-7/8", 47 mm		
L	14-1/2", 368 mm		
М	3/8" compression fitting		

Parts Breakdown



Replacement Parts				
ltem	Descripti	on	Part Number	
A B C	Handle Set Screw Plug Button		RL-043	
D	Cartridge		RL-236	
E	Lift Rod		RL-060	
F G H	Gasket Aerator Housing		FLR-110-1.0 (1.0 gpm) FLR-110-1.5 (1.5 gpm)	
I J K L	Rubber Washer Metal Washer Mounting Rod Mounting Nut		RL-062	
М	Metal Drain Assembly		RL-154LR	
Tools Required for Installation				
Adju	stable Wrench			
Allen Wrench: Handle (2.5 mm)				
Plumber Putty				
Plumber Tape				
Silicone				

Installation Notes:

- 1) Apply a bead of clear silicone around the perimeter of all faucet trim installed to deck surface.
- Apply plumber tape to threaded connections as necessary.
 DO NOT use plumber tape on fittings with face seal washers or o-rings.
- 3) DO NOT OVERTIGHTEN fittings with face seal washers or o-rings.

WARNING: This product can expose you to chemicals including lead, which is known to the state of California to cause cancer, birth defects, or other reproductive harm. For more information, go to www.P65Warnings.ca.gov.