

Ceric[™] 5.5' Bath **K-8336**

Features

- Integral slotted overflow allows for deep soaking.
- Center toe-tap drain with Lithocast[™] material cover.
- Integral lumbar support.
- 17-1/8" (435 mm) soaking depth.
- 65" (1651mm) x 31-1/8" (790mm) x 22-7/8" (581mm)

Material

Lithocast™

Installation

Freestanding



Codes/Standards CSA B45.5/IAPMO Z124

KOHLER® One-Year Limited Warranty See website for detailed warranty information.

Available Color/Finishes

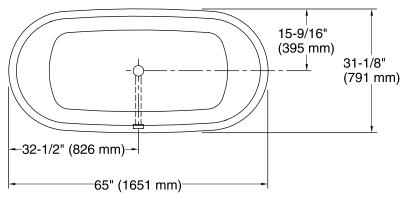
Color tiles intended for reference only.

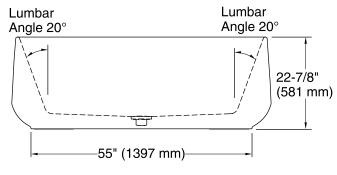
Color Code Description

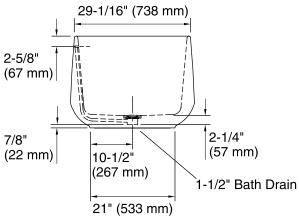
0 White











Technical Information

All product dimensions are nominal. Installation: Freestanding

Drain location: Center

Basin area, bottom: 48-5/16" x 24-5/16" (1228 mm x 618 mm)
Basin area, top: 61-3/16" x 27-7/16" (1554 mm x 696 mm)

Weight: 320 lbs (145.1 kg)

Minimum floor load: 133.5 lbs/ft² (651.8 kg/m²)

Water depth: 17-1/8" (435 mm) Water capacity: 90 gal (340.7 L)

Template: Footprint, 1314997, not required, not

included

Notes

Measure your actual product for rough-in details. Install this product according to the installation instructions.

The hot water supply should be 70% of the capacity of the bath or greater. Installations will vary.

Allow for 3" (76 mm) diameter of clearance around the drain pipe on finished floor material to prevent drain body interference during installation.



