

## Service for Milwaukee Tool ONE KEY Products

<u>can only be performed at this</u> <u>Milwaukee factory Central Repair Center:</u>

## MILWAUKEE TOOL Central Repair 1401 Sycamore Avenue • Greenwood, MS 38930-7277

Please send your tool directly to this location for service.

Or

## Via e-Service at: www.milwaukeetool.com/e-service

questions, please call 1.800.SAWDUST (1.800.729.3878)

Or

Return it to a MILWAUKEE *factory* Service Center location, freight prepaid and insured. A copy of the proof of purchase should be included with the return product.

> If you have questions please contact Milwaukee Product Service at: Product Technical Support via phone at: 262.783.8642

> > Or

## Via email at: METProductSupport @milwaukeetool.com

Disassembly is not recommended and could void the warranty.

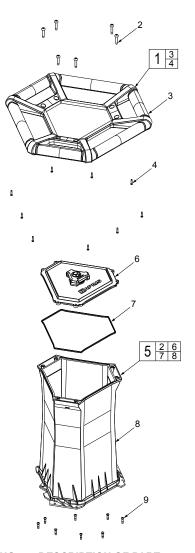
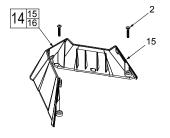


FIG.	PART NO.	DESCRIPTION OF PART	NO. REQ.
1	14-34-0005	Top Handle Assembly	(1)
2	06-82-2250	M5 T25 Torx Screw	(6)
3		Top Handle	(1)
4	06-82-0190	M3 x 14 Screw	(9)
5	44-06-0135	Lens Assembly	(1)
6		Top Lens	(1)
7	43-40-0045	Lens Cover Seal	(1)
8		Lens	(1)
9	06-82-0195	M4 x 12 Screw	(10)



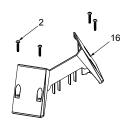


FIG.	PART NO.	DESCRIPTION OF PART	NO. REQ.
2	06-82-2250	M5 T25 Torx Screw	(6)
14	43-76-0045	Main Body Cover Kit	(1)
15		Back Housing	(1)
16		Front Housing	(1)



Coin Cell Cover Kit Design A is screw dependent, while Coin Cell Cover Kit Design B is not. Both designs are interchangeable and it is the customer's preference which to order.

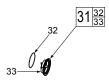


FIG.	PART NO.	DESCRIPTION OF PART	NO. REQ.
31	31-15-0475	Coin Cell Cover Kit (Design A)	(1)
	31-15-0009	Coin Cell Cover Kit (Design B)	(1)
32		O-Ring	(1)
33		Coin Cell Cover	(1)

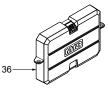


FIG.	PART NO.	DESCRIPTION OF PART	NO. REQ.
36	31-21-0125	Battery Door Assembly	(1)

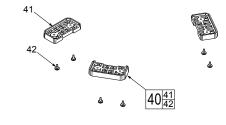


FIG.	PART NO.	DESCRIPTION OF PART	NO. REQ.
40	14-74-0015	Rubber Boot Kit	(1)
41		Rubber Boot	(3)
42		M4 x 12 Screw w/ Washer	(6)