Montlake View Collection

STRASSER woodenworks

Specification Sheets for Montlake View Vanities.

SPECIFICATION VARIANCES

Dimensions on finished vanities may vary slightly from those shown on these specification sheets due to variability in construction materials.

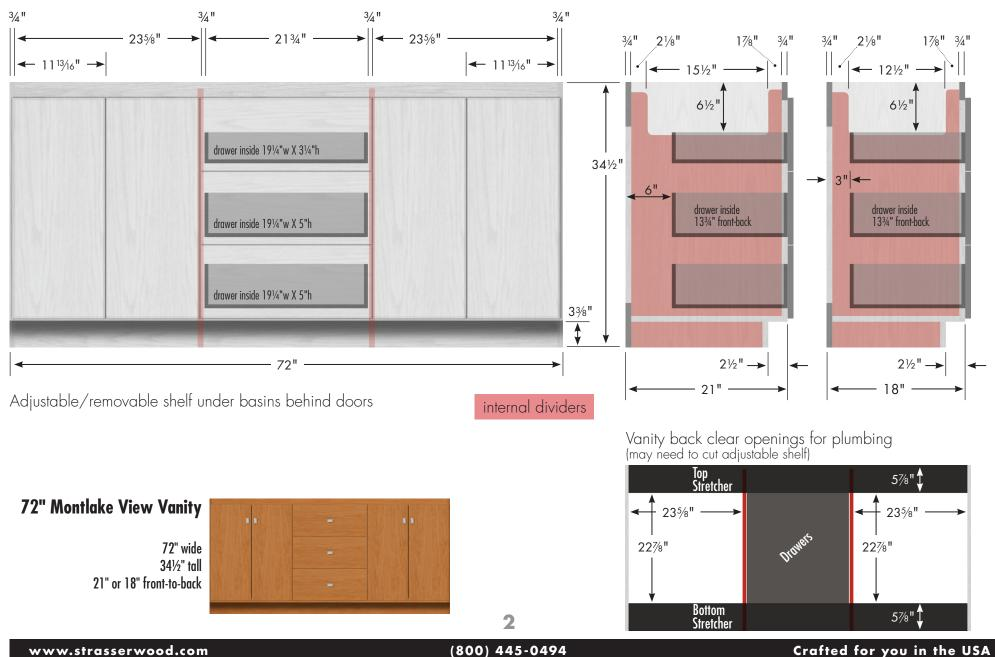
Our products are engineered to maintain close dimensional tolerances but variability in manufacturing materials can change dimensions slightly (normally within $\frac{1}{18"}$ but occasionally up to $\frac{1}{316"}$).

In most applications these slight variations will have no impact upon installation, appearance or function. However, when planning and finishing a space for a built in vanity, **do not frame or finish the space before measuring the actual cabinet!**

We can not be responsible for any expenses incurred as a result of the end user or contractor not following this guideline.

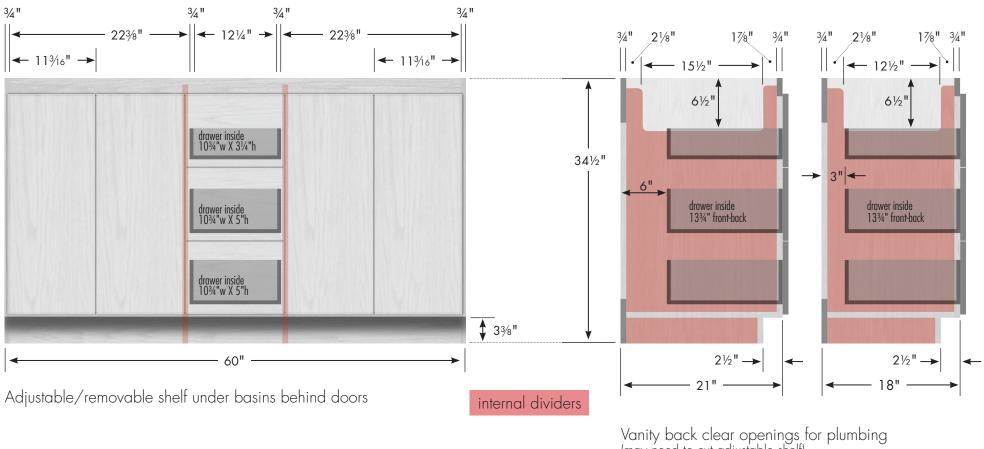
STRASSER woodenworks

Montlake View Vanity 72"w, 34½"h, double basin



woodenworks

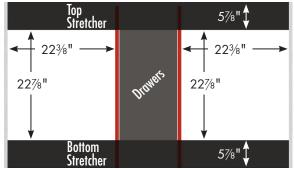
Montlake View Vanity 60"w, 341/2"h, double basin



60" Montlake View Vanity **Double Basin** 60" wide 341/2" tall 21" or 18" front-to-back



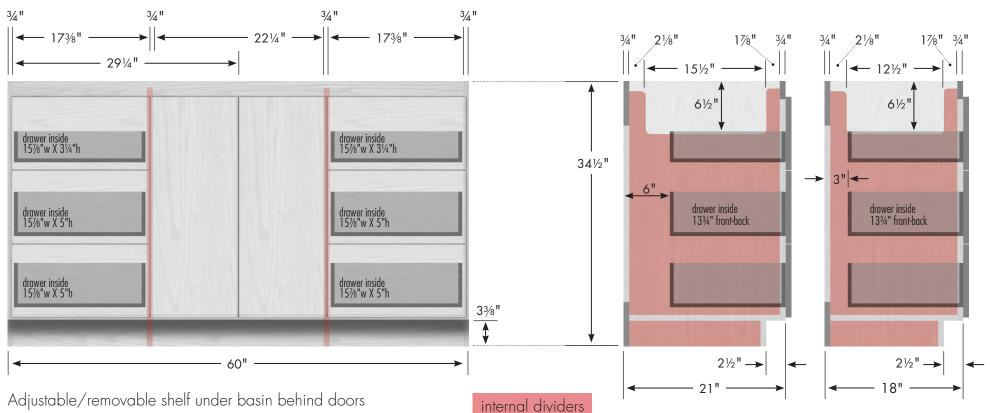
Vanity back clear openings for plumbing (may need to cut adjustable shelf)



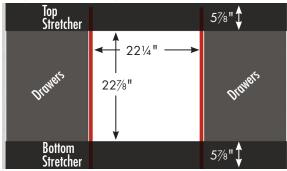
(800) 445-0494

STRASSER woodenworks

Montlake View Vanity <u>60"w, 34½"h, ce</u>nter basin



Vanity back clear openings for plumbing (may need to cut adjustable shelf)

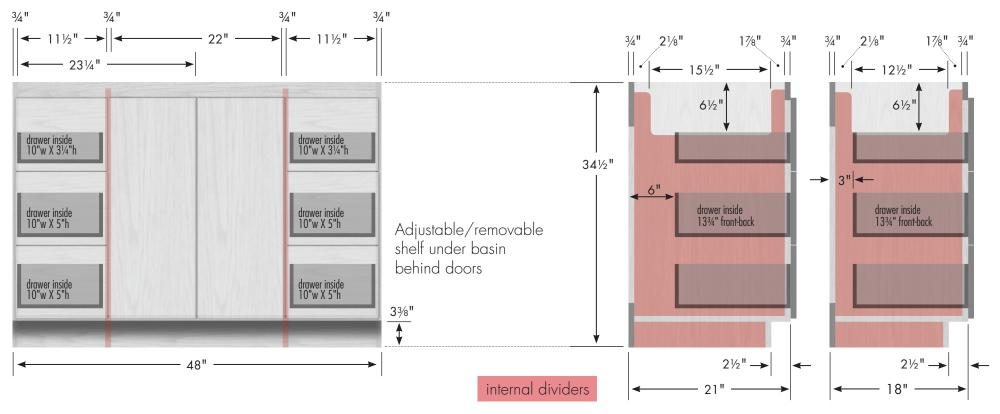


60" Montlake View Vanity Center Basin 60" wide 34½" tall 21" or 18" front-to-back

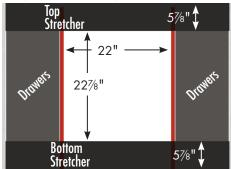


STRASSER woodenworks

Montlake View Vanity 48"w, 34½"h



Vanity back clear openings for plumbing (may need to cut adjustable shelf)



48" Montlake View Vanity

48" wide 34½" tall 21" or 18" front-to-back



www.strasserwood.com

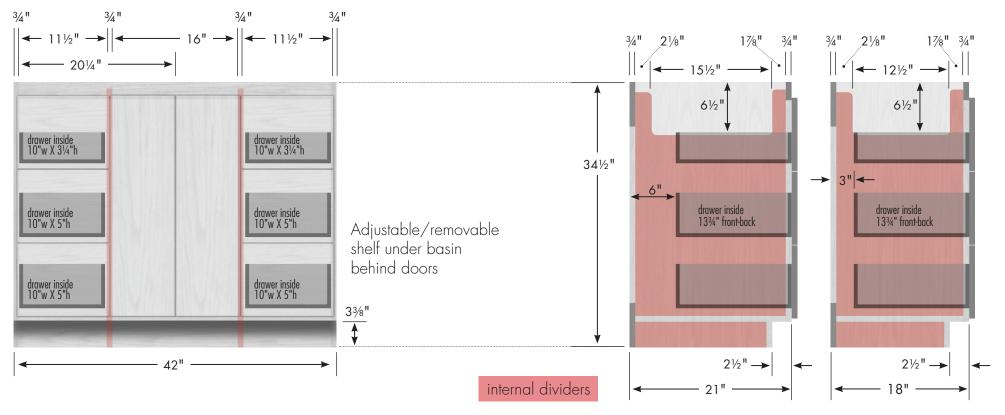
(800) 445-0494

5

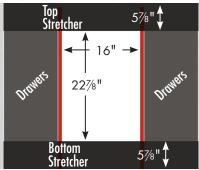
Crafted for you in the USA

STRASSER woodenworks

Montlake View Vanity 42"w, 34½"h



Vanity back clear openings for plumbing (may need to cut adjustable shelf)



42" Montlake View Vanity

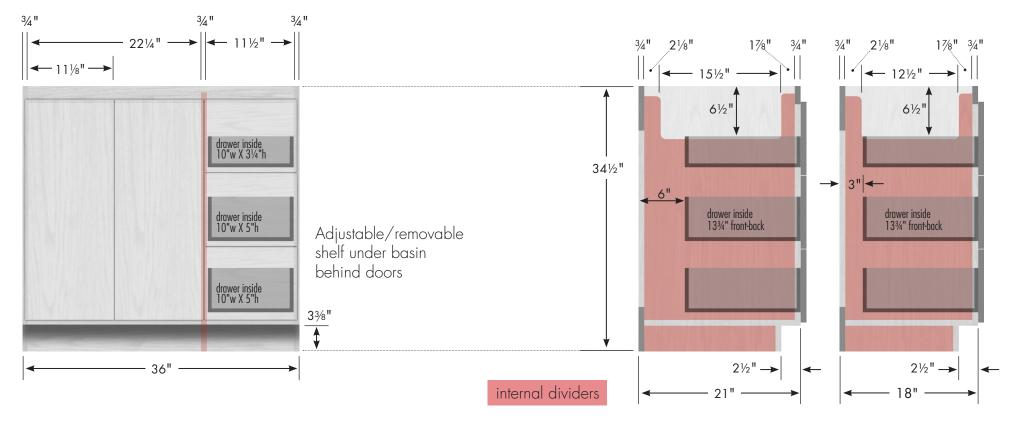
42" wide 34½" tall 21" or 18" front-to-back



6

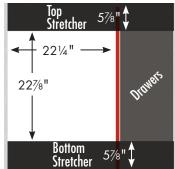
www.strasserwood.com

Montlake View Vanity 36"w, 34½"h, drawers right



7

Vanity back clear openings for plumbing (may need to cut adjustable shelf)



36" Montlake View Vanity Drawers Right 36" wide 34½" tall 21" or 18" front-to-back

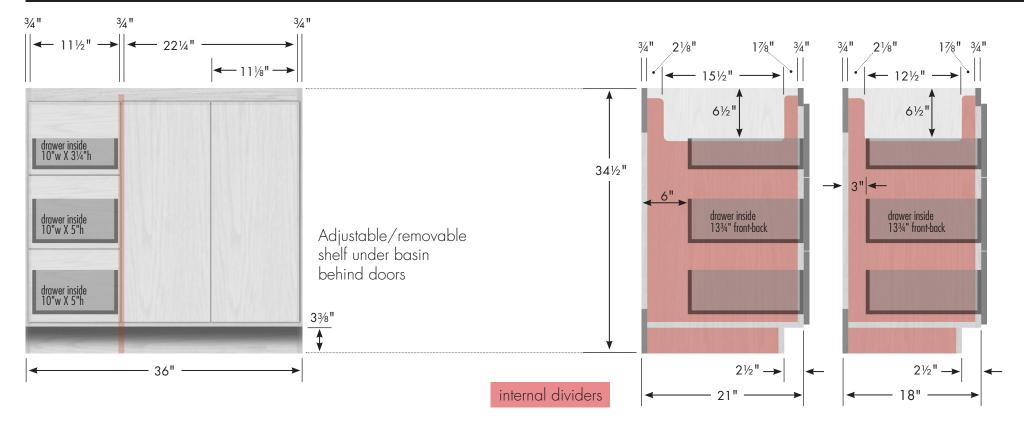
woodenworks



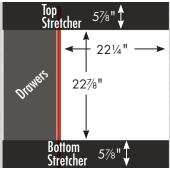
(800) 445-0494

www.strass<u>erwood.com</u>

Montlake View Vanity 36"w, 34½"h, drawers left



Vanity back clear openings for plumbing (may need to cut adjustable shelf)



36" Montlake View Vanity **Drawers Left** 36" wide 341/2" tall

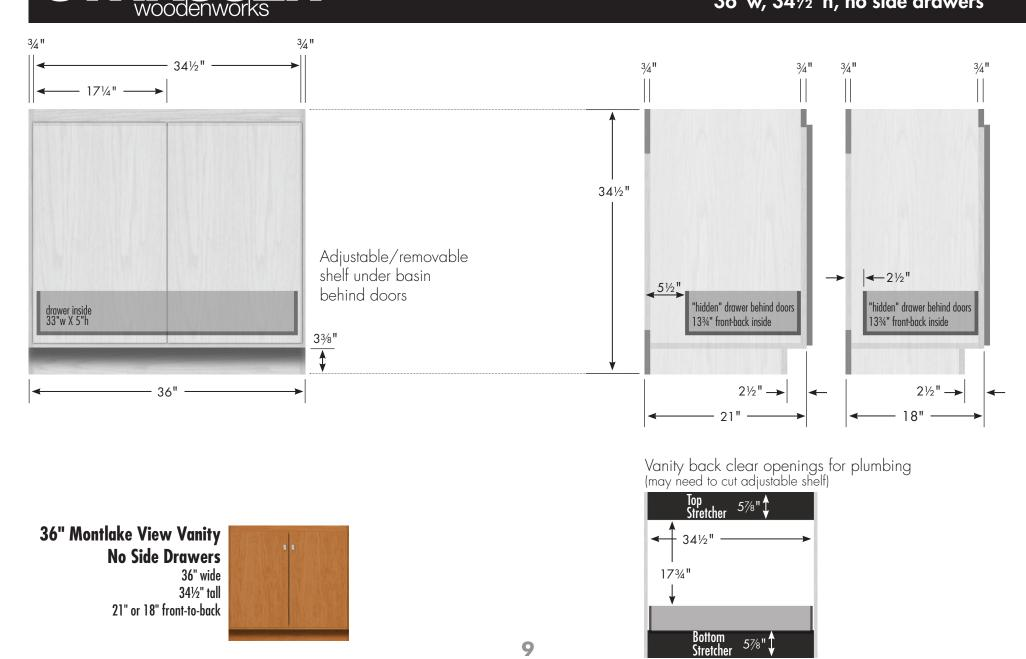
RASS

woodenworks

21" or 18" front-to-back



Montlake View Vanity 36"w, 341/2"h, no side drawers



Crafted for you in the USA

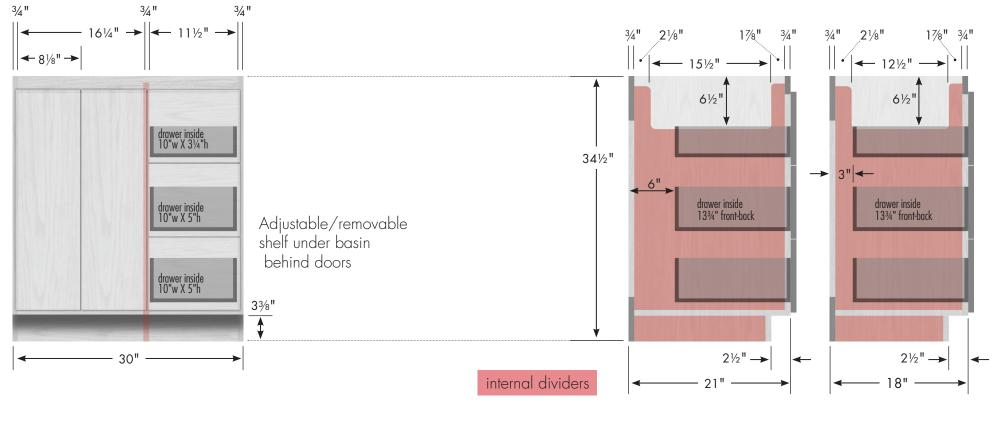
(800) 445-0494

9

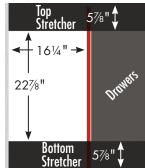
www.strasserwood.com

RASS

Montlake View Vanity 30"w, 34½"h, drawers right



Vanity back clear openings for plumbing (may need to cut adjustable shelf)



30" Montlake View Vanity Drawers Right 30" wide 34½" tall 21" or 18" front-to-back

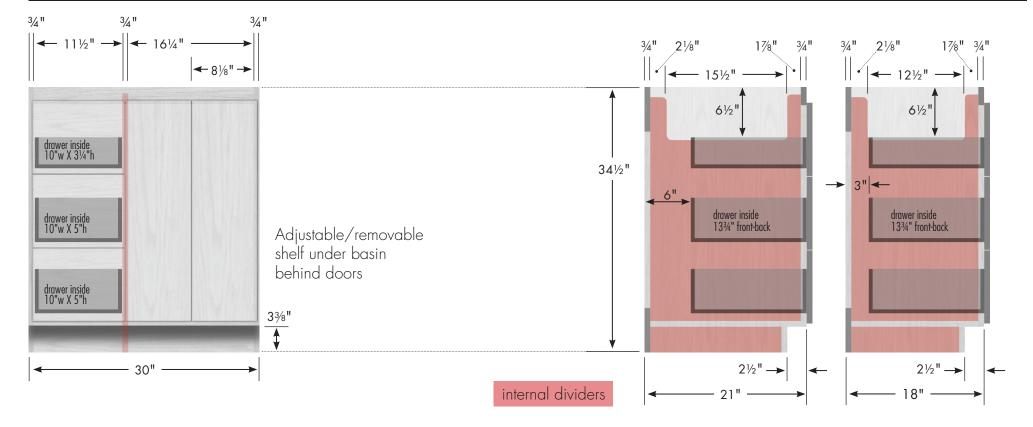
woodenworks



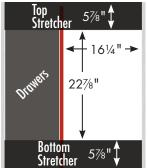
www.strasserwood.com

(800) 445-0494

Montlake View Vanity 30"w, 34½"h, drawers left



Vanity back clear openings for plumbing (may need to cut adjustable shelf)



30" Montlake View Vanity Drawers Left 30" wide


RASS

woodenworks



www.strasserwood.com

Montlake View Vanity 30"w, 341/2"h, no side drawers



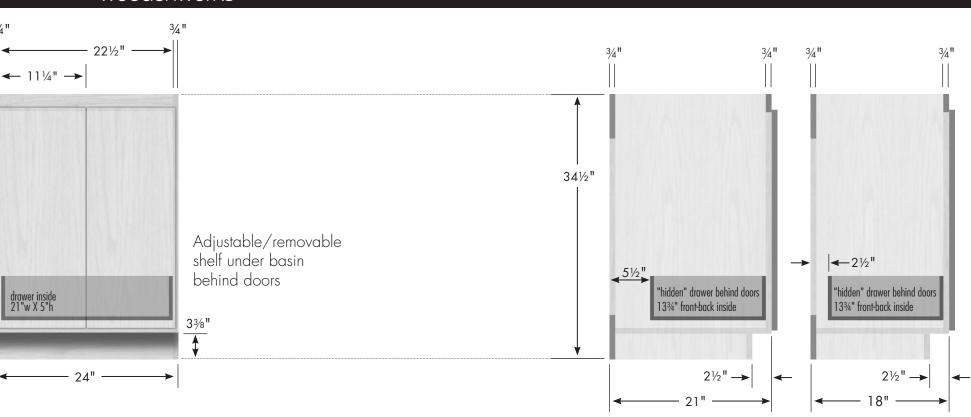
RASS

woodenworks

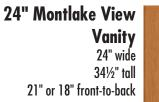
Crafted for you in the USA

Montlake View Vanity 24"w, 34½"h

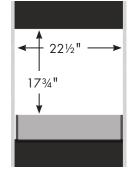
RASSER woodenworks



Vanity back clear openings for plumbing (may need to cut adjustable shelf)







3⁄4 "