

STUDIO[®] S PRESSURE BALANCE BATH/SHOWER FITTING

□ T105.502 Studio S BATH/SHOWER Trim Kit

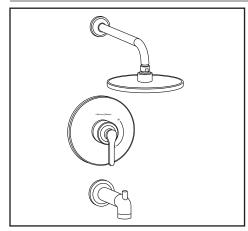
□ T105.501 Studio S SHOWER ONLY Trim Kit

Metal Lever Handle. LESS Valve Body.

Metal Lever Handle. LESS Valve Body.

MODEL NUMBER:

TRIM KIT:



T105.502 Bath/Shower Trim Shown

GENERAL DESCRIPTION:

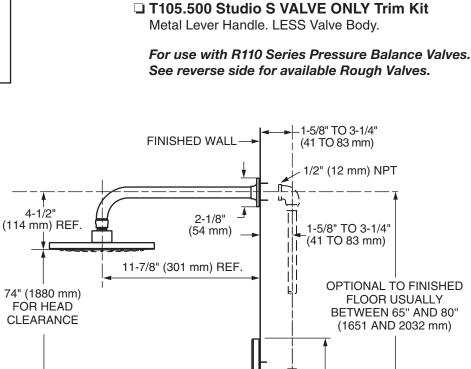
SHOWERHEAD Modern Rain Showerhead at maximum 2.5 gpm/9.5 L/min. flow rate.

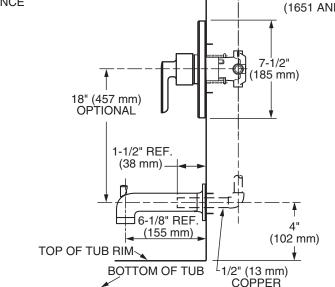
WALL TUB SPOUT

Metal slip-on diverter spout.

WALL VALVE TRIM

Available with metal lever handle. Metal wall escutcheon.







ADA COMPLIANT

SUGGESTED SPECIFICATION

Bath/shower filling shall feature modern rain showerhead with Max. 2.5 gpm/9.5 L/min. flow rate. Fitting shall be: American Standard - Trim Kit Model # T105.50_.__ and Valve Body Model #R11_.

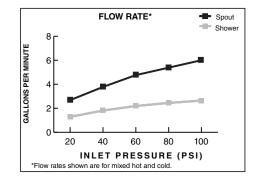
American Standard

STUDIO[®]S **IN-WALL DIVERTER VALVES**

CODES AND STANDARDS

These products meet or exceed the following codes and standards:

ANSI A 117.1 ASSE 1016 ASME A112.18.1 CSA B 125.1



		* TRIM & ROUGH MUST BE ORDERED SEPARATELY.		Finish Options	
TRIM KITS *	Product		Polished Chrome	PVD Brushed Nickel	
	Number	Description	002	295	
	T105.502	Bath/Shower Trim Kit. Metal Lever Handle. LESS Valve Body.			
	T105.501	Shower Only Trim Kit. Metal Lever Handle. LESS Valve Body.			
	T105.500	Valve Trim Only . Metal Lever Handle. LESS Valve Body.			
	Product				
	Number	Description			

	Number	Description	
	R111	Rough Valve Body less trim. Universal inlets/outlets.	
S Ш	R111SS	Rough Valve Body less trim. Universal inlets/outlets with Screwdriver Stops.	
	R110	Rough Valve Body less trim. Direct sweat inlets/outlets.	
BO	R110SS	Rough Valve Body less trim. Direct sweat inlets/outlets with Screwdriver Stops.	
LVE	R115	Rough Valve Body less trim. Female Thread inlets/outlets.	
	R115SS	Rough Valve Body less trim. Female Thread inlets/outlets with Screwdriver Stops.	
A	R117	Rough Valve Body less trim. PEX inlets/universal outlets for Crimp Ring PEX system (ASTM F1807).	
ROUGH	R117SS	7SS Rough Valve Body less trim. PEX inlets/universal outlets for Crimp Ring PEX system (ASTM F1807) with Screwdriver Stops.	
l õ	R118	Rough Valve Body less trim. PEX inlets/universal outlets for Cold Expansion PEX system (ASTM F1960).	
	R118SS	Rough Valve Body less trim. PEX inlets/universal outlets for Cold Expansion PEX system (ASTM F1960) with Screwdriver Stops.	
	R119	Rough Valve Body less trim. CPVC inlets/universal outlets.	
	R119SS	Rough Valve Body less trim. CPVC inlets/universal outlets with Screwdriver Stops.	

Meets the American Disabilities Act Guidelines and ANSI A117.1 Requirements for the physically challenged.

PART OF LIXIL