VILAMONTE

PRESSURE BALANCE TUB AND SHOWER SET

SKU: 948888



FEATURES

Material: Brass Shape: Square Handle Type: Lever Assembly Required: No Installation Type: Wall Shower Head Material: ABS Shower Head Spray: Single Function Shower Arm Included: Yes Shower Head Swivel: Yes Diverter Included: Yes Metal Handle Tub Spout Diverter Slip-fit Tub Spout Extension Kit Available: ACF4001EXT Optional Rough-In Valve Shower Head Flow Rate: 1.8 gpm (6.8L/min) max @ 80 psi

SIGNATURE HARDWARE Lifetime Warranty

See website for detailed warranty information.

CONTENTS

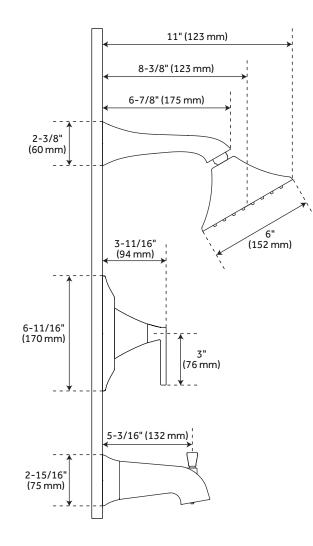
SHOWER SET	 PAGE 2
VALVE	 PAGE 3

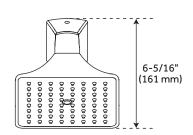
REVISED 01/15/2020

VILAMONTE

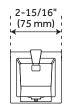
PRESSURE BALANCE TUB AND SHOWER SET

SKU: 948888









FEATURES

Shower Head Length: 6" Shower Head Width: 6" Shower Arm Extension: 6-7/8" Shower Head IPS: 1/2" Tub Filler Spout Reach: 5-3/16" Valve Trim Width: 6-11/16" Valve Trim Height: 6-11/16" NPT Connection: 1/2"

CODES/STANDARDS

cUPC ASME A112.18.1/CSA B125.1 ICC/ANSI A117.1 (when installed according to ADA standards) WaterSense Massachusetts Accepted

SIGNATURE HARDWARE LIFETIME WARRANTY

See website for warranty information



PAGE 2 Code: SHVL8030GBN/SHVL8030GCP SHVL8030GORB/SHVL8030GPN

All dimensions and specifications are nominal and may vary. Use actual products for accuracy in critical situations.



customer service 1.800.221.3379 signature**hardware**.com



VILAMONTE

OPTIONAL PRESSURE BALANCE TUB AND SHOWER ROUGH IN VALVE SKU: 948888

1-3/4" (44 mm) 1/2"-14NPT SHOWER ÍUP ÍUP \bigcirc ው 3-3/8" 1-3/4" 5-1/2" H 0 (140 mm) (86 mm) (44 mm) TUB (In set us FIX or CFIC intense to value and 3-7/8" (98 mm) 1-7/8" شت (48 mm)

FEATURES

Pressure Balance Valve With Integral Stops One-Piece Cartridge Design For Ease Of Maintenance Back-To-Back Capability Ceramic Disc Valve Cartridge Cast Bronze Valve Body Adjustable Temperature Limit Stop Quick Remove Plaster Guard Easy Mounting Brackets

CODES/STANDARDS

cUPC ASME A112.18.1/CSA B125.1 Massachusetts Accepted

4-7/8" (124 mm)

SIGNATURE HARDWARE LIFETIME WARRANTY See website for warranty information





All dimensions and specifications are nominal and may vary. Use actual products for accuracy in critical situations.

PAGE 3 Code: SH4001

