FRIGIDAIRE

PROFESSIONAL_®

FPHT1897TF





AVAILABLE COLORS



MORE EASY-TO-USE FEATURES

Bright LED Lighting

Depth (Including Door)

TOP MOUNT

18.0 CU. FT.

REFRIGERATOR

PRODUCT DIMENSIONS

Height (Including Hinges & Rollers)

Find food faster in your refrigerator with bright LED lighting.

Smudge-Proof™ Stainless Steel

Resists fingerprints and cleans easily.

ENERGY STAR®-Certified

Maximize your energy and dollar savings with ENERGY STAR*-Certified Appliances.

CERTIFICATIONS

ENERGY STAR®



66-5/8"

29-5/8"

29-7/8"

SIGNATURE FEATURES



Humidity-Controlled Crisper Drawers

Our humidity-controlled crisper drawers are designed to keep your fruits and vegetables fresh so you don't have to worry about stocking up.



1/2-Width Deli Drawer

Offers you another storage option that is conveniently located so you have easy access to foods such as deli meats and cheeses.



SpillSafe® Shelves

Designed to keep spills contained, making cleanup a breeze.



Ice-Ready

Our refrigerator is ice-ready so you have the flexibility to easily add an ice maker later If you decide you want one.



FEATURES

FLATORES	
Door Design	Square
Door Handle Design	Stainless Steel
Cabinet Finish (Textured)	Grey
Door Stops	Yes
Door Hinge Covers	Grey
Door Reverse Option	
Rollers - Front/Rear	Adjustable/Yes
Sound Package	
Toe Grille	Grey
REFRIGERATOR FEATURES	
Interior Lighting	LED
Refrigerator Shelves	2 Sliding SpillSafe®
Deli Drawer	1 Half-Width
Wine/Can Rack	
Store-More™ Crisper Drawers	2 Clear
Humidity Controls	2
Dairy Compartment	Clear Dairy Door
Door Bins	
Door Racks	3 Fixed Full-Width White
Non-Slip Bin Liner	
Tall Bottle Retainers	
Gallon Door Storage	1
Reversible Door	No
FREEZER FEATURES	
Door Bins	
Door Racks	2 Full-Width White
Freezer Shelves	1 Full-Width
Factory Ice Maker w/ Large Ice Bin	Optional (PN# IM116)
Lighting	
CERTIFICATIONS	
ENERGY STAR®	Yes
SPECIFICATIONS	
Total Capacity (Cu. Ft.)	18.0
Refrigerator Capacity (Cu. Ft.)	14.1
Freezer Capacity (Cu. Ft.)	3.9
Power Supply Connection Location	Right Bottom Rear
Water Inlet Connection Location	Bottom Left
Voltage Rating	120V/60Hz
Connected Load (kW Rating) @ 120 Volts ¹	0.72
Amps @ 120 Volts	6.0
Minimum Circuit Required (Amps)	15

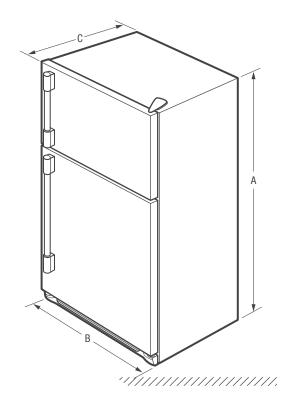
For use on adequately wired 120V, dedicated circuit having 2-wire service with a separate ground wire. Appliance must be grounded for safe operation.

220 Lbs.

Shipping Weight (Approx.)

PRODUCT DIMENSIONS

A-Height (Including Hinges & Rollers)	66-5/8"
B-Width	29-5/8"
C-Depth (Including Door)	29-7/8"
Depth with Door Open 90°	58-1/2"



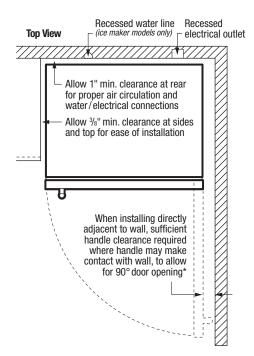


Note: For planning purposes only. Always consult local and national electric, gas and plumbing codes.

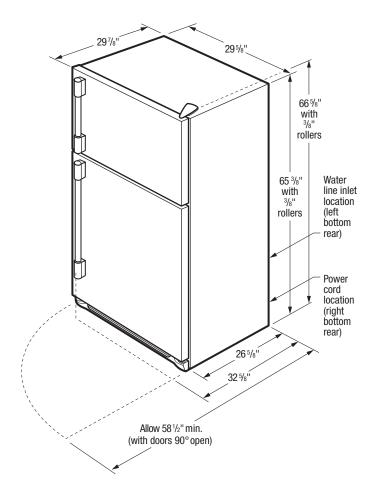
Refer to Product Installation Guide for detailed installation instructions on the web at frigidaire.com / frigidaire.ca

Specifications subject to change. Accessories information available on the web at frigidaire.com / frigidaire.ca





* When installing refrigerator adjacent to wall, cabinet or other appliance that extends beyond front edge of unit, 20" minimum clearance recommended to allow for optimum 140° door swing, providing complete crisper access and removal. (Absolute 3" minimum clearance will ONLY allow for 90° door swing which will provide limited crisper access with restricted removal.)



INSTALLATION SPECIFICATIONS

- Product Shipping Weight (approx.) 220 Lbs.
- · An electrical supply with grounded three-prong receptacle is required. The power supply circuit must be installed in accordance with current edition of National Electrical Code (NFPA 70) and local codes & ordinances
- · Voltage Rating 120V/60 Hz
- Connected Load (kW Rating) @ 120 Volts = 0.72kW
- Amps @ 120 Volts = 6.0 Amps
- · Always consult local and national electric & plumbing codes
- Floor should be level surface of hard material, capable of supporting fully loaded refrigerator.
- Minimum 3/8" clearance required for sides and top of refrigerator with 1" clearance at rear to allow for ease of installation, proper air circulation, and plumbing/electrical connections.
- When installing refrigerator adjacent to wall, cabinet or other appliance that extends beyond front edge of unit, 20" minimum clearance recommended to allow for optimum 140° door swing, providing complete crisper access and removal. (Absolute 3" minimum clearance will ONLY allow for 90° door swing which will provide limited crisper access with restricted removal.)

- To ensure optimum performance, do not install in areas where temperature drops below 55°F or rises above 110°F and avoid installing in direct sunlight or close proximity to range, dishwasher or other heat source.
- · For proper ventilation, front grille MUST remain unobstructed.
- · Recess electrical outlet when possible.
- Water recess on rear wall recommended to prevent water line damage.
- Water Pressure Cold water line must provide between 30 and 100 pounds per square inch (psi).
- Copper tubing with 1/4" O.D. recommended for water supply line with length equal to distance from rear of unit to household water supply line plus 7 additional feet. Optional Water Supply Installation Kits available.
- · Adjustable front rollers to assist with door alignment.

OPTIONAL ACCESSORIES

• Ice Maker Kit - (PN# IM116)



Note: For planning purposes only. Always consult local and national electric, gas and plumbing codes. Refer to Product Installation Guide for detailed installation instructions on the web at frigidaire.com / frigidaire.ca. Specifications subject to change. Accessories information available on the web at frigidaire.com / frigidaire.ca