Product Catalog and Dimensional Data

Spring 2018









About Centrotherm



Worldwide

Established in 2009 for the purpose of introducing Polypropylene Vent Systems to the North American market, **Centrotherm Eco Systems** is a member of the Ubbink Centrotherm Group.

Ubbink was founded in the Netherlands in 1896. In 1976. Centrotherm Systemtechnik was established in Brilon. Germany, and in 1998. CENTROTEC Sustainable AG was formed as its parent holding company. Ubbink was acquired by Centrotec Sustainable AG in 2000 and combined with Centrotherm to form the Ubbink-Centrotherm Group. The UCG is the building products division of CENTROTEC, one of Europe's leading manufacturers of a variety of sustainable building solutions. http://centrotec.de Today, the UCG has subsidiaries in UK, FR, IT, CN, NE, DE, BE

Now. Centrotherm Eco Systems produces its InnoFlue® Vent Systems. BlitzFlex® air-intake systems. and accessories based on a wealth of technical know-how and experience acculumated over time. Field

proven for over 20 years, **InnoFlue** has been installed and is performing successfully in millions of homes in the North American and European markets today.

Centrotherm Eco Systems supplies its InnoFlue® Vent Systems. BlitzFlex® air-intake systems. and accessories to heating professionals through heating and plumbing wholesalers, as well as commercial spec. representatives, and OEMs.

Centrotherm Eco Systems also designs, produces, and delivers internal equipment components to many OEMs of high efficiency boilers, tankless water heaters, and furnaces.

The following catalog pages describe our standard products available today.

We are looking forward to your feedback and input to help keep our products on the cutting edge of technology, simplicity, and ease of installation.





InnoFlue® is the first polymeric vent system tested and listed to ULC-S636 and UL-1738 in North America



Centrotherm Eco Systems Albany. New York

Centrotherm Systemtechnik GmbH Brilon, Germany

Since 2009, a customer focused approach has positioned **Centrotherm** as the most trusted name in vent manufacturing.

This relentless attention to customer needs has driven **Centrotherm** to be the innovation and safety leader in air intake and flue gas vent systems.

InnoFlue® polypropylene vent systems and the recent addition of the BlitzFlex® air-intake system create a complete solution for residential and commecial applications.

Centrotherm is committed to venting safely through the expansion of education, adoption, and regulation.

Centrotherm has set a tradition of groundbreaking industry firsts:

- · ULC-S636 and UL-1738 listed vent system
- · Earned and maintains ISO 9001:2015
- Produces polypropylene vent systems in North America
- · Dedicated air-intake system
- · 1/4" per foot pitch
- · 10' effective vent lengths
- · Commercial diameter vent products

Centrotherm is the right choice for wholesale distributors, engineers, OEMs, and installers.

For more information about Centrotherm Eco Systems, visit www.centrotherm.us.com

Centrotherm: Solutions Beyond



Table of contents

About	
Centrotherm	2
Worldwide	2
InnoFlue [®]	6
The intelligent alternative to PVC & CPVC	6
Why InnoFlue®?	7
Applications and Limitations	8
BlitzFlex® Air-Intake System	9
Typical configurations	10
BlitzFlex®	11
BlitzKits	11
Residential Single Wall	12
Typical configurations	_ 13
Appliance Adaptors	14
Appliance Adaptor for Coupler Style Flue Collars	14
Appliance Adaptor for Flue Collar with Hose Clamp	14
Appliance Adaptor Tapered SS to InnoFlue $^{\circledR}$	14
Appliance Adaptor Straight SS to InnoFlue $^{\circledR}$	14
Appliance Adaptors 101mm to PPs	15
Custom Appliance Adaptors	15
Increasers & Reducers	15
Eccentric Increaser	15
Centric Increaser	15
3"/2" Reducer	16
Reducers	16
Test Ports	16
Test Ports	16
Vent Lengths	17
Rigid Vent Length	17
Base Supports	17
Base Support	17
B-Vent Base Support Bracket	18
Elbows and Tees	18
15° Elbow	18
30° Elbow	18
45° Elbow	18
45° Elbow Long	19
87° Elbow Long	19
87° Elbow	19
Tee	19
Tee Cap	20
Condensate Management	20
Horizontal Drain Tee	20
Tee Cap with Drain	20
Universal Ball Valve Siphon	_ 21
Residential Single Wall Vent Kits	_ 21
Horizontal Vent Kit	21

Terminations	0.0
	22
Chimney Cover PPs-UV	22
Chimney Cover SS W/PPs-UV End Pipe	22
Low Profile Wall Termination	22
Universal B-Vent Cap	23
Termination Tee	23
End Pipe PPs-UV	23
Vent Lengths PPs-UV	24
45° Elbow Long PPS-UV	24
45° Elbow PPS-UV	24
87° Elbow Long PPS-UV	24
87° Elbow PPS-UV	24
PPs to PVC Termination Kit	25
Accessories	25
Bird Screen PPs-UV	25
Bird Screen SS	25
2", 3", 4" and 5" Spacers	25
Flue Clamp	26
Support Clamp	26
Wall Plate Square (Plastic)	26
Connector Ring	26
EPDM Gaskets	27
B-Vent Gasket	27
Centrocerin	27
lex	28
Typical configurations	29
Flex Vent Lengths	30
Flex Vent Lengths2* Flex	
	30
2* Flex	30
2" Flex	30 30 30
2' Flex 3' and 4' Flex Base Supports Base Support	30 30 30 31
2' Flex 3' and 4' Flex Base Supports Base Support B-Vent Base Support Bracket	30 30 31 31 31
2' Flex 3' and 4' Flex Base Supports Base Support B-Vent Base Support Bracket Couplers and Accessories	30 30 30 31 31 31 31
2' Flex 3' and 4' Flex Base Supports Base Support B-Vent Base Support Bracket Couplers and Accessories 2', 3', and 4' Spacers	30 30 31 31 31 31 31 31
2' Flex 3' and 4' Flex Base Supports Base Support B-Vent Base Support Bracket Couplers and Accessories 2', 3', and 4' Spacers SW to Flex Coupler	30 30 31 31 31 31 31 31 31
2' Flex 3' and 4' Flex Base Supports Base Support B-Vent Base Support Bracket Couplers and Accessories 2', 3', and 4' Spacers SW to Flex Coupler 2' Flex to SW Coupler	30 30 31 31 31 32 31 32 33
2' Flex 3' and 4' Flex Base Supports Base Support B-Vent Base Support Bracket Couplers and Accessories 2', 3', and 4' Spacers SW to Flex Coupler 2' Flex to SW Coupler 3' and 4' Flex to SW Coupler	30 30 31 31 32 33 33 33 33 33 33 33
2' Flex 3' and 4' Flex Base Supports Base Support B-Vent Base Support Bracket Couplers and Accessories 2'. 3', and 4' Spacers SW to Flex Coupler 2' Flex to SW Coupler 3' and 4' Flex to SW Coupler 2' Flex to Flex Coupler	30 30 31 31 31 32 33 33 33 34 36 36
2' Flex 3' and 4' Flex Base Supports Base Support B-Vent Base Support Bracket Couplers and Accessories 2', 3', and 4' Spacers SW to Flex Coupler 2' Flex to SW Coupler 3' and 4' Flex to SW Coupler 2' Flex to Flex Coupler 3' and 4' Flex to Flex Coupler	30 30 31 31 32 33 33 33 33 34 36 36 36 36 37 37 38 38 38 38 38 38 38 38 38 38 38 38 38
2' Flex 3' and 4' Flex Base Supports Base Support B-Vent Base Support Bracket Couplers and Accessories 2'. 3'. and 4' Spacers SW to Flex Coupler 2' Flex to SW Coupler 3' and 4' Flex to SW Coupler 2' Flex to Flex Coupler 3' and 4' Flex to Flex Coupler B-Vent Flex and Component Kits	30 30 31 31 32 33 33 33 33 34 36 36 36 37 38 38 38 38 38 38 38 38 38 38 38 38 38
2' Flex 3' and 4' Flex Base Supports Base Support B-Vent Base Support Bracket Couplers and Accessories 2'. 3'. and 4' Spacers SW to Flex Coupler 2' Flex to SW Coupler 3' and 4' Flex to SW Coupler 2' Flex to Flex Coupler B-Vent Flex and Component Kits 2' B-Vent Kit	30 30 31 31 31 32 32 33 33 34 36 36 36 37 37 38 38 38 38 38 38 38 38 38 38 38 38 38
2' Flex 3' and 4' Flex Base Supports Base Support B-Vent Base Support Bracket Couplers and Accessories 2', 3', and 4' Spacers SW to Flex Coupler 2' Flex to SW Coupler 3' and 4' Flex to SW Coupler 2' Flex to Flex Coupler B-Vent Flex and Component Kits 2' B-Vent Kit 3' and 4' B-Vent Kit	30 30 31 31 31 32 32 33 33 34 36 36 36 37 37 38 38 38 38 38 38 38 38 38 38 38 38 38
2' Flex 3' and 4' Flex Base Supports Base Support B-Vent Base Support Bracket Couplers and Accessories 2', 3', and 4' Spacers SW to Flex Coupler 2' Flex to SW Coupler 3' and 4' Flex to SW Coupler 2' Flex to Flex Coupler 3' and 4' Flex to Flex Coupler B-Vent Flex and Component Kits 2' B-Vent Kit 3' and 4' B-Vent Kit 2' Flex Component B-Vent Kit	30 30 31 31 32 33 33 33 33 33 33 33 33 33 33 33 33
2' Flex 3' and 4' Flex Base Supports Base Support B-Vent Base Support Bracket Couplers and Accessories 2', 3', and 4' Spacers SW to Flex Coupler 2' Flex to SW Coupler 3' and 4' Flex to SW Coupler 2' Flex to Flex Coupler 3' and 4' Flex to Flex Coupler B-Vent Flex and Component Kits 2' B-Vent Kit 3' and 4' B-Vent Kit 2' Flex Component B-Vent Kit 3' and 4' Flex Component B-Vent Kit	30 30 31 31 31 32 32 33 33 33 33 33 33 33 33 33 33 33
2' Flex 3' and 4' Flex Base Supports Base Support B-Vent Base Support Bracket Couplers and Accessories 2', 3', and 4' Spacers SW to Flex Coupler 2' Flex to SW Coupler 3' and 4' Flex to SW Coupler 2' Flex to Flex Coupler 3' and 4' Flex to Flex Coupler B-Vent Flex and Component Kits 2' B-Vent Kit 2' Flex Component B-Vent Kit 3' and 4' Flex Component B-Vent Kit Chimney Flex and Component Kits	30 30 31 31 31 32 32 33 33 33 33 33 33 33 33 33 34 34 34 34
2' Flex 3' and 4' Flex Base Supports Base Support B-Vent Base Support Bracket Couplers and Accessories 2', 3', and 4' Spacers SW to Flex Coupler 2' Flex to SW Coupler 3' and 4' Flex to SW Coupler 2' Flex to Flex Coupler 3' and 4' Flex to Flex Coupler B-Vent Flex and Component Kits 2' B-Vent Kit 3' and 4' B-Vent Kit 2' Flex Component B-Vent Kit 3' and 4' Flex Component B-Vent Kit Chimney Flex and Component Kits 2' Chimney Kit	30 30 31 31 31 32 32 33 33 33 33 33 33 34 34 34 34
2' Flex 3' and 4' Flex Base Supports Base Support B-Vent Base Support Bracket Couplers and Accessories 2'. 3', and 4' Spacers SW to Flex Coupler 2' Flex to SW Coupler 3' and 4' Flex to SW Coupler 2' Flex to Flex Coupler 3' and 4' Flex to Flex Coupler B-Vent Flex and Component Kits 2' B-Vent Kit 3' and 4' B-Vent Kit 2' Flex Component B-Vent Kit 3' and 4' Flex Component B-Vent Kit Chimney Flex and Component Kits 2' Chimney Kit 3' and 4' Chimney Kit	30 30 31 31 32 32 33 33 33 33 33 33 34 34 34 34
2' Flex 3' and 4' Flex Base Supports Base Support B-Vent Base Support Bracket Couplers and Accessories 2', 3', and 4' Spacers SW to Flex Coupler 2' Flex to SW Coupler 3' and 4' Flex to SW Coupler 2' Flex to Flex Coupler 3' and 4' Flex to Flex Coupler B-Vent Flex and Component Kits 2' B-Vent Kit 3' and 4' B-Vent Kit 2' Flex Component B-Vent Kit 3' and 4' Flex Component B-Vent Kit Chimney Flex and Component Kits 2' Chimney Kit	30 30 31 31 31 32 32 33 33 33 33 33 33 34 34 34 34

[erminations
Chimney Cover PPs-UV
Custom Chimney Cover PPs-UV
2° Flex End Pipe
3" and 4" Flex End Pipe
Jniversal B-Vent Cap
oncentric
Typical Configurations
Concentric Adaptors
Concentric Centric Increaser
2°/4 & 3°/5° Twin Pipe/Concentric Reversible Adapto
Concentric to Twin Pipe Adaptor
Twin Pipe to Concentric Adaptor
Condensate Management
Concentric Horizontal Drain Tee
Universal Ball Valve Siphon
Concentric Test Ports
Concentric Test Port
Concentric Vent Lengths
Concentric Vent Lengths
lbows
Concentric 45° Elbow
Concentric 87° Elbow
oof Flashing
Concentric Roof Flashing
erminations
Concentric Roof Termination
Concentric Wall Termination
oncentric Kits
Concentric Kit Horizontal
Concentric Kit Vertical
ccessories
Vall Plate
upport Clamp
ommercial Single Wall
ypical configurations
Appliance Adaptors
Commercial Appliance Adaptor for Coupler Style
lue Collar
Commercial Appliance Adaptor for Flue Collar with
lose Clamp
Commercial Appliance Adaptor w/ Condensate
Drain and Vibration Isolation Boot OEM to InnoFlue
Commercial Flanged Adaptor OEM to InnoFlue $^{\circledR}$
Commercial Appliance Adaptor OEM to InnoFlue®
Commercial Appliance Adaptor SS to InnoFlue $^{ ext{@}}$
/ibration Isolation Boot with Clamps
Lustom Appliance Adaptors

ncreasers & Reducers	
Centric Increaser	
Eccentric Increaser	
Reducer	
Tapered Reducer	_
Test Ports	
Test Port	
Vent Lengths	5
Rigid Vent Length	
Elbows and Tees	- 5
15° Elbow	
Zero Radius 8° 15° Elbow	-
30° Elbow	5
Zero Radius 8° 30° Elbow	- 5
45° Elbow	- 5
Zero Radius 8° 45° Elbow	- 5
87° Elbow	5
Zero Radius 8° 87° Elbow	- 5
Tee	E
Tee Cap	Ę
Base Supports	
Base Support	
Common Venting and Condensate Management	
Branch Tees	
Custom Branch Tees	E
Cascade Component Kits	Ę
Horizontal Drain Tee	
Horizontal Drain Fitting	
Tee Cap with Drain	E
Universal Ball Valve Siphon	
Terminations	
Pitched Roof Flashing	
Flat Roof Flashing	E
Chimney Cover SS with PPs-Gray End Pipe	
End Pipe PPs-Gray	E
Termination Tee (long)	Ę
Velocity Cone	Ę
PPs to PVC Termination Kit	Ę
Accessorries	;
Bird Screen PPs-UV	Ę
Bird Screen SS	Ę
Spacers	Ę
Flue Clamp	Ę
Connector Ring	Ę
Wall Plates	Į
Connector Double Hose Clamp	Ę
Support Clamp	
EPDM Gaskets	
Centrocerin	5

InnoFlue®

The intelligent alternative to PVC & CPVC

Across North America, home owners, maintenance professionals, contractors, distributors, engineers and heating equipment manufacturers are recognizing the unmatched value InnoFlue® delivers to the HVAC industry.

Manufactured from environmentally friendly polypropylene. InnoFlue[®] has been tested and is listed to all relevant American. Canadian and European Safety Standards. It is listed and warranted for sustained flue gas temperatures up to 230°F (110°C), thus providing enhanced performance properties and significant safety margins. Centrotherm offers a comprehensive product line including test/inspection ports. condensate drains, siphons, flue collar adaptors, as well as excellent technical, sales and marketing support.

InnoFlue® Vent Systems are professional, reliable, environmentally sustainable and offer substantial labor savings due to reduced installation times.



Why InnoFlue®?

Ease of Installation

- Integrated gasket system allows for:
 - Faster, cleaner, V.O.C.-free installation
 - Immediate use of appliances upon installation
 - Post-installation adjustments
- No fit up, couplers, primers or adhesives needed
- Light weight makes for easy handling and rapid installation
- New 1/4" pitch for 2", 3" and 4" Single Wall vent systems

Health and Safety

ETL Listed: UL 1738, ULC-S636 Listed: CE EN 14471

- Performs at sustained flue temperatures up to 230°F (110°C)
- Listed at zero clearance to combustibles for all systems configurations
- Environmentally-friendly polypropylene is 100% recyclable
- Industry leading wall thickness enhances structural durability
- Chloride free

Warranty & Reliability

- Manufacturer-supported and guaranteed with an unprecedented 10-year limited warranty
- Enhanced corrosion resistance allows for use with oil, propane, and natural gas fired appliances
- Over 20 years of field service history

Listings



Centrotherm made the commmitment and investment to have its Single Wall. Flexible and Concentric Vent Systems tested to the industry relevant UL-1738. ULC-S636 and CE EN 14471 safety standards. Thus Innoflue¹⁰ is approved for use in the United States. Canada and most European Countries.

As of this printing. InnoFlue[®] is the only polypropylene vent system to be listed by an accredited third party to the rigorous safety standards. UL 1738, ULC-5636 and CE EN 14471.

For information about Centrotherm's product testing and listings, visit:

UL 1738 - Intertek ULC-5636 - Intertek CE EN 14471 - TUV



Product Approvals

Since 2010. Centrotherm's Innoflue® has been accepted and approved by over 50 North American manufacturers of boilers, water heaters and furnaces. For a complete listing of the approvals, visit

http://www.centrotherm.us.com/Tools/OEM Approval-Matrix.aspx

Our appliance approvals increase regularly

For any questions, please contact your manufacturer's representative or Centrotherm Eco Systems.

Applications and Limitations

- In order to maintain relevant listings and Centrotherm's warranty, InnoFlue® vent systems may not be combined with any polymeric or stainless steel vent components that are not part of Centrotherm's published offerings.
- InnoFlue[®] SW, InnoFlue[®] Flex, InnoFlue[®] Concentric, and BlitzFlex[®] must be installed following Centrotherm's published installation instructions.
- InnoFiue[®] SW, InnoFiue[®] Flex, and InnoFiue[®]
 Concentric are ETL listed to UL and ULC standards for use with natural gas or propane fired, Cat. II or Cat.
 IV appliances (US) or BH Gas Class II A, B and C gas or propane fired appliances (Canada).
- InnoFlue® SW. InnoFlue® Flex, and InnoFlue®
 Concentric can also be used for oil fired, condensing appliances with a maximum flue gas temperature that does not exceed 230°F (110°C).
- InnoFlue® SW, InnoFlue® Flex, and InnoFlue®
 Concentric are ETL listed to UL 1738 and ULC-S636 at zero clearance to combustibles.
- InnoFlue[®] SW, InnoFlue[®] Flex, and InnoFlue[®]
 Concentric may be installed inside a masonry or
 sheet rocked chase, through an existing structurally
 intact metal flue, between floor joists, directly through
 a wall or if properly supported, can even be left
 exposed along the interior of a structure.
- InnoFlue[®] Flex is available in 2^{*}, 3^{*} and 4^{*} diameters and offers all necessary components for combining it with InnoFlue[®] SW and InnoFlue Concentric to meet specific job requirements.
- InnoFlue[®] Flex may be used in offsets or bends not to exceed 45° from vertical.
- InnoFlue[®] Flex must be installed inside a masonry chimney or sheet rocked chase, or through an existing, structurally intact metal flue.

- Single or multiple InnoFlue[®] Flex exhausts may be installed into an existing masonry chimney or structurally intact metal flue or chase.
- When the outside temperature is less than 32°F (0°C), install InnoFlue® Flex and BlitzFlex® from the bottom of a chase from inside the building.
- When using InnoFlue® Flex, reduce maximum vent length per equipment manufacturer's instruction manual.
- InnoFlue[®] Concentric is available in 2'/4', 3'/5' and 4'/6' diameters and offers all necessary components for combining it with InnoFlue[®] SW and InnoFlue[®] Flex to meet specific job requirements.
- Do not install where ambient air temperature can exceed 300°F.



BlitzFlex®

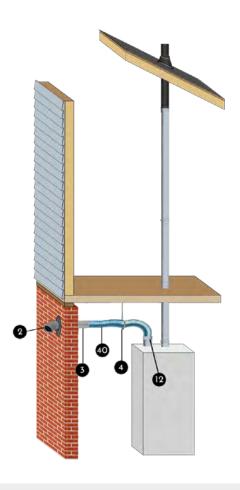


Note: For air-intake only. Do not use with flue gas.

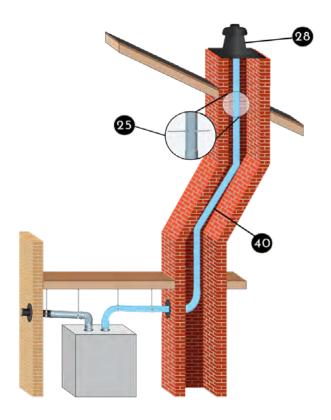
Typical configurations

- 2 ISEL: Elbow
- 3 ISVL: Vent Length
- 4 IASCM: Support Clamp
- 12 Appliance Adaptor

- 25 IASP: Spacer
- 28 ISCP: Chimney Cover PPs-UV
- 40 BlitzFlex® Air-Intake Component



 $\label{eq:bilinear_$



BlitzFlex® is designed to handle offsets for the air-intake run, and reduces necessary components thus saving time and money on every job. Pull **BlitzFlex®** from the box, cut it to length, and install a continuous in-take system in minutes.

Note: Additional supports may be required on longer runs.

Note: BlitzFlex® can be terminated using the same configurations as InnoFlue® Flex. Please refer to the layouts on page 29 for additional vertical termination options.

FOR AIR INTAKE USE ONLY. DO NOT USE WITH FLUE GAS.

Contact Centrotherm with any questions.

BlitzFlex® Air-Intake System





Horizontal Blitzkits

Are manufactured from polypropylene for use with <code>BlitzFlex®</code>. Contains <code>InnoFlue®</code> appliance adaptor (QTY 1). support clamps (QTY 2), 45° elbow (QTY 1), and 2' vent length (QTY 1). Additional supports may be required on longer runs.

Note: 2" BlitzKits come with Rigid to Flex Couplers (QTY 2)

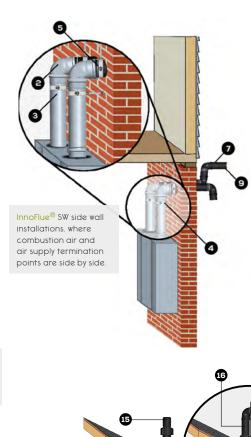
Nominal Diameter	Part	Height	Length	Width
2" (60)	BFCK02	17.5"	7.25"	7.25"
3" (80)	BFCK03	30.8"	7.25″	7.25"
4" (110)	BFCK04	30.8"	7.25"	7.25"

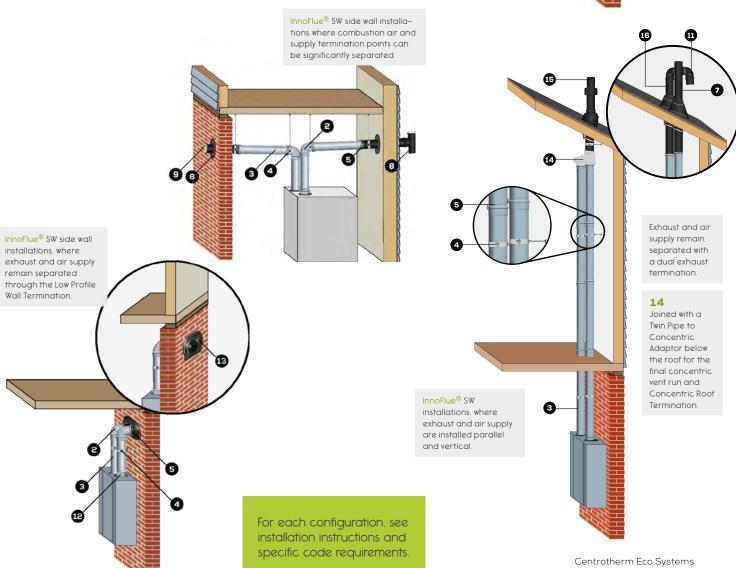


Residential SW

Typical configurations

- 2 ISEL87: 87° Elbow
- 3 ISVL: Vent Length
- 4 IASCM: Support Clamp
- 5 IANS: Connector Ring
- 6 IAWP: Wall Plate
- 7 ISEP: End Pipe PPs-UV
- 8 ISTT: Termination Tee PPs-UV
- 9 IASPP: Bird Screen PPs-UV
- 11 ISELLUV: 87° Elbow Long PPs-UV
- 12 ISAGL or ISAAL: Appliance Adaptor
- 13 ISLPT: Low Profile Wall Termination
- 14 ICTC: Twin Pipe to Concentric Adaptor
- 15 ICRT: Concentric Roof Termination
- 16 ISVLUV: Vent Length PPs-UV Black





Appliance Adaptors

Check adaptor matrix at www.centrotherm.us.com/Tools/OEM-Approval-Matrix.aspx



Appliance Adaptor for Coupler Style Flue Collars

Adapts a female PVC / CPVC coupler or appliance flue exhaust to InnoFlue® SW diameters.

Nominal Diameter	Part	Overall Length	Effective Length	Max O.D.
PVC to PP		A	В	С
2"/2" (60/60)	ISAGL0202	3.3 (83)	1.0 (26)	3.0 (76)
3"/3" (89/80)	ISAGL0303	3.0 (75)	0.8 (21)	3.8 (97)
4"/4" (114/110)	ISAGL0404	3.4 (87)	0.8 (21)	5.1 (129)
5"/5" (140/125)	ISAGL0505	5.7 (144)	0.8 (21)	5.8 (146)



Appliance Adaptor for Flue Collar with Hose Clamp

Adapts a female PVC / CPVC sized appliance collar (with integrated gasket) to ${\rm InnoFlue}^{\otimes}$ SW diameters.

Nominal Diameter PVC to PP	Part	Overall Length A	Effective Length B	Max O.D. C
2"/2" (60/60)	ISAAL0202	3.3 (83)	1.0 (26)	3.0 (76)
3"/3" (89/80)	ISAAL0303	3.0 (75)	0.8 (21)	3.8 (97)
4"/4" (114/110)	ISAAL0404	3.4 (87)	0.8 (21)	5.1 (129)
5"/5" (140/125)	ISAAL0505	5.7 (144)	0.8 (21)	5.8 (146)



Appliance Adaptor Tapered SS to InnoFlue

Adapts a tapered female stainless steel appliance flue exhaust with tabs to InnoFlue.®

Nominal Diameter	Part	Overall Length A	Effective Length B	Max O.D. C
3"(80)	ISAAS0303	4.5 (115)	0.8 (21)	3.8 (97)
4" (110)	ISAAS0404	4.8 (122)	0.8 (21)	5.1 (129)



Appliance Adaptor Straight SS to InnoFlue®

Adapts a stainless steel appliance flue exhaust with gasket and clamp to InnoFlue.®

Nominal Diameter	Part	Overall Length A	Effective Length B	Max O.D. c
3"/3" (76/80)	ISSA0303	6.0 (153)	3.1 (78)	3.8 (97)
4"/4" (102/110)	ISSA0404	6.0 (153)	3.6 (91)	5.1 (129)
5"/5" (127/125)	ISSA0505	6.5 (166)	3.9 (99)	5.8 (146)



Appliance Adaptors 101mm to PPs

Adapts 101mm diameter flue exhaust to InnoFlue. $^{\textcircled{\tiny 0}}$ Adaptors include replacement o-ring for flue collar.

Nominal Diameter PVC to PP	Part	Overall Length A	Effective Length B	Max O.D. C
4"(100/101)/3"(80)	ISAO10103	6.5 (165)	3.3 (84)	3.8 (97)
4"(100/101)/4"(110)	ISAO10104	6.4 (163)	4.0 (102)	5.1 (129)

Available

Custom Appliance Adaptors

Available to fit most residential and commercial heating appliances. Call for pricing.

Increasers & Reducers



Eccentric Increaser

 $\label{thm:continuous} Transitions \ vent \ system \ to \ a \ larger \ diameter. \ Install \ in \ horizontal \ or \ vertical \ orientation. \ Other \ size \ combinations \ available \ upon \ request.$

Nominal Diameter	Part	Overall Length A	Effective Length B	Max O.D. c
2"/3" (60/80)	ISEI0203	5.3 (135)	3.1 (79)	3.8 (97)
3"/4" (80/110)	ISEI0304	6.1 (156)	3.6 (91)	5.1 (129)
4"/5" (110/125)	ISEI0405	6.7 (170)	4.2 (106)	5.8 (146)



Centric Increaser

Transitions vent system to a larger diameter. Install in vertical orientation only. Additional configurations available upon request.

Nominal Diameter	Part	Overall Length A	Effective Length B	Max O.D. C
2"/3" (60/80)	ISIA0203	5.9 (150)	3.5 (89)	3.8 (97)
3"/4" (80/110)	ISIA0304	5.7 (145)	3.2 (81)	5.1 (129)
4"/4" (100/110)	ISIA10004	6.4 (163)	4.2 (105)	5.1 (129)
4"/5" (110/125)	ISIA0405	6.8 (173)	4.3 (110)	5.8 (146)

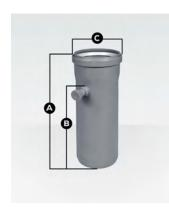


3'/2' Reducer Transitions vent system to a smaller diameter. Nominal Diameter Part Overall Length Effective Length C 3"/2" (80/60) ISRD0302 60 (153) 3.5 (89) 3.2 (80)



Reducers				
Transitions vent system to a smaller diameter.				
Nominal Diameter	Part	Overall Length A	Effective Length B	Max O.D. C
4"/3" (110/80)	ISRD0403	6.0 (153)	3.5 (89)	4.3 (110)
5"/4" (125/110)	ISRD0504	6.5 (166)	4.0 (102)	4.9 (125)
6"/4" (160/110)	ISRD0604	6.5 (166)	4.0 (102)	6.3 (160)
6"/5" (160/125)	ISRD0605	6.5 (166)	4.0 (102)	6.3 (160)
5"/5" (130/125)	ISRD13005	5.0 (127)	4.7 (120)	5.1 (130)
6"/4" (150/110)	ISRD15004	8.8 (223)	6.5 (165)	5.9 (150)
6"/5" (150/125)	ISRD15005	9.1 (230)	6.7 (170)	5.9 (150)

Test Ports



Test Ports

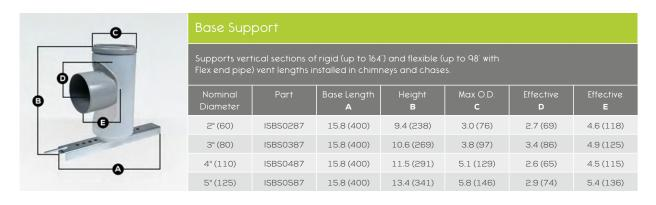
Installed immediately above the appliance, the test port allows plumbing and heating professionals to sample flue gases and ensure the appliance is operating at optimum efficiency.

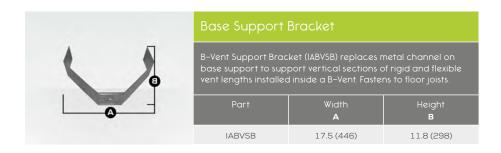
Nominal Diameter	Part	Overall Length A	Effective Length B	Max O.D. C
2" (60)	ISTP02	7.0 (170)	4.3 (110)	3.0 (76)
3" (80)	ISTP03	7.0 (170)	4.5 (115)	3.8 (97)
4" (110)	ISTP04	12.4 (314)	9.8 (250)	5.1 (129)
5" (125)	ISTP05	12.6 (320)	9.8 (250)	5.8 (146)

Vent Lengths

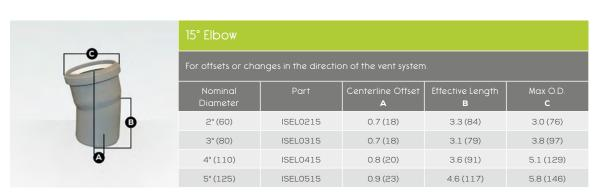


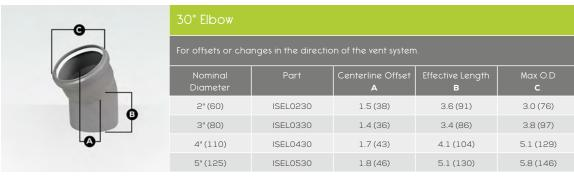
Base Supports



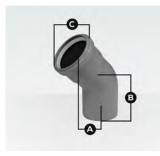


Elbows and Tees









45° Elbow Lona

Longer 45° Elbow allows for greater offsets or changes in the direction of the vent system.

Nominal Diameter	Part	Centerline Offset A	Effective Length B	Max O.D. c
2" (60)	ISELL0245	2.2 (56)	3.8 (96)	3.0 (76)
4" (110)	ISELL0445	1.5 (39)	5.2 (133)	5.1 (129)



87° Elbow Lona

For offsets or changes in the direction of the vent system

Nominal Diameter	Part	Centerline Offset A	Effective Length B	Max O.D. C
2" (60)	ISELL0287	2.5 (63)	4.8 (121)	3.0 (76)
4" (110)	ISELL0487	4.4 (111)	6.5 (165)	5.1 (129)



87° Flhov

For offsets or changes in the direction of the vent system

Nominal Diameter	Part	Centerline Offset A	Effective Length B	Max O.D. C
3" (80)	ISEL0387	5.3 (133)	5.0 (127)	3.7 (97)
5" (125)	ISEL0587	2.7 (68)	5.5 (139)	5.8 (146)



Tee

Use to change the direction of the vent system. combine multiple appliances, and capture condensates at base of long vertical runs.

Nominal Diameter	Part	Effective Length A	Effective Length B	Effective Length C
2" (60)	IST02	6.3 (160)	8.7 (221)	2.6 (66)
3" (80)	IST03	6.3 (160)	8.7 (221)	2.7 (69)
4" (110)	IST04	5.6 (142)	8.4 (214)	3.0 (76)
5" (125)	IST05	5.9 (149)	10.1 (256)	3.7 (94)



Condensate Management



Horizontal Drain Tee

Use with any InnoFlue $^{\oplus}$ siphon to drain condensate from the vent system. Install in horizontal section closest to appliance. 1.26 $^{\circ}$ (32mm) O.D. drain.

Nominal Diameter	Part	Overall Length A	Effective Length B	Max O.D. C
2" (60)	ISHDT02	9.8 (250)	7.3 (186)	3.0 (76)
3" (80)	ISHDT03	9.8 (250)	7.3 (186)	3.7 (94)
4" (110)	ISHDT04	12.4 (315)	9.8 (250)	4.1 (129)
5" (125)	ISHDT05	12.4 (315)	9.8 (250)	5.8 (146)



Tee Cap with Drain

Use with any InnoFlue $^{\otimes}$ siphon to drain condensate from the vent system.

Nominal Diameter	Part	Overall Length A	Max O.D. B	Drain O.D. C
2" (60)	ISTCD02	6.1 (155)	3.0 (75)	1.3 (32)
3" (80)	ISTCD03	5.3 (135)	3.7 (95)	1.3 (32)
4" (110)	ISTCD04	5.9 (150)	5.0 (126)	1.3 (32)
5" (125)	ISTCD05	6.4 (163)	5.8 (146)	1.3 (32)



Horizontal Vent Kits



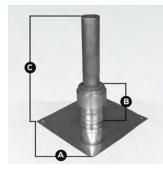
Terminations



Chimney Cover PPs-UV

This termination incorporates a combustion air intake and flue gas termination in a single assembly. Cover seals top of the chimney or chase. Use with End Pipe or Flex End Pipe. End Pipes sold separately.

Nominal Diameter	Part	Length A	Height B
2" (60)	ISCP02	15.8 (400)	9.6 (245)
3" (80)	ISCP03	15.8 (400)	9.6 (245)
4" (110)	ISCP04	15.8 (400)	9.6 (245)



Chimney Cover SS W/PPs-UV Fnd Pine

Stainless steel termination with polypropylene end pipe incorporates a combustion air intake and flue gas termination in a single assembly.

Nominal Diameter	Part	Length A	Height B	Height C
3" (80)	ISCM03	16.5 (419.1)	7.9 (200)	13.75 (349.3)
4" (110)	ISCM04	16.5 (419.1)	7.9 (200)	13.75 (349.3)
5" (125)	ISCM05	16.5 (419.1)	7.9 (200)	13.75 (349.3)



Low Profile Wall Termination (2° and 3°

Low Profile Wall Termination incorporates air intake and exhaust into a single aesthetically pleasing termination. Part is paintable to match exterior of structure. Comes with interior wall plate and bird screen. Exhaust can be extended or re-directed with elbows or vent lengths. Vent lengths and elbows sold separately.



Norminal Diameter	Pari	A	B
2" (60)	ISLPT0202	13 (330)	9.1 (231)
3" (80)	ISLPT0303	13 (330)	9.1 (231)



Low Profile Wall Termination (4°)

Low Profile Wall Termination incorporates air intake and exhaust into a single aesthetically pleasing termination. Part is paintable to match exterior of structure. Comes with interior wall plate and bird screen. Exhaust can be extended or re-directed with elbows or vent lengths. Vent lengths and elbows sold separately.

Nominal Diameter	Part	Overall Width A	Overall Height B
4" (60)	ISLPT0404	23 (584)	15 (305)





Termination Tee

Nominal Diameter	Part	Overall Width A	Effective Length B	Max Length C
2" (60)	ISTT0220	7.6 (193)	27.6	28.8
3" (80)	ISTT0320	7.6 (193)	27.6	29.2
4" (110)	ISTT0420	7.6 (193)	27.6	29.8
5" (125)	ISTT0520	8.0 (203)	27.6	30.1



End Pipe PPs-UV

Made from black U.V. stabilized polypropylene. Use where termination is exposed to excessive sunlight.

Nominal Diameter	Part	Overall Length A	Max O.D. B
2" (60)	ISEP02	19.7 (500)	2.4 (60)
2" (60)	ISEP0239	39.4 (1000)	2.4 (60)
3" (80)	ISEP03	19.7 (500)	3.2 (80)
3" (80)	ISEP0339	39.4 (1000)	3.2 (80)
4" (110)	ISEP04	19.7 (500)	4.3 (110)
4" (110)	ISEP0439	39.4 (1000)	4.3 (110)



Vent Lengths PPs-UV

Allows for the exterior extension of the vent system

Nominal Diameter	Part	Overall Length A	Effective Length B	Max O.D. C
2" (60)	ISVL022UV	28.4 (721)	24 (610)	3.0 (75)
3" (80)	ISVL032UV	28.4 (721)	24 (610)	3.8 (97)
4" (110)	ISVL042UV	28.2 (716)	24 (610)	5.1 (129)
5" (125)	ISVL052UV	26.5 (673)	24 (610)	5.8 (146)



45° Flbow Long PPS-UV

For exterior offsets or changes in the direction of the vent system.

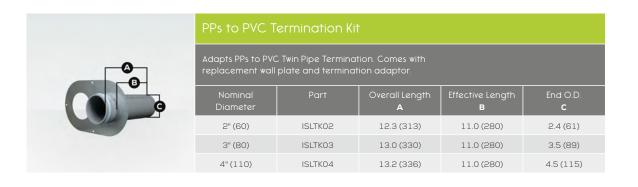
	Nominal Diameter	Part	Centerline Offset A	Effective Length B	Max O.D. c
	2" (60)	ISELL0245UV	2.2 (56)	3.8 (96)	3.0 (76)
	3" (80)	ISELL0345UV	2.9 (73)	4.6 (117)	3.8 (97)
	4" (110)	ISELL0445UV	1.5 (39)	5.2 (133)	5.1 (129)




87° Elbow Long PPS-UV

For exterior offsets or changes in the direction of the vent system.

Nominal Diameter	Part	Centerline Offset A	Effective Length B	Max O.D. c
2" (60)	ISELL0287UV	2.5 (63)	4.8 (121)	3.0 (76)
3" (80)	ISELL0387UV	5.3 (133)	5.1 (129)	3.8 (97)
4" (110)	ISELL0487UV	4.4 (111)	6.5 (165)	5.1 (129)



Accessories







Flue Clamp

Secures ISAGL appliance adaptors to appliance flue collar


Nominal Diameter	Part	Height A	Max. I.D. B	
2" (60)	IAFC02	1.0 (26)	3.0 (77)	
3" (80)	IAFC03	1.0 (26)	4.3 (110)	
4" (110)	IAFC04	1.0 (26)	5.0 (127)	



Support Clamp

Used as vertical or horizontal support. Space 78° in vertical and 39° in horizontal installations. Uses 3/8° threaded rod.

Nominal Diameter	Part	Overall Length A	Height B
2" (60)	IASCM02	3 (76.2)	1.1(28)
3" (80)	IASCM03	3.8 (96.5)	1.1 (28)
4" (110)	IASCM04	5.3 (134.6)	1.1 (28)
5" (125)	IASCM05	5.8 (147.3)	1.1 (28)



Wall Plate Square (Plastic

Used to improve aesthetics and reduce drafts at chimney openings or wall penetrations.

Nominal Diameter	Part	Length A	Length B
2" (60)	IAWP02BP	6 (150)	6 (150)
3" (80)	IAWP03BP	6 (150)	6 (150)
4" (110)	IAWP04BP	6 (150)	6 (150)



Connector Rinc

Provides reinforcement at joints to support loads of up to 99 lbs (45Kg).

Nominal Diameter	Part	O.D. A
2" (60)	IANS02	3.2 (81)
3" (80)	IANS03	4.1 (103)
4" (110)	IANS04	5.3 (134)
5" (125)	IANS05	5.8 (148)





B-Vent Gasket Rubber gasket for converting existing B-Vent into a combustion air chase. Nominal Diameter Part Flange I.D. Max O.D. Groove Thickness B 2" (60) IACGE02 2.8 (72) 3.5 (88) 0.1 (2.5) 3" (80) IACGE03 3.6 (92) 4.3 (108) 0.1 (2.5) 4" (110) IACGE04 4.8 (122) 5.4 (137) 01 (2.5)

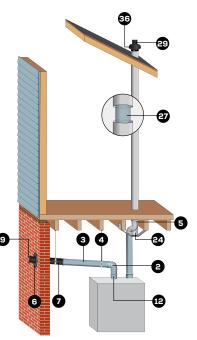


Centrocerin			
A water based lubricant used to ease the assembly of InnoFlue $^{\otimes}$ SW & Flex. Sparingly applied to the gasket or male end.			
Package Size Part			
50 ml	IACE50		
50 mi	IACE50		

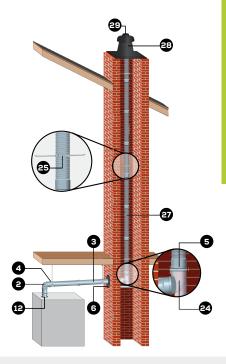
Flex

Typical configurations

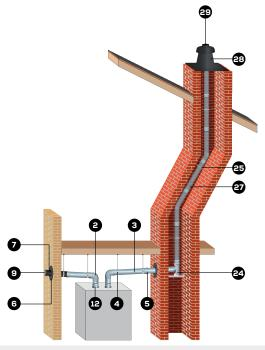
- 2 ISEL87: 87° Elbow
- 3 ISVL: Vent Length
- 4 IASCM: Support Clamp
- 5 IANS: Connector Ring
- 6 IAWP: Wall Plate
- 7 ISEP: End Pipe PPs-UV
- 8 ISTT: Termination Tee PPs-UV
- 9 IASPP: Bird Screen PPs-UV
- 12 ISAGL or ISAAL: Appliance Adaptor
- 24 ISBS: Base Support
- 25 IASP: Spacer
- 27 IFVL: Flexible Vent Length
- 28 ISCP: Chimney Cover PPs-UV
- 29 IFEP: Flex End Pipe
- 30 IFFSC: Flex to SW Coupler
- 36 IAUBV: Universal B-Vent Cap
- 37 IFPT: Custom Chimney Cover



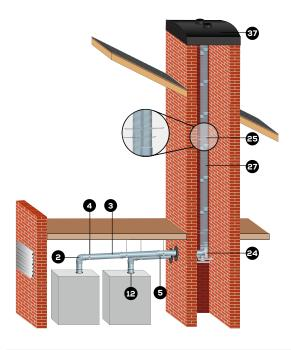




InnoFlue® SW and Flex installations, where InnoFlue® SW is used to pass flue gases to the baseof the chimney, then InnoFlue® Flex to get them to the termination at the top.



InnoFlue® SW and Flex installations, where InnoFlue® SW is used to pass flue gases to the base of the chimney, then InnoFlue® Flex to get them to the termination at the top. Combustion air is not supplied through the masonry chimney.



 $\begin{array}{l} \textbf{InnoFlue}^{\circledcirc} \text{ SW and Flex installations, where } \textbf{InnoFlue}^{\circledcirc} \text{ is used to pass} \\ \textbf{flue gases of multiple appliances to the base of a structurally intact} \\ \textbf{masonry chimney or metal flue, then } \textbf{InnoFlue}^{\circledcirc} \text{ SW or Flex to get} \\ \textbf{them to the Custom Chimney Cover at top.} \end{array}$

Flex Vent Lengths



2" Flex

Is manufactured from polypropylene. 2' Flex can be field cut and is ideal for use in chimneys with offsets. With couplers, 2' Flex can be connected to 2' Flex or InnoFlue® SW.

Nominal Diameter	Part	Overall Height A	Max O.D. B
2" (60)	IFVL02025	25' (7.6m)	2.3 (58)
2" (60)	IFVL02035	35' (10.7m)	2.3 (58)
2" (60)	IFVL02050	50' (15.2m)	2.3 (58)
2" (60)	IFVL02150	150' (45.7m)	2.3 (58)

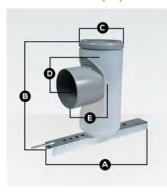


3" and 4" Fle

Are manufactured from polypropylene and feature rigid sections every 2° 3°, and 4° Flex can be field cut and are ideal for use in chimneys with offsets. The base of your 3° and 4° Flex can be connected to InnoFlue $^{\otimes}$ SW at any rigid section without coupler. Flex to Flex couplers available for extended flex runs.

Nominal Diameter	Part	Overall Height A	Max O.D. B
3" (80)	IFVL03025	25' (7.6m)	3.3 (84)
3" (80)	IFVL03035	35' (10.7m)	3.3 (84)
3" (80)	IFVL03040	40' (12.2m)	3.3 (84)
3" (80)	IFVL03050	50' (15.2m)	3.3 (84)
3" (80)	IFVL03150	150' (45.7m)	3.3 (84)
4" (110)	IFVL04025	25' (7.6m)	4.3 (110)
4" (110)	IFVL04035	35' (10.7m)	4.3 (110)
4" (110)	IFVL04040	40' (12.2m)	4.3 (110)
4" (110)	IFVL04050	50' (15.2m)	4.3 (110)
4" (110)	IFVL04080	80' (24.4m)	4.3 (110)

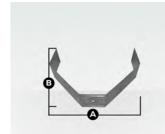
Base Supports



Base Support

Supports vertical sections of rigid (up to 164') and flexible (up to 98' with Flex end pipe) vent lengths installed in chimneys and chases.

Nominal Diameter	Part	Base Length A	Height B	Max O.D. c	Effective D	Effective E
2" (60)	ISBS0287	15.8 (400)	9.4 (238)	3.0 (76)	2.7 (69)	4.6 (118)
3" (80)	ISBS0387	15.8 (400)	10.6 (269)	3.8 (97)	3.4 (86)	4.9 (125)
4" (110)	ISBS0487	15.8 (400)	11.5 (291)	5.1 (129)	2.6 (65)	4.5 (115)
5" (125)	ISBS0587	15.8 (400)	13.4 (341)	5.8 (146)	2.9 (74)	5.4 (136)




Base Support Bracke

B–Vent Support Bracket (IABVSB) replaces metal channel on base support to support vertical sections of rigid and flexible vent lengths installed inside a B–Vent. Fastens to floor joists.

Part	Width A	Height B
IABVSB	17.5 (446)	11.8 (298)

Couplers and Accessories



2" 3" 4" and 5" Spacers

Self positioning spacers center InnoFlue® SW or Flex in a chase/chimney/B-vent.

Nominal Diameter	Part	Max Width A	Min Width
2" (60)	IASP02	23.5 (596)	3.3 (85)
3" (80)	IASP03	22.8 (580)	4.2 (106)
4" (110)	IASP04	23.9 (606)	5.4 (138)



SW to Flex Coupler

Transitions 2" InnoFlue $^{\circledR}$ Single Wall Rigid to 2" InnoFlue $^{\circledR}$ Flex

Nominal	Part	Overall Length	Effective Length	Max O.D.
Diameter		A	B	C
2" (60)	IFSFC02	4.2 (107)	3.2 (81)	2.6 (65)



2° Flex to SW Coupler

Nominal	Part	Overall Length	Effective Length	Max O.D.
Diameter		A	B	C
2" (60)	IFFSC02	3.9 (99)	1.1 (28)	3.0 (76)



3° and 4° Flex to SW Coupler

Transitions InnoFlue® Flex to InnoFlue® Single Wall Rigid

Nominal Diameter	Part	Overall Length A	Effective Length B	Max O.D.
3" (80)	IFFSC03	5.5 (138)	4.3 (60)	3.9 (100)
4" (110)	IFFSC04	6.5 (171)	2.64 (67)	5.1 (128)



2° Flex to Flex Coupler

Connects 2" InnoFlue® Fley to 2" InnoFlue® Fley

Nominal Diameter	Part	Overall Length A	Effective Length B	Max O.D. c
2" (60)	IFFFC02	3.4 (87)	1.4 (35)	2.6 (65)



3° and 4° Flex to Flex Coupler

Connects 3° and 4° InnoFlue® Flex to 3° and 4° InnoFlue® Flex

Nominal Diameter	Part	Overall Length A	Effective Length B	Max O.D. C
3" (80)	IFFFC03	5.5 (141)	4.3 (60)	3.9 (100)
4" (110)	IFFFC04	6.7 (166)	4.5 (114)	5.1 (128)



Connector Ring

Provides reinforcement at joints to support loads of up to 99 lbs (45kg).

Nominal Diameter	Part	O.D. A
2" (60)	IANS02	3.2 (81)
3" (80)	IANS03	4.1 (103)
4" (110)	IANS04	5.3 (134)

B-Vent Kits



2" B-Vent Kit

Includes all components necessary to line a B-Vent from base to termination. Rigid vent lengths, elbows and adaptors required to connect B-Vent base support to appliance are sold separately.

Nominal Diameter	Part	Flex Vent Length
2" (60)	IFBK0225	25' (7.6m)
2" (60)	IFBK0235	35'(10.6m)
2" (60)	IFBK0250	50' (15.25m)

Kit contains B-Vent Support Bracket, Base Support, Single Wall-To-Flex Coupler, 2° Flex, Flex End Pipe, Universal B-Vent Cap, Connector Ring, Spacers and Centrocerin®.



3" and 1" B-Vent Kit

Includes all components necessary to line a B-Vent from base to termination. Rigid vent lengths, elbows and adaptors required to connect B-Vent base support to appliance are sold separately.

Nominal Diameter	Part	Flex Vent Length	B-Vent Diameter
3" (80)	IFBK0325	25' (7.6m)	4", 5", 6"
3" (80)	IFBK0335	35' (10.6m)	4", 5", 6"
3" (80)	IFBK0350	50' (15.25m)	4", 5", 6"
4" (110)	IFBK0425	25' (7.6m)	5", 6"
4" (110)	IFBK0435	35' (10.6m)	5", 6"
4" (110)	IFBK0440	40' (12.1m)	5", 6"

Kit contains B-Vent Support Bracket, Base Support, Flex End Pipe. Universal B-Vent Cap. Connector Ring, Spacers and Centrocerin $^{\oplus}$.

Flex Component B-Vent Kits



2 Flex Component B-Vent Ki

Includes all fittings and accessories required to line a B-Vent excluding 2° flex. 2° flex and rigid vent length. elbows, adaptors required to connect B-Vent Base Support to appliance, and termination are sold separately.

Nominal Diameter	Part	B-Vent Diameter
2" (60)	IFBKC02	4"

Kit includes B-Vent Support Bracket, Base Support, Single Wall-To-Flex Coupler, Flex End Pipe, Universal B-Vent Cap, Connector Ring, Spacers and Centrocerin.



3" and 4" Flex Component B-Vent Kit

Includes all fittings and accessories required to line a B-Vent excluding 3° or 4° Flex. 3° or 4° flex and rigid vent length, elbows, adaptors required to connect B-Vent Base Support to appliance, and termination are sold separately.

Nominal Diameter	Part	B-Vent Diameter
3" (80)	IFBKC03	4"
4" (110)	IFBKC04	5"

Kit includes B-Vent Support Bracket, Base Support, Flex End Pipe, Universal B-Vent Cap, Connector Ring, Spacers and Centrocerin.

Chimney Kits



2" Chimney Kit

Includes all components necessary to line a chimney from chimney termination to Base Support. Rigid vent lengths, elbows and adaptors required to connect chimney kit base support to appliance are sold separately. Custom flex lengths are available.

Nominal Diameter	Part	Flex Vent Length
2" (60)	IFCK0225	25' (7.6m)
2" (60)	IFCK0235	35' (10.7m)
2" (60)	IFCK0250	50' (15.2m)

Kit contains Base Support, Single Wall to Flex Coupler, Flex Vent Length, Flex End Pipe, Chimney Cover, Connector Rings, Spacers and Centrocerin.



3° and 4° Chimney Kit

Includes all components necessary to line a chimney from chimney termination to Base Support. Rigid vent lengths, elbows and adaptors required to connect chimney kit base support to appliance are sold separately. Custom flex lengths are available.

Nominal Diameter	Part	Flex Vent Length
3" (80)	IFCK0325	25' (7.6m)
3" (80)	IFCK0335	35' (10.7m)
3" (80)	IFCK0350	50' (15.2m)
4" (110)	IFCK0425	25' (7.6m)
4" (110)	IFCK0435	35' (10.7m)
4" (110)	IFCK0440	40' (12.2m)
4" (110)	IFCK0450	50' (15.2m)

Kit contains Base Support, Flex Vent Length, Flex End Pipe, Chimney Cover, Connector Rings, Spacers and Centrocerin.



2" Flex Component Chimney Ki

Includes all components necessary to line a chimney from chimney termination to Base Support excluding 2° flex. 2° flex and rigid vent lengths. elbows. adaptors required to connect Base Support to appliance, and termination are sold separately.

Nominal Diameter	Part	
2" (60)	IFCKC02	

Kit contains Base Support, Single Wall to Flex Coupler, Chimney Cover, Flex End Pipe, Connector Ring, Spacers and Centrocerin.



3' and 4' Flex Component Chimney Kit

Includes all components necessary to line a chimney from chimney termination to Base Support excluding 3' or 4' flex. 3' or 4' flex and rigid vent lengths, elbows, adaptors required to connect Base Support to appliance, and termination are sold separately.

Nominal Diameter	Part
3" (80)	IFCKC03
4" (110)	IFCKC04

Kit contains Base Support, Chimney Cover, Flex End Pipe, Connector Rings, Spacers and Centrocerin.

Terminations



Chimney Cover PPs-UV

This termination incorporates a combustion air intake and flue gas termination in a single assembly. Cover seals top of the chimney or chase. Use with End Pipe or Flex End Pipe. End Pipes sold separately.

Nominal Diameter	Part	Length A	Height B
2" (60)	ISCP02	15.8 (400)	9.6 (245)
3" (80)	ISCP03	15.8 (400)	9.6 (245)
4" (110)	ISCP04	15.8 (400)	9.6 (245)

Available

Custom Chimney Cover PPs-U'

Custom Chimney Cover sizes available, including multiple flue versions Call with size requirements for pricing.



2" Flex End Pipe

Terminates InnoFlue $^{\oplus}$ Flex at top of chimney. Used in combination with Chimney Cover PPs–UV. or B–Vent Cap

Nominal Diameter	Part	Overall Length A	Effective Length B	Max O.D. C
2" (60)	IFEP02	5.3 (135)	4.1 (105)	3.9 (99)



3° and 4° Flex End Pipe

Terminates InnoFlue $^{\rm th}$ Flex at top of chimney. Used in combination with Chimney Cover PPs-UV or B-Vent Cap

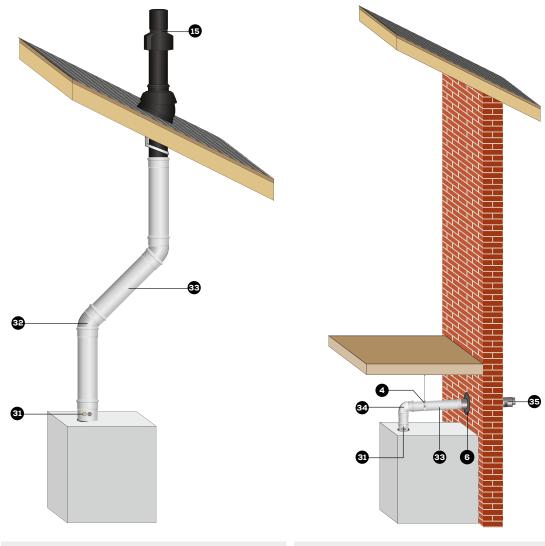
Nominal Diameter	Part	Overall Length A	Effective Length B	Max O.D. C
3" (80)	IFEP03	7.1 (180)	3.3 (84)	3.9 (100)
4" (110)	IFEP04	10.0 (253)	3.5 (89)	5.2 (132)



Concentric

Typical configurations

- 4 IASCM: Support Clamp
- 6 IAWP: Wall Plate
- 15 ICRT: Concentric Roof Termination
- 31 ICTP: Concentric Test Port
- 32 ICEL45: Concentric 45° Elbow
- 33 ICVL: Concentric Vent Length
- 34 ICEL87: Concentric 87° Elbow
- 35 ICWT: Concentric Wall Termination PP



 $\begin{array}{l} \textbf{InnoFlue}^{\textcircled{m}} \ \textbf{Concentric installations where combustion air and air} \\ \textbf{intake points are co-located above the roof line.} \end{array}$

 $\underline{\text{InnoFlue}^{\text{\tiny{10}}}}$ Concentric installations where combustion air and air intake points are co-located.

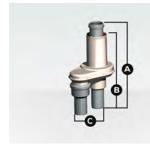
Concentric Adaptors



Concentric Centric Increaser

Transitions from one diameter to a larger diameter. Install in vertical orientation only.

Nominal Diameter	Part	Overall Length A	Effective Length B	Max O.D. c
4"/6" (100/150mm)	ICIA10015046	6.0 (163)	4.1 (105)	6.8 (173)
4"/6" (110/150mm)	ICIA11015046	6.0 (163)	4.1 (105)	6.8 (173)



Twin Pipe/Concentric Reversible Adaptor

Reversible adaptor transitions between InnoFlue $^{\textcircled{0}}$ Single Wall and Concentric. Reducer and vent length included.

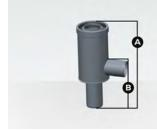
Nominal Diameter	Part	Overall Length A	Effective Length B	Offset C
2"/4" (60/100)	ICTCR24	16.4 (411)	12 (305)	4.76 (120)



Reversible Concentric / Twin Pipe Adaptor

Transitions Concentric to twin pipe Single Wal

		<u> </u>		
Nominal Diameter	Part	Overall Length A	Effective Length B	Offset C
3"/5" (80/125)	ICCT3503	9.8 (250)	5.9 (150)	4.8 (121)

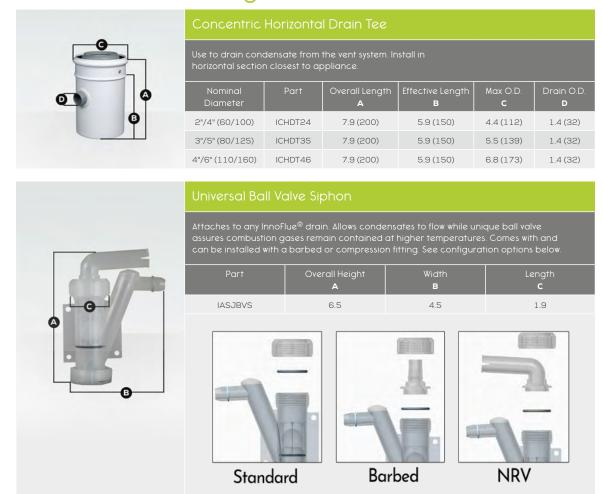


「win Pipe to Concentric Adaptor

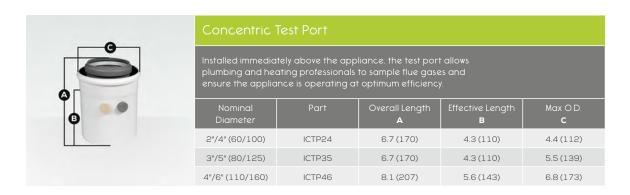
Transitions twin pipe Single Wall to Concentric

Nominal Diameter	Part	Overall Length A	Effective Length B
4"/6" (110/160)	ICTC0446	14.5 (316)	10.0 (25.3)

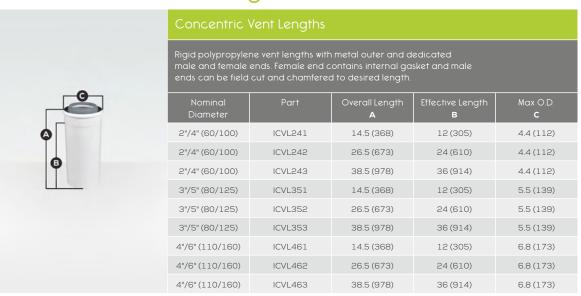
Condensate Management



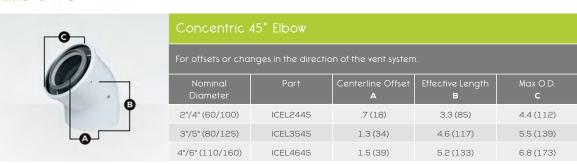
Concentric Test Ports



Concentric Vent Lengths




Elbows





Concentric 87° Elbow				
For offsets or cha	nges in the directic	n of the vent system		
Nominal Diameter	Part	Centerline Offset A	Effective Length B	Max O.D. C
2"/4" (60/100)	ICEL2487	2.0 (50)	4.8 (123)	4.4 (112)
3"/5" (80/125)	ICEL3587	3.1 (79)	5.1 (129)	5.5 (139)
4"/6" (110/160)	ICEL4687	4.4 (111)	6.5 (165)	6.8 (173)

Roof Flashing



Concentric Roof Flashing

Concentric PPs roof flashing creates water-tight roof penetration when using InnoFlue® Concentric.

Nominal Diameter	Part	Overall Length A	Overall Length B
2"/4" (60/100) / 3"/5" (80/125)	ICRF2435	22.00	19.5
4"/6" (110/160)	ICRF46	22.00	19.5

Terminations



Concentric Roof Termination

Roof Termination combines flue gas termination and combustion air intake. Use with InnoFlue $^{\tiny\textcircled{\tiny 0}}$ Concentric or with InnoFlue $^{\tiny\textcircled{\tiny 0}}$ SW by adding an ICTC Adapter. Includes support clamp.

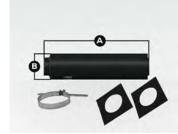
Nominal Diameter	Part	Overall Length A	Roof Line B	Max O.D. C
2"/4" (60/100)	ICRT2439	39.4 (1000)	20.5 (520)	6.5 (166)
3"/5" (80/125)	ICRT3539	39.4 (1000)	20.5 (520)	6.5 (166)
4"/6" (110/160)	ICRT4679	78.7 (2000)	23.6 (600)	6.5 (166)



Concentric Wall Termination

Made from PPs-UV outer and PPs-UV inner, the Concentric Wall termination incorporates flue gas termination and combustion air intake. Use with InnoFlue® Concentric or with InnoFlue® SW by adding an ICTC Adapator. Includes support clamp and wall plates.

Nominal Diameter	Part	Overall Length A	O.D. B
2"/4" (60/100)	ICWT242	21.2 (538)	5.54 (141)
3"/5" (80/125)	ICWT352	28.3 (719)	5 (125)



Concentric Wall Termination

Made from PPs-UV outer and PPs-UV inner, the Concentric Wall termination incorporates flue gas termination and combustion air intake. Use with InnoFlue® Concentric or with InnoFlue® SW by adding an ICTC Adapator. Includes support clamp and wall plates.

Nominal Diameter	Part	Overall Length A	O.D. B
4"/6" (110/160)	ICWT462	32.0 (813)	6.3 (160)

Concentric Kits



Concentric Kit Horizonta

Concentric Side Wall Venting Kit contains components needed to vent wall mounted appliance to wall termination. Additional components may be required for longer runs and are sold separately.

Nominal Diameter	Part
2"/4" (60/100)	ICVKH24
3"/5" (80/125)	ICVKH35
4"/6" (110/160)	ICVKH46

Kit includes one 3° Concentric Vent Length, Concentric Elbow, Concentric Wall Termination, Wall Plates and Support Clamp.



Concentric Kit Vertical

Concentric Vertical Venting Kit contains components needed to vent vertically through roof. Additional components may be required for longer runs and are sold separately.

Nominal Diameter	Part
2"/4" (60/100)	ICVKV24
3"/5" (80/125)	ICVKV35
4"/6" (110/160)	ICVKV46

Kit includes one 2' and one 3' Concentric Vent Length, Concentric Roof Termination, one Wall Plate and Support Clamp.

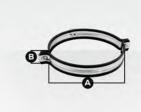
Accessories



Wall Plate

Provides an aesthetically pleasing and water tight finish at wall penetrations when sealed with field-supplied silicone.

Nominal Diameter	Part	Overall Diameter A	Width of Opening B
4" (100)	IAWP100B	5.6 (142)	4" (100)
5" (125)	IAWP05B	8.9 (226)	5" (125)



Support Clamp

Used as vertical or horizontal support. Space 78° in vertical and 39° in horizontal installations. Uses 3/8° threaded rod.

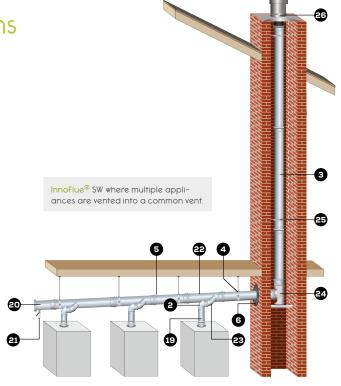
Nominal Diameter	Part#	Overall Length A	Height B
4" (100)	IASCM100	5.3 (134.6)	1.1 (28)
5" (125)	IASCM05	5.8 (147.3)	1.1 (28)
6" (160)	IASCM06	6.8 (172.7)	1.1 (28)

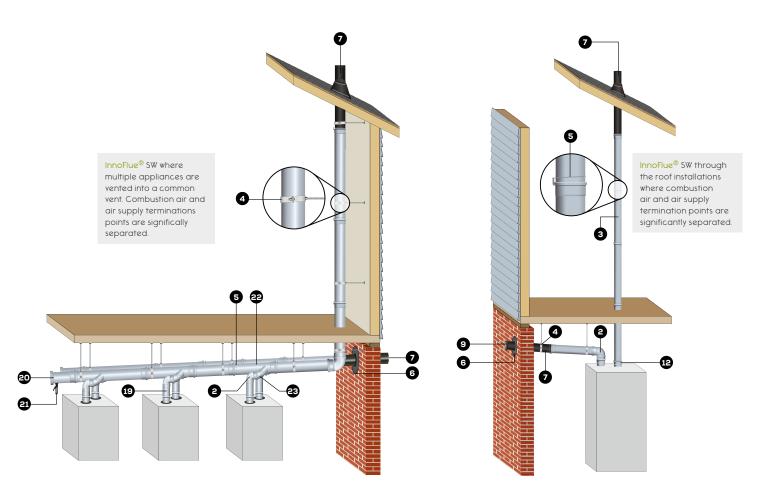
Commercial SW

Typical configurations

- 2 ISEL87: 87° Elbow
- 3 ISVL: Vent Length
- 4 IASCM: Support Clamp
- 5 IANS: Connector Ring*
- 6 IAWP: Wall Plate
- 7 ISEP: End Pipe PPs-UV
- 9 IASPP: Bird Screen PPs-UV
- 12 ISAGL or ISAAL: Appliance Adaptor
- 19 ISTP: Test Port
- 20 ISHDF: Horizontal Drain Fitting
- 21 IALJS: Siphon
- 22 ISBT: Branch Tee
- 23 ISEL0430: 30° Elbow
- 24 ISBS: Base Support
- 25 IASP: Spacer
- 26 ISCM: Chimney Cover SS w/PPs-UV End Pipe

*where required





Appliance Adaptors

Commercial appliance adaptors are made to order. Adaptors can be manufactured to fit any appliance. Call Centrotherm or visit www.centrotherm.us.com for a complete list of approved appliances.



Commercial Appliance Adaptor for Coupler Style Flue Collar Adapts a female PVC / CPVC coupler or appliance flue exhaust to InnoFlue® SW diameters. Nominal Diameter Part Overall Length Max O.D. PVC to PP B 6"/6" (168/160) ISAGL0606 7.6 (194) 7.0 (178)



Commercial Appliance Adaptor for Flue Collar with Hose Clamp

Adapts a female PVC / CPVC diameter appliance flue exhaust (with integrated gasket) to ${\rm InnoFlue}^{\oplus}$ SW diameters.

Nominal Diameter PVC to PP	Part	Overall Length A	Max O.D. B
6"/6" (168/160)	ISAAL0606	7.6 (194)	7.0 (178)



Commercial Appliance Adaptor w/ Condensate Drain and Vibration Isolation Boot OFM to InnoFlue®

Adapts boilers to InnoFlue® Other increasing size combinations available upon request

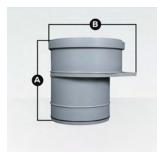
Nominal Diameter	Part	Overall Length A	Maximum OD B	Effective Length C
4"(110)	ISAACD0404	10.3 (262)	5.9 (150)	3.4 (86)
5" (125)	ISAACD0505	13.6 (345)	6.5 (165)	8.5 (216)
6" (160)	ISAACD0606	12.0 (305)	7.9 (201)	5.4 (137)
7" (180) to 8" (200)	ISAACD0708	16.5 (419)	9.5 (241)	9.7 (246)
8" (200)	ISAACD0808	16.5 (419)	9.5 (241)	9.7 (246)
9" (230) to 10" (250)	ISAACD0910	16.9 (429)	11.4 (290)	10.0 (254)
10" (250)	ISAACD1010	16.9 (429)	11.4 (290)	10.0 (254)
12" (315)	ISAACD1212	23.3 (542)	14.7 (373)	7.6 (191)



Commercial Flanged Appliance Adaptor OEM to InnFlue®

Adapts InnoFlue $^{\scriptsize \textcircled{\tiny 0}}$ with bolt down flanged adaptor. Available for purchase through Centrotherm.

Nominal Diameter	Part	Overall Length A	Maximum OD B
3" (80)	ISAFLG03	3.7 (94)	8.8 (224)
4" (110)	ISAFLG04	4.7 (119)	8.8 (224)
6" (160)	ISAFLG06	4.3 (109)	8.8 (224)
8" (200)	ISAFLG08	6.2 (158)	11.3 (287)
10" (250)	ISAFLG10	6.2 (157)	15.0 (381)
12" (315)	ISAFLG12	13.2 (335)	15.0 (381)



Commercial Appliance Adaptor OEM to InnoFlue®

Adapts boilers to InnoFlue. ©

Nominal Diameter	Part	Overall Length A	Max O.D. B
7" (180) to 8" (200)	ISAF0708	9.0 (229)	8.8 (224)
8" (200)	ISAF0808	8.0 (204)	8.8 (224)
10" (250)	ISAF1010	8.0 (204)	10.8 (27)



Commercial Appliance Adaptor SS to InnoFlue®

Adapts stainless steel flue outlets to InnoFlue® May require Vibration Isolation Boo

Nominal Diameter SS to PP	Part	Overall Length A	Effective Length B	Max O.D. C
6"/6" (152/160)	ISSA0606	7.3 (185)	4.2 (107)	7.8 (183)
7" (180) to 8" (200)	ISSA0708	8.7 (221)	6.1 (155)	8.8 (224)
8"/8" 203/200)	ISSA0808	8.9 (226)	5.0 (127)	8.8 (224)
10"/10" (254/250)	ISSA1010	8.9 (226)	5.0 (127)	10.7 (272)
12"/12" (305/315)	ISSA1212	16.9 (429)	4.2 (107)	13.8 (350)



Vibration Isolation Boot with Clamps

High temperature silicone boot seals InnoFlue[®] SW Vent Lengths and Fittings to appliance flue outlet.

Nominal Diameter PVC to PP	Part	Width	I.D
6" (160)	ISVIB06	2.4 (60)	6.3 (160)
8" (200)	ISVIB08	2.4 (60)	7.9 (200)
10" (250)	ISVIB10	2.4 (60)	9.8 (250)
12" (315)	ISVIB12	2.4 (60)	12.4 (315)

Available

Custom Appliance Adaptors

Appliance Adaptors are built to order. Contact your sales representative for pricing and availability, www.centrotherm.us.com

Increasers & Reducers



entric Increaser

 $\label{thm:constraint} Transitions \ vent \ system\ to\ a\ larger\ diameter.\ Install\ in\ vertical\ orientation\ only.\ Additional\ configurations\ available\ upon\ request.$

Nominal Diameter	Part	Overall Length A	Effective Length B	Max O.D. c
4"/6" (110/160)	ISIA0406	7.6 (193)	4.8 (122)	7.2 (183)
5"/6" (125/160)	ISIA0506	7.2 (185)	4.3 (110)	7.2 (185)
6"/6" (150/160)	ISIA15006	7.7 (196)	4.9 (124)	7.2 (183)
6"/8" (160/200)	ISIA0608	10.4 (265)	6.5 (165)	8.8 (224)
6"/12" (160/315)	ISIA0612	18.1 (460)	5.4 (137)	13.8 (351)
8"/10" (200/250)	ISIA0810	11.6 (295)	7.7 (195)	10.7 (272)
10"/12" (250/315)	ISIA1012	18.2 (463)	5.5 (141)	13.8 (350)
300mm/12" (300/315)	ISIA30012			



Eccentric Increaser

 $\label{thm:continuous} Transitions \ vent \ system \ to \ a \ larger \ diameter. \ Install \ in \ horizontal \ or \ vertical \ orientation. \ Other \ size \ combinations \ available \ upon \ request.$

Nominal Diameter	Part	Overall Length A	Effective Length B	Max O.D. c
4"/6" (110/160)	ISEI0406	9.2 (234)	6.4 (163)	7.2 (183)
5"/6" (125/160)	ISEI0506	7.2 (185)	4.3 (108)	7.2 (183)
6"/8" (160/200)	ISEI0608	10.4 (265)	6.5 (165)	8.8 (224)
6"/12" (160/315)	ISEI0612	18.1 (460)	5.4 (137)	13.8 (350)
8"/10" (200/250)	ISEI0810	11.8 (300)	7.8 (200)	10.7 (272)
8"/12" (200/315)	ISEI0812	16.9 (429)	4.2 (107)	13.8 (350)
10"/12" (250/315)	ISEI1012	20.2 (514)	7.8 (200)	13.8 (350)

14.0 (356)

12.5 (318)



Reducer Transitions vent system to a smaller diameter. Nominal Diameter Part Overall Length A Effective Length B Max O.D. C 8"/6" (200/160) ISRD0806 8.0 (204) 5.2 (133) 7.9 (201) 10"/8" (250/200) ISRD1008 9.2 (234) 5.2 (133) 9.9 (252)

17.9 (455)



Tapered Reducei

12"/10" (315/250)

Transitions vent system to a smaller diameter with minimal back pressure. Other sizes available. Please contact Centrotherm.

ISRD1210

Nominal Diameter	Part	Overall Length A	Effective Length B	Max O.D. C
8"/6" (200/160)	ISTR0806	13.5 (343)	10.7 (272)	7.9 (200)
10"/6" (250/160)	ISTR1006	18.5 (409)	16.3 (414)	9.9 (250)
10"/8" (250/200)	ISTR1008	16.6 (422)	12.6 (320)	9.9 (250)

Test Port



Test Port

Installed immediately above the appliance, the test port allows plumbing and heating professionals to sample flue gases and ensure the appliance is operating at optimum efficiency.

Nominal Diameter	Part	Overall Length A	Effective Length B	Max O.D. C
6" (160)	ISTP06	12.7 (323)	9.8 (250)	7.2 (183)
8" (200)	ISTP08	15.9 (405)	12.0 (305)	8.8 (224)
10" (250)	ISTP10	15.9 (405)	12.0 (305)	10.7 (272)
12" (315)	ISTP12	36.7 (932)	24 (610)	13.8 (350)

Vent Lengths



Rigid Vent Length

Rigid polypropylene vent lengths with dedicated male and female ends. Female ends contain internal gasket and male ends can be field cut and chamfered to desired length.

Nominal Diameter	Part	Overall Length A	Effective Length B	Max O.D. C
6" (160)	ISVL061	15.5 (345)	12 (305)	7.2 (183)
6" (160)	ISVL062	27.5 (700)	24 (610)	7.2 (183)
6" (160)	ISVL063	39.5 (1004)	36 (914)	7.2 (183)
6" (160)	ISVL066	75.5 (1919)	72 (1829)	7.2 (183)
6" (160)	ISVL0610	124.25 (3162)	120 (3048)	7.2 (183)
8" (200)	ISVL081	16.2 (412)	12 (305)	8.8 (224)
8" (200)	ISVL082	28.2 (716)	24 (610)	8.8 (224)
8" (200)	ISVL083	40.2 (1021)	36 (914)	8.8 (224)
8" (200)	ISVL086	76.2 (1935)	72 (1829)	8.8 (224)
8" (200)	ISVL0810	124.5 (3162)	120 (3048)	8.8 (224)
10" (250)	ISVL101	16.1 (410)	12 (305)	10.7 (272)
10" (250)	ISVL102	28.1 (715)	24 (610)	10.7 (272)
10" (250)	ISVL103	40.1 (1019)	36 (914)	10.7 (272)
10" (250)	ISVL106	76.1 (1934)	72 (1829)	10.7 (272)
12" (315)	ISVL122	36.7 (932)	24 (610)	13.8 (350)
12" (315)	ISVL123	48.7 (1236)	36 (914)	13.8 (350)
12" (315)	ISVL126	84.7 (2151)	72 (1829)	13.8 (350)

Elbows and Tees



15° Flbox

For offsets or changes the direction of the vent system.

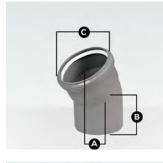
Nominal Diameter	Part	Centerline Offset A	Effective Length B	Max O.D. C
6" (160)	ISEL0615	1.0 (25)	5.1 (130)	7.2 (183)
10" (250)	ISEL1015	1.9 (48)	10.6 (269)	10.7 (272)
12" (315)	ISEL1215	4.4 (112)	18.7 (475)	13.8 (350)



8° 7ero Radius 15° Flhow

For offsets or changes in the direction of the vent system

Nominal Diameter	Part	Centerline Offset A	Effective Length B	Max O.D.	Zeta Value
8" (160)	ISELS0815	1.18 (30)	5.55 (232)	9.1 (232)	.10



30° Flbow

For offsets or changes in the direction of the vent system.

Nominal Diameter	Part	Centerline Offset A	Effective Length B	Max O.D. C
6" (160)	ISEL0630	2.1 (53)	5.8 (147)	7.2 (183)
10" (250)	ISEL1030	4.3 (109)	12.6 (320)	10.7 (272)
12" (315)	ISEL1230	9.3 (21.4)	21.4 (544)	13.8 (350)



8" 7ero Radius 30° Flbow

For offsets or changes in the direction of the vent system

Nominal Diameter	Part	Centerline Offset A	Effective Length B	Max O.D. C	Zeta Value
8" (160)	ISELS0830	2.6 (67)	6.46 (164)	9.1 (232)	.20



45° Flhov

For offsets or changes in the direction of the vent system

Nominal Diameter	Part	Centerline Offset A	Effective Length B	Max O.D. C
6" (160)	ISEL0645	3.2 (81)	5.5 (138)	7.2 (183)
10" (250)	ISEL1045	4.1 (105)	14.3 (364)	10.7 (272)
12" (315)	ISEL1245	5.5 (139)	23.6 (599)	13.8 (350)



8" 7ero Radius 45° Flbow

For offsets or changes in the direction of the vent system

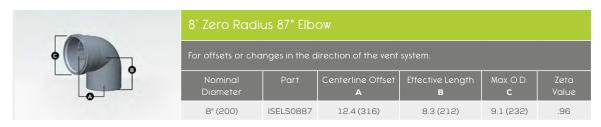
Nominal Diameter	Part	Centerline Offset A	Effective Length B	Max O.D.	Zeta Value
8" (200)	ISELS0845	4.3 (115)	7.22 (183)	9.1 (232)	.40



87° Elboy

For offsets or changes in the direction of the vent system

Nominal Diameter	Part	Centerline Offset A	Effective Length B	Max O.D. C
6" (160)	ISEL0687	3.4 (86)	6.3 (160)	7.2 (183)
10" (250)	ISEL1087	11.3 (287)	15.7 (399)	10.7 (272)
12" (315)	ISEL1287	14.3 (364)	25.7 (653)	13.8 (350)





Tee Cap Seals non-utilized tees and branch tees. Nominal Diameter Part Max O.D. A A 6" (160) ISTC06 7.3 (185) 8" (200) ISTC08 8.8 (224) 10" (250) ISTC10 10.7 (272) 12" (315) ISTC12 13.8 (350)



Too

Use to change the direction of the vent system, combine multiple appliances, and capture condensates at base of long vertical runs.

Nominal Diameter	Part	Effective Length A	Effective Length B	Effective Length C
6" (160)	IST06	6.6 (168)	11.2 (284)	4.1 (105)
8" (200)	IST08	8.5 (215)	15.2 (387)	6.5 (165)
10" (250)	IST10	16.5 (419)	16.5 (420)	7.0 (179)
12" (315)	IST12	19.7 (500)	28.7 (728)	7.5 (189.5)

Base Supports



Base Support

Supports vertical sections of rigid (up to 164') vent lengths installed in chimneys and chases.

Nominal Diameter	Part	Base Length A	Height B	Max O.D. c	Effective D	Effective E
6" (160)	ISBS0687	15.8 (400)	13.2 (335)	7.2 (183)	3.7 (93)	6.1 (156)
8" (200)	ISBS0887	15.8 (400)	22.7 (577)	8.8 (224)	10.2 (260)	13.5 (342)
10" (250)	ISBS1087	27.6 (700)	29.5 (750)	10.7 (272)	12.1 (307)	15.1 (383)
12" (315)	ISBS1287	27.6 (700)	46.9 (1191)	13.8 (350)	15.7 (398)	24.9 (633)

Common Venting and Condensate Management



Branch Tees

42° Y allows for the cascading or common venting of appliances. Other size configuration available upon request.

Nominal Diameter	Part	Overall Length A	Effective Length B	Feeder Diameter C	Feeder Length D	Offset E
3" (80)	ISBT030236	40.4 (1026)	36 (914)	2" (60)	6 (152)	6.5 (165)
4" (110)	ISBT040236	38.8 (986)	36 (914)	2" (60)	6 (152)	7.3 (185)
4" (110)	ISBT040336	38.8 (986)	36 (914)	3" (80)	6 (152)	7.5 (191)
5" (125)	ISBT050236	39.1 (993)	36 (914)	2" (60)	6 (152)	7.6 (193)
5" (125)	ISBT050336	39.1 (993)	36 (914)	3" (80)	6 (152)	7.9 (201)
5" (125)	ISBT050436	39.1 (993)	36 (914)	4" (110)	6 (152)	8.3 (211)
6" (160)	ISBT060236	40 (1016)	36 (914)	2" (60)	6 (152)	8.3 (211)
6" (160)	ISBT060336	40 (1016)	36 (914)	3" (80)	6 (152)	8.6 (218)
6" (160)	ISBT060436	40 (1016)	36 (914)	4" (110)	6 (152)	9 (229)
6" (160)	ISBT060536	40 (1016)	36 (914)	5" (125)	6 (152)	9.2 (234)
8" (200)	ISBT080236	40 (1016)	36 (914)	2" (60)	6 (152)	9.1 (231)
8" (200)	ISBT080336	40 (1016)	36 (914)	3" (80)	6 (152)	9.4 (239)
8" (200)	ISBT080436	40 (1016)	36 (914)	4" (110)	6 (152)	9.8 (249)
8" (200)	ISBT080536	40 (1016)	36 (914)	5" (125)	6 (152)	10 (254)
8" (200)	ISBT080636	40 (1016)	36 (914)	6" (160)	6 (152)	10.6 (269)
10" (250)	ISBT100236	39.9 (1013)	36 (914)	2" (60)	6 (152)	10.1 (257)
10" (250)	ISBT100336	39.9 (1013)	36 (914)	3" (80)	6 (152)	10.3 (262)
10" (250)	ISBT100436	39.9 (1013)	36 (914)	4" (110)	6 (152)	10.8 (274)
10" (250)	ISBT100536	39.9 (1013)	36 (914)	5" (125)	6 (152)	11 (279)
10" (250)	ISBT100636	39.9 (1013)	36 (914)	6" (160)	6 (152)	11.7 (297)
10" (250)	ISBT100836	39.9 (1013)	36 (914)	8" (200)	6 (152)	12.1 (307)
12" (315)	ISBT120236	49 (1245)	36 (914)	2" (60)	6 (152)	11.1 (282)
12" (315)	ISBT120336	49 (1245)	36 (914)	3" (80)	6 (152)	11.3 (287)
12" (315)	ISBT120436	49 (1245)	36 (914)	4" (110)	6 (152)	11.7 (297)
12" (315)	ISBT120536	49 (1245)	36 (914)	5" (125)	6 (152)	11.8 (300)
12" (315)	ISBT120636	49 (1245)	36 (914)	6" (160)	6 (152)	12.2 (310)
12" (315)	ISBT120836	49 (1245)	36 (914)	8" (200)	6 (152)	12.6 (320)
12" (315)	ISBT121036	49 (1245)	36 (914)	10" (250)	6 (152)	13.1 (333)

Available

Custom Branch Tees

Branch Tees can be made to order using a variety of diameter manifolds and feeders.

Available

Available in various sizes and configurations.

Contact your sales representative for more information.





Use to drain condensate from the vent system. Install in horizontal section closest to appliance.
1.26' (32mm) O.D. drain. Use with any InnoFlue® Siphon.

Nominal Diameter	Part	Drain O.D A	Effective Length B	Max O.D. c	Overall Length D
2" (60)	ISHDT02	1.3 (32)	7.3 (186)	3 (76)	9.8 (250)
3" (80)	ISHDT03	1.3 (32)	7.3 (186)	3.7 (94)	9.8 (250)
4" (110)	ISHDT04	1.3 (32)	9.8 (250)	4.1 (129)	12.4 (315)
5" (125)	ISHDT05	1.3 (32)	9.8 (250)	5.8 (146)	12.4 (315)
6" (160)	ISHDT06	1.3 (32)	9.8 (250)	7.2 (183)	12.4 (315)
8" (200)	ISHDT08	1.3 (32)	12.0 (305)	8.8 (224)	16.0 (405)
10" (250)	ISHDT10	1.3 (32)	12.0 (305)	10.7 (272)	16.0 (405)
12" (315)	ISHDT12	1.3 (32)	24.0 (1610)	13.8 (350)	36.7 (1932)



Horizontal Drain Fitting

Use with any InnoFlue $^{\otimes}$ siphon. Placed at the end of the last Branch Tee in a cascade configuration, the Horizontal Drain Fitting removes condensate from the system and allows for inspections and system clean out. 32mm O.D. drain.

Nominal Diameter	Part	Drain O.D. A	Effective Length B	Max O.D. c	Overall Length D
4"(110)	ISHDF04	1.3 (32)	7.2 (182)	5.1 (129)	9.7
5" (125)	ISHDF05	1.3 (32)	7.4 (187)	5.8 (146)	11.3
6" (160)	ISHDF06	1.3 (32)	8.1 (209)	7.2 (183)	12.1
8" (200)	ISHDF08	1.3 (32)	8.5 (215)	8.8 (224)	12.7
10" (250)	ISHDF10	1.3 (32)	13.8 (350)	10.7 (272)	18.0
12" (315)	ISHDF12	1.3 (32)	6.3 (160)	13.8 (350)	19.0



Tee Cap with Drain

Use with any InnoFlue $^{\circledR}$ siphon to drain condensate from the vent system

Nominal Diameter	Part	Overall Length A	Max O.D. B
6" (160)	ISTCD06	6.9 (175)	7.2 (185)
8" (200)	ISTCD08	8.9 (225)	8.8 (224)
10" (250)	ISTCD10	8.9 (225)	10.7 (273)
12" (315)	ISTCD12	16.0 (407)	13.8 (351)



Universal Ball Valve Siphon

Attaches to any InnoFlue[®] drain. Allows condensates to flow while unique ball valve assures combustion gases remain contained at higher temperatures. Comes with and can be installed with a barbed or compression fitting. See configuration options below.

Part	Overall Height A	Overall Length B	Ove
IASJBVS	6.5	4.5	
Standard	d Barl	bed	NRV

1.9

Terminations

NOTE: Roof Flashings Require a 10 Day Lead Time



Pitched Roof Flashing

With field supplied sealant, stainless steel flashing creates water-tight roof penetration when using InnoFlue commercial on a pitched roof.

Nominal Diameter	Part	Length A	Width B	Height C
6"	IAPRF06	18"	•	
8"	IAPRF08	20"		
10"	IAPRF10	22"		
12"	IAPRF12	24"		
			*Dimensions var	y based on pitch.

Indicate required pitch at time of order



Flat Roof Flashing

With field supplied sealant, stainless steel flashing creates water-tight roof penetration when using InnoFlue commercial on a flat roof.

Nominal Diameter	Part	Length A	Width B	Height C
6"	IAFRF06	18"	18"	13.3"
8"	IAFRF08	20"	20"	13.3"
10"	IAFRF10	22"	22"	13.8"
12"	IAFRF12	24"	24"	14.3"



Chimney Cover SS with PPs-Gray End Pipe

Stainless steel termination with polypropylene end pipe seals top of the chimney or chase

Nominal Diameter	Part	Length A	Width B	Height C
6"	ISCM06	15.8	15.9	16.7
8"	ISCM08	19.7	19.7	19.7
10"	ISCM10	20	20	20
12"	ISCM12	20	20	39.4

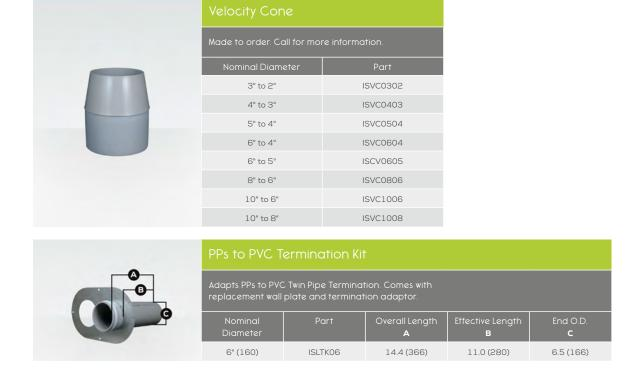


End Pipe PPs-Gray

PPs End Pipes allow for termination of the vent system through the wall or roof

Nominal Diameter	Part	Overall Length A	Effective Length B	Max O.D. c
6" (160)	ISEP0620	20 (508)	20 (508)	6 (160
6" (160)	ISEP0639	39 (991)	39 (991)	6 (160)
8" (200)	ISEP086	70 (1778)	70 (1778)	8 (200)
10" (250)	ISEP106	70 (1778)	70 (1778)	10 (250)
12" (315)	ISEP126	72 (1829)	72 (1829)	12 (315)





Accessories

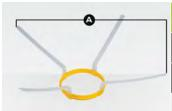




Bird Screen SS

Fits inside InnoFlue® SW end pipes at terminations.

Nominal Diameter	Part
8" (200)	IASSS08
10" (250)	IASSS10
12" (315)	IASSS12



6" Spacers

Self positioning spacers centers InnoFlue $^{ exttt{@}}$ SW in a chase/chimney/B-vent.


Nominal Diameter	Part	Max Width A	Min Width
6" (160)	IASP06	25.0 (635)	7 (186)



8". 10" and 12" Spacers

Self positioning spacers centers InnoFlue® SW in a chase/chimney/B-vent

Nominal Diameter	Part	Max Width A *	Min Width	
8" (200)	IASP08	27.6 (700)	9 (228)	
10" (250)	IASP10	29.5 (750)	11 (276)	
12" (315)	IASP12	32.1 (815)	13 (341)	
		* When bent into place		



Flue Clamp

Secures ISAG and ISAGL appliance adaptors to appliance flue exhaust.

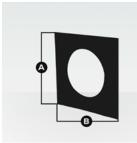
				ı
Nominal Diameter	Part	Height A	Мах. I.D. В	
6" (160)	IAFC06	1.0 (26)	8.3 (211)	



Connector Rino

Provides reinforcement at joints to support loads of up to 99 lbs (45Kg). 6' through 12' connector rings are available but not required per UL 1738 and ULC-5636.

Nominal Diameter	Part	O.D. A
6" (160)	IANS06	7.5 (191)
8" (200)	IANS08	9.4 (239)
10" (250)	IANS10	10.7 (271)
12" (315)	IANS12	14.9 (378.5)



Wall Plate Square (Plastic)

Used to improve aesthetics and reduce drafts at chimney openings or wall penetrations.

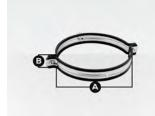
Nominal Diameter	Part	Length A	Length B
6" (160)	IAWP06BP	9" (228)	9" (228)
8" (200)	IAWPP08	15.8" (401)	15.8" (401)



Connector Double Hose Clamp

Connection clamps provide mechanical connection as required by O.E.M.

Nominal Diameter		Part	
	5" (125)	IADHC0505	
	6" (160)	IADHC0606	
	8" (200)	IADHC0808	
	10" (250)	IADHC1010	
	12" (315)	IADHC1212	



Support Clamp

Used as vertical or horizontal support. Space 78' in vertical and 39' in horizontal installations. Uses 3/8' threaded rod

Nominal Dic	ameter	Part	Overall Length A	Height B
6" (160	D) I.	ASCM06	6.8 (172.7)	1.1 (28)
8" (200	D) I.	ASCM08	8.4 (213.3)	1.1 (28)
10" (25	0) 1.	ASCM10	10.3 (261.6)	1.1 (28)
12" (31	5) I.	ASCM12	12.8 (325.1)	1.1 (28)



FPDM Gaskets

Standard gasket for 6° through 12° diameter InnoFlue® SN Inserted into the female end of each part, the gaskets keep flue gases and condensates within the vent system.

Nominal Diameter	Part
6" (160)	ISGE06
8" (200)	ISGE08
10" (250)	ISGE10
12" (315)	ISGE12

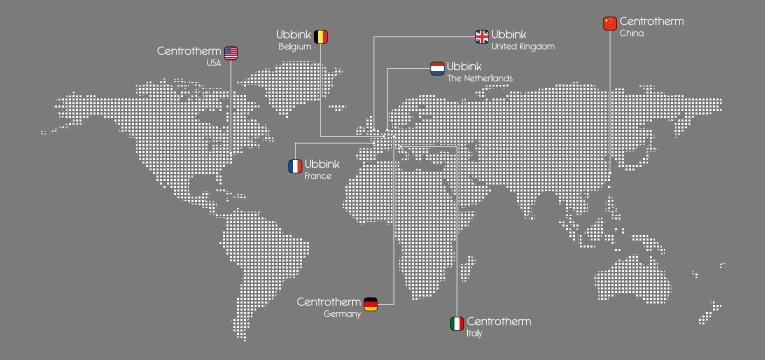


Centrocerin

A water based lubricant used to ease the assembly of InnoFlue[®] SW & Flex Sparingly applied to the aasket or male end

a riex. spainingly applied to the gasker of male one.			
Package Size	Part		
50 ml	IACE50		





Ubbink Netherlands www.ubbink.nl

Ubbink Belgium www.ubbink.bo

Ubbink France www.ubbink.f

ubbink united kingdom www.ubbink.co.uk

Ubbink International www.ubbink.com

Centrotherm Germany www.centrotherm.com

Centrotherm Italy www.centrotherm

Centrotherm U.S.A www.centrotherm.us.com

Centrotherm China www.centrotherm-china.com

www.ubbink-centrotherm.com

NORTH AMERICA

Centrotherm Toll Free: 877 434 3432 Fax: 518 618 3166

info@centrotherm.us.com www.centrotherm.us.com



IMC52018.01