# WINIFRED

## RESIN FREESTANDING TUB - MATTE FINISH SKU: 918954



### CONTENTS

56" TUB	 PAGE 2
64" TUB	 PAGE 3
71" TUB	 PAGE 4
AIR TUB	 PAGE 5
56" AIR TUB	 PAGE 6
64" AIR TUB	 PAGE 7
71" AIR TUB	 PAGE 8

### FEATURES

Design: Modern Product Finish: White Features: Integral Drain & Overflow Overflow Hole: Yes Integral Drain & Overflow: Yes Shape: Oval Material: Resin Exterior Treatment: Matte Tap Deck: No Drain Included: Yes Drain Placement: Center Faucet Included: No Faucet Drillings: No Drillings Built-In Adjusters: Yes Air Tub Option: Features 12 Air Jets That Massage and Relax Remote Control Works Within 15-Foot Radius and is Designed to Float Tub and Air System Come Fully Assembled Tub Includes Both Chrome and Matching Resin Pop-Up Drain Caps Optional Quick Connect Drop-In Drain Kit Includes: Floor Plate, 1-1/2" PVC Pipe, 2" x 1-1/2" Trap Adapters, 1 Brass Threaded, 1 Brass Unthreaded Tailpiece and Plug Installs Above Your Subfloor, But Underneath Your Cement Floor or Tile, So You Do

Not Need Access Below the Fixture

REVISED 09/11/2020

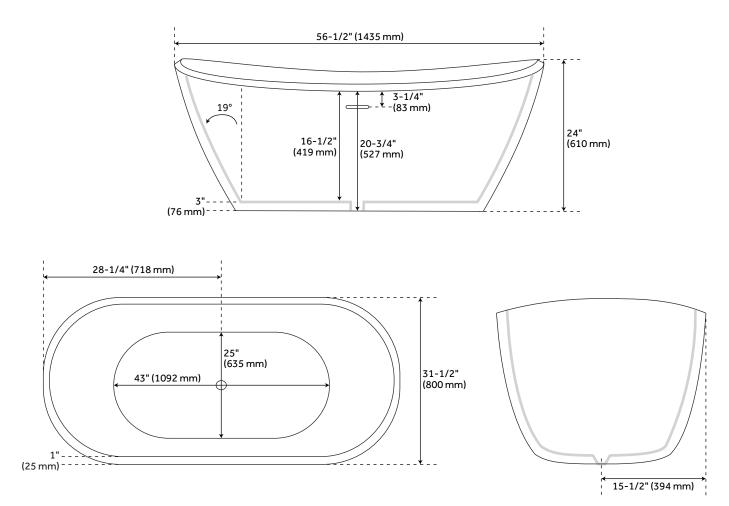
I) SIGNATURE HARDWARE

See Website For Warranty Information www.signaturehardware.com/warranty

# 56" WINIFRED

# RESIN FREESTANDING TUB - MATTE FINISH

SKU: 918954



#### FEATURES

Length: 56-1/2" Width: 31-1/2" Height: 24" Tub Interior Length: 43" Tub Interior Width: 25" Tub Slope: 19° Water Capacity With Integral Overflow (Gallons): 62 Tub Weight Uncrated (lbs): 326 Tub Weight Crated (lbs): 401

### CODES/STANDARDS

cUPC CSA B45.5/IAPMO Z124 PRODUCT IMAGE





All dimensions and specifications are nominal and may vary. Use actual products for accuracy in critical situations.

PAGE 2 Code: 515312

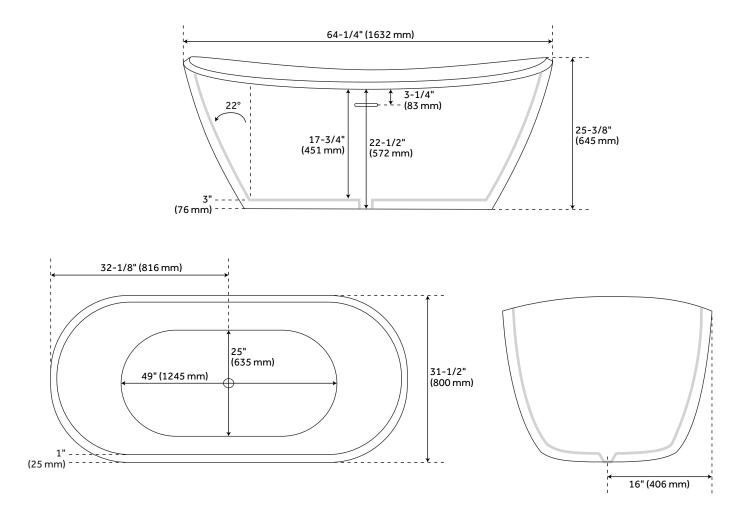
ISI SIGNATURE HARDWARE

See Website For Warranty Information www.signaturehardware.com/warranty

# 64" WINIFRED

# RESIN FREESTANDING TUB - MATTE FINISH

SKU: 918954



#### FEATURES

Length: 64-1/4" Width: 31-1/2" Height: 25-3/8" Tub Interior Length: 49" Tub Interior Width: 25" Tub Slope: 22° Water Capacity With Integral Overflow (Gallons): 71 Tub Weight Uncrated (Ibs): 329 Tub Weight Crated (Ibs): 404

### CODES/STANDARDS

cUPC CSA B45.5/IAPMO Z124 **PRODUCT IMAGE** 





All dimensions and specifications are nominal and may vary. Use actual products for accuracy in critical situations.

PAGE 3 Code: 515317

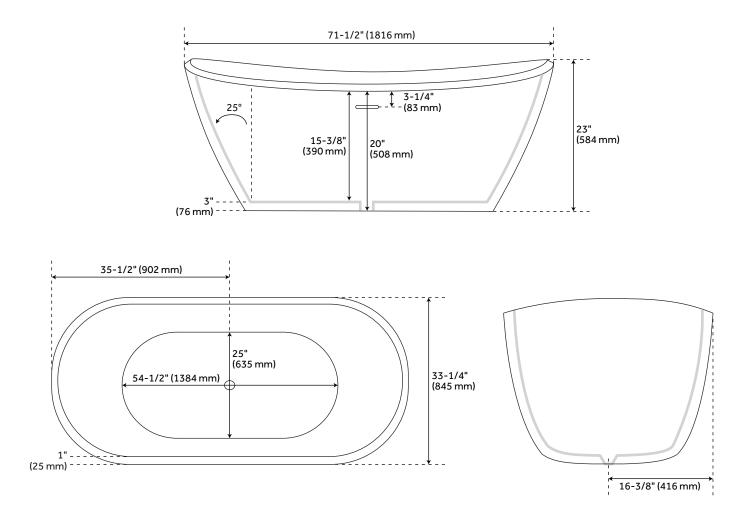
ISI SIGNATURE HARDWARE

See Website For Warranty Information www.signaturehardware.com/warranty

# 71" WINIFRED

# RESIN FREESTANDING TUB - MATTE FINISH

SKU: 918954



#### FEATURES

Length: 71-1/2" Width: 33-1/4" Height: 23" Tub Interior Length: 54-1/2" Tub Interior Width: 25" Tub Slope: 25° Water Capacity With Integral Overflow (Gallons): 70 Tub Weight Uncrated (lbs): 338 Tub Weight Crated (lbs): 412

### CODES/STANDARDS

cUPC CSA B45.5/IAPMO Z124 PRODUCT IMAGE





All dimensions and specifications are nominal and may vary. Use actual products for accuracy in critical situations.

PAGE 4 Code: 515322



See Website For Warranty Information www.signaturehardware.com/warranty

# WINIFRED AIR TUB

## RESIN FREESTANDING TUB - MATTE FINISH

SKU: 918954

## **COMPONENTS LIST**

- BM-TWP BALL CHECK VALVE JETS
- MANI-SD-A SECURITY DEVICE
- MAN-A-4-AC MANIFOLD
- SILVER SLS+ VARIABLE SPEED BLOWER

## INSTALLATION

Install blower behind a wall (with an access panel) or in a closet. Blower can also be installed under floor. Ensure the security device, MANI-DS-A, is at least:

• 2" Above the tub rim

Security device and hose can be mounted in wall

## **REMOTE CONTROL**

- CG+/RTC-SENSOR-WP
- 12-15 YEAR BATTERY LIFE

## **INSIDE OF BATH**

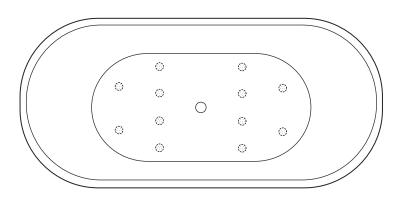
• (12) MAXI AIR JETS WITH 24 OPENINGS

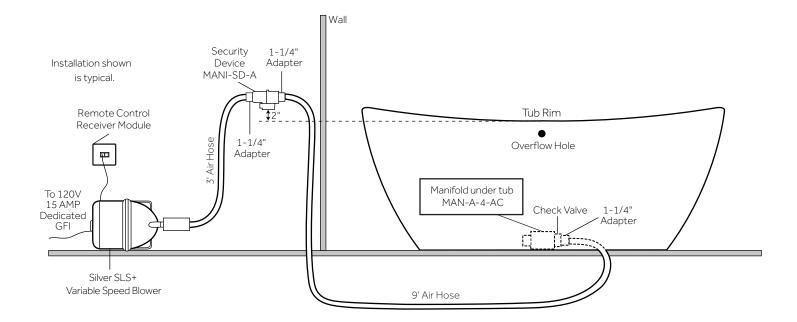




ELBOWS FOR AIR JETS

TEES FOR AIR JETS





All dimensions and specifications are nominal and may vary. Use actual products for accuracy in critical situations.

PAGE 5

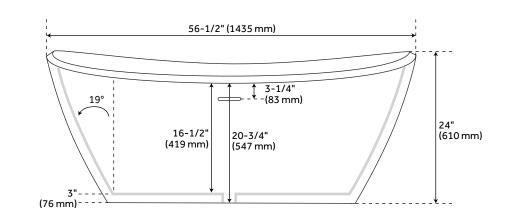
ISI) SIGNATURE HARDWARE

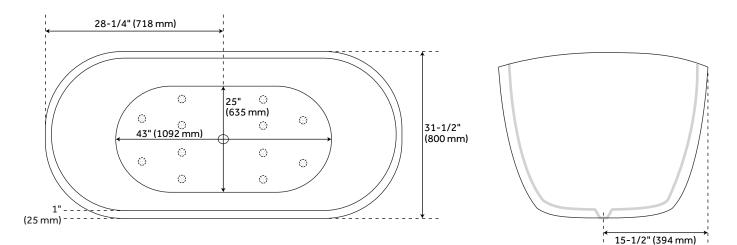
See Website For Warranty Information www.signaturehardware.com/warranty

# 56" WINIFRED AIR TUB

# RESIN FREESTANDING TUB - MATTE FINISH

SKU: 918954





### FEATURES

Length: 56-1/2" Width: 31-1/2" Height: 24" Tub Interior Length: 43" Tub Interior Width: 25" Tub Slope: 19° Water Capacity With Integral Overflow (Gallons): 62 Tub Weight Uncrated (Ibs): 326 Tub Weight Crated (Ibs): 401

**PRODUCT IMAGE** 



All dimensions and specifications are nominal and may vary. Use actual products for accuracy in critical situations.

PAGE 6

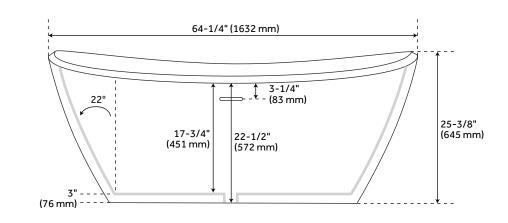


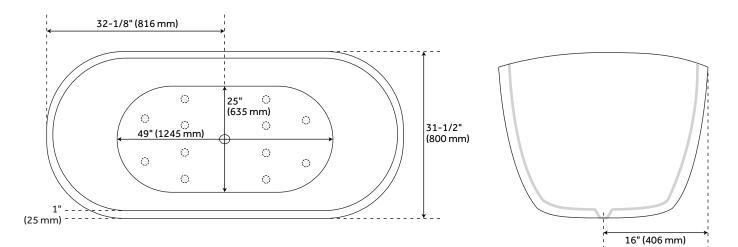
See Website For Warranty Information www.signaturehardware.com/warranty

# 64" WINIFRED AIR TUB

# RESIN FREESTANDING TUB - MATTE FINISH

SKU: 918954





### FEATURES

Length: 64-1/4" Width: 31-1/2" Height: 25-3/8" Tub Interior Length: 49" Tub Interior Width: 25" Tub Slope: 22° Water Capacity With Integral Overflow (Gallons): 71 Tub Weight Uncrated (Ibs): 329 Tub Weight Crated (Ibs): 404

**PRODUCT IMAGE** 



All dimensions and specifications are nominal and may vary. Use actual products for accuracy in critical situations.

PAGE 7

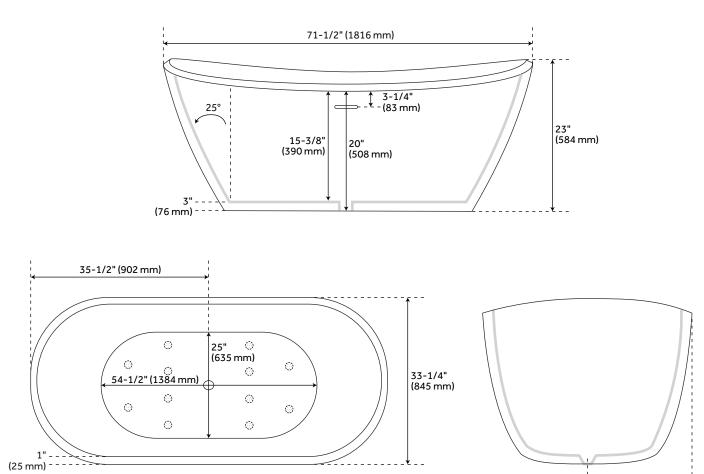


See Website For Warranty Information www.signaturehardware.com/warranty

# 71" WINIFRED AIR TUB

# RESIN FREESTANDING TUB - MATTE FINISH

SKU: 918954



## FEATURES

Length: 71-1/2" Width: 33-1/4" Height: 23" Tub Interior Length: 54-1/2" Tub Interior Width: 25" Tub Slope: 25° Water Capacity With Integral Overflow (Gallons): 70 Tub Weight Uncrated (Ibs): 338 Tub Weight Crated (Ibs): 412

**PRODUCT IMAGE** 



16-3/8" (416 mm)

All dimensions and specifications are nominal and may vary. Use actual products for accuracy in critical situations.

PAGE 8



See Website For Warranty Information www.signaturehardware.com/warranty