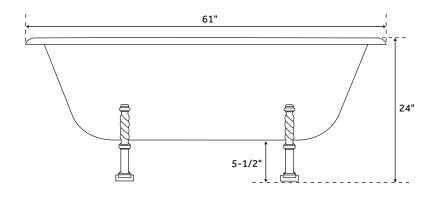
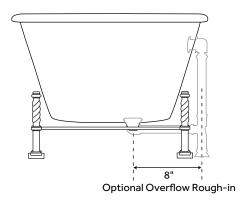
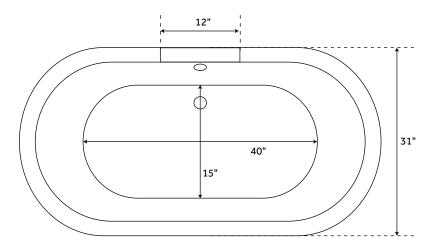
# 61" RALSTON

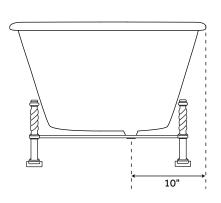
### CAST IRON DOUBLE-ENDED TUB - GOTHIC FEET

SKU: 934550









#### **FEATURES**

Design: Traditional Product Finish: White

Features: Custom Painting Available

Overflow Hole: Yes Shape: Oval Material: Cast Iron

Exterior Treatment: Hand-Smoothed

Painted White

Interior Treatment: White Porcelain Enamel

Feet Type: Gothic Feet Material: Cast Iron Tap Deck: No

Drain Placement: Offset Faucet Included: No

Length: 61" Width: 31" Height: 24"

Water Capacity With Overflow (Gallons): 35 Water Depth To Overflow: 13-1/2" Tub Weight Uncrated (lbs): 270

Tub Weight Crated (lbs): 380

All measurements are approximate. Measurements may vary +/- 1/2".

## SIGNATURE HARDWARE LIFETIME WARRANTY

See website for warranty information



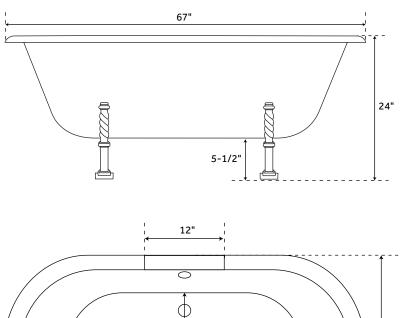
REVISED 01/30/2019

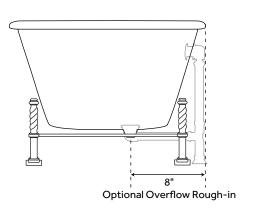


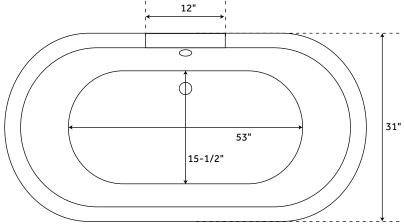
# 67" RALSTON

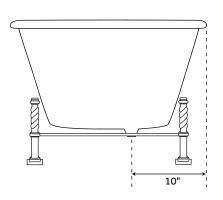
### CAST IRON DOUBLE-ENDED TUB - GOTHIC FEET

SKU: 934550









#### **FEATURES**

Design: Traditional Product Finish: White

 ${\it Features: Custom Painting Available}$ 

Overflow Hole: Yes Shape: Oval Material: Cast Iron

Exterior Treatment: Hand-Smoothed

Painted White

Interior Treatment: White Porcelain Enamel

Feet Type: Gothic Feet Material: Cast Iron

Tap Deck: No

Drain Placement: Offset Faucet Included: No

Length: 67" Width: 31" Height: 24"

Water Capacity With Overflow (Gallons): 41 Water Depth To Overflow: 13-1/2" Tub Weight Uncrated (lbs): 270

Tub Weight Crated (lbs): 380

All measurements are approximate. Measurements may vary +/- 1/2".

## SIGNATURE HARDWARE LIFETIME WARRANTY

See website for warranty information



REVISED 01/30/2019

