Specifications

S3 – Rampart Series

Enameled Steel Soaking Tubs 60" x 30"



Product Features

- · Chemically Bonded enameled steel bathtub
- · 60" x 30" x 14-1/4"
- · 60" x 30" x 16-5/8" AFR
- · High-density molded backing deadens noise, retains heat and resists impact damage
- · Full length tile flange
- · Standard and above floor rough-in
- · High gloss, stain resistant porcelain finish
- · Non-skid bottom surface
- · Integral molded leveling feet
- · Available in white, bone and biscuit
- · 75 lbs/78 lbs (AFR)



PFB14RS3* 60" x 30" x 14-1/4" bathtub - RH **PFB14LS3*** 60" x 30" x 14-5/8" bathtub - LH

PFB16RS3 60" x 30" x 16-5/8" bathtub - RH above floor RI **PFB16LS3** 60" x 30" x 16-5/8" bathtub - LH above floor RI



PFB14RS3WH

Warranty and Codes

These products come complete with installation, operating, care and maintenance instructions. PROFLO S3 Series Enameled Steel baths carry a limited lifetime warranty. These products meet or exceed ASME/ANSI A112.19.4M.



^{* =} Complies with ADA

Specifications

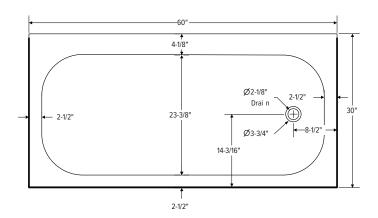
S3 – Rampart Series

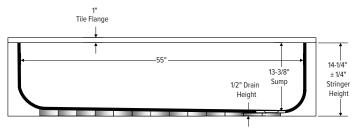
Enameled Steel Soaking Tubs 60" x 30"

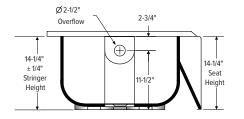


Product Specification

PFB14RS3/PFB14LS3 Standard rough-in







Product Specification

PFB16RS3/PFB16LS3 Above floor rough-in

