# 36" ATLAS

### STAINLESS STEEL FARMHOUSE SINK - CURVED APRON - GUNMETAL BLACK

SKU: 944661



#### **CONTENTS**

36" SINK PAGE 2 SINK GRID PAGE 3

#### **FEATURES**

Material: Stainless Steel Basin Split: Single Apron Design: Curved

Faucet Centers: No Faucet Hole

Number of Basins: 1

Metal Gauge/Thickness: 16 Gauge

Faucet Included: No Drain Included: Optional Sink Installation: Farmhouse

Sound Insulation Coating/Pads on Sides and Bottom

Rear Drain Location

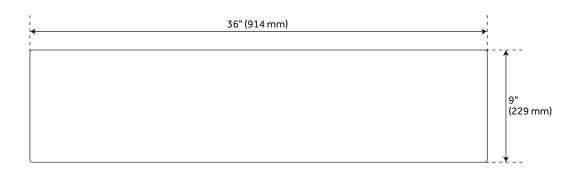
REVISED 03/15/2021

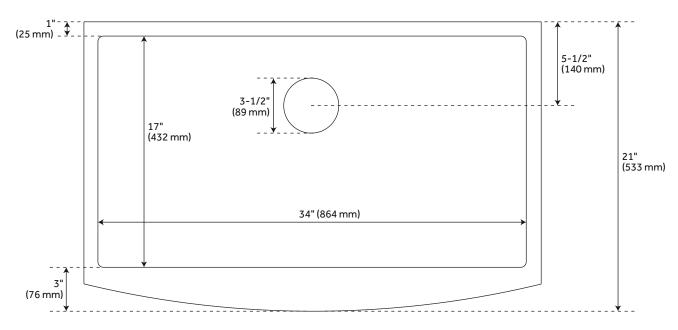


## 36" ATLAS

### STAINLESS STEEL FARMHOUSE SINK - CURVED APRON - GUNMETAL BLACK

SKU: 944661





#### **FEATURES**

Length: 36"
Width: 21"
Height: 9"
Basin Length: 34"
Basin Width: 17"
Water Depth to Rim: 8-5/8"
Apron Front Rim Thickness: 3"
Side and Back Rim Thickness: 1"
Drain Size: 3-1/2"

#### **CODES/STANDARDS**

cUPC ASME A112.19.3/CSA B45.4 Massachusetts Accepted

## PRODUCT IMAGE



PAGE 2

Code: 514422



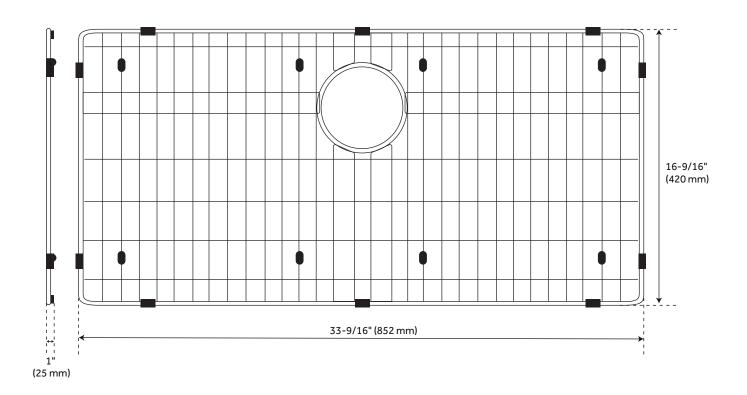
 $All \ dimensions \ and \ specifications \ are \ nominal \ and \ may \ vary. \ Use \ actual \ products \ for \ accuracy \ in \ critical \ situations.$ 



# ATLAS

### SINGLE BOWL SINK GRID

SKU: 951150

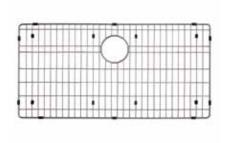


#### **FEATURES**

Length: 33-9/16" Width: 16-9/16" Height: 1"

Fits Drain Size: 3-1/2"

#### **PRODUCT IMAGE**



PAGE 3

Code: 536221

 $All\ dimensions\ and\ specifications\ are\ nominal\ and\ may\ vary.\ Use\ actual\ products\ for\ accuracy\ in\ critical\ situations.$ 

