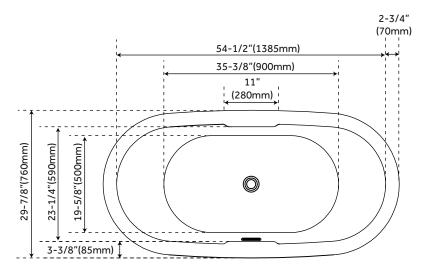
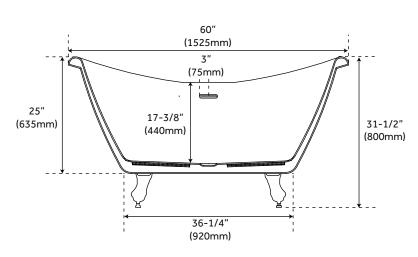
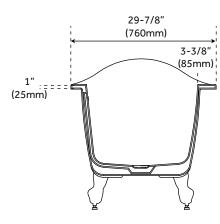
CRANLEIGH

ACRYLIC CLAWFOOT TUB

SKU: 946739







FEATURES

Product Finish: White
Features: Integral Drain & Overflow
Shape: Oval
Material: Acrylic
Feet Type: Eagle
Feet Material: Aluminum
Drain Included: Yes
Drain Placement: Center
Faucet Included: No
Faucet deck: Yes
Adjustable feet
Tub Weight (lbs): 120
Length: 60"
Width: 29-7/8"
Height: 25"

CODES/STANDARDS

cUPC CSA B45.5/IAPMO Z124



SIGNATURE HARDWARE LIFETIME WARRANTY

See website for warranty information



All measurements are approximate. Measurements may vary +/- 1/2".

REVISED 07/03/2019 CODE: SHCRFSO6030WH

Water Capacity (Gallons): 66