

THERMOPI ASTIC VALVES FULL PORT TRUE-UNION BALL VALVE

FIGURE 340NA - PVC WITH NPT AND SW ENDS* FIGURE 340NAF - PVC WITH 150# FLANGES FIGURE 350NA - CPVC WITH NPT AND SW ENDS*

FFATURES

- Full port design
- Pressure Rating: 150 PSI @ 73°F
- · Temperature Range:
 - PVC: 41°F-122°F (5°C-50°C)
 - CPVC: 32°F-194°F (0°C-90°C)
- · Certified to NSF/ANSI 14, 61 and 372
- EPDM or FPM (Viton®) seals
- · O-ring energized seats
- Bidirectional flow*
- · Adjustable seat tightness
- Easy disassembly with handle
- · Easy replacement reduces downtime









STANDARDS

Connections

- Figure 340NA Connections:
 - Threaded Dimension: ASTM F 1498 and ASME B 1.20.1
 - Socket Dimension: ASTM D 2467
 - Optional Threaded Ends come with 1/2"-2" valves only
 - Optional Threaded Ends for 2-1/2"-4" valves must be ordered separately
- Figure 340NAF Connections:
 - Flanged Dimension: ASME B16.5, Class 150
- Figure 350NA Connections:
 - Threaded Dimension: ASTM F 1498 and ASME B 1.20.1
 - Socket Dimension: ASTM F 439
 - Optional Threaded Ends come with 1/2"-2" valves only
 - Optional Threaded Ends for 2-1/2"-4" valves must be ordered separately

Materials

- PVC: Cell classification 12454 per ASTM D 1784 (formerly Type I, Grade 1)
- CPVC: Cell classification 23447 per ASTM D 1784 (formerly Type IV, Grade 1)



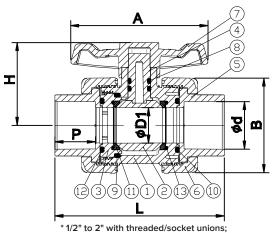
350NA

^{*} SW only on sizes over 2". NPT is available upon request.



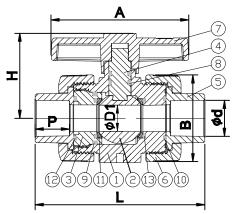
THERMOPLASTIC VALVES FULL PORT TRUE-UNION BALL VALVE

FNW340NA/350NA 1/2" to 3"



2-1/2" and 3" with socket unions only, NPT available upon request.

FNW340NA/350NA Socket Weld 4" Only



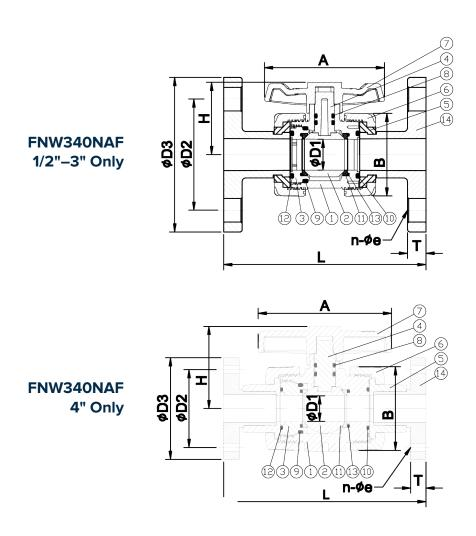
^{*} Socket unions only, NPT available upon request.

DIMENSIONS (INCHES) FIGURE 340NA AND 350NA

Size	D1	d		Р		Α	н	В
Size		Socket	Thread	-	_	^	П	
1/2"	0.551	0.848	14	0.875	3.76	2.835	1.811	1.89
3/4"	0.787	1.058	14	1	4.16	3.346	2.087	2.323
1"	0.984	1.325	11.5	1.125	4.72	3.858	2.283	2.638
1-1/4"	1.26	1.67	11.5	1.25	5.31	4.016	2.717	3.071
1-1/2"	1.575	1.912	11.5	1.375	5.96	4.528	2.992	3.661
2"	1.969	2.387	11.5	1.5	6.81	5.551	3.662	4.449
2-1/2"	2.48	2.889	8	1.75	8.27	7.086	4.527	5.59
3"	3.031	3.516	8	1.875	9.61	8.189	5.315	6.614
4"	4.01	4.518	8	2.25	12.91	10.97	6.77	8.9



THERMOPLASTIC VALVES FULL PORT TRUE-UNION BALL VALVE



DIMENSIONS (INCHES) FIGURE 340NAF

Size	D1	D2	D3	Е	N	L	Α	Т	Н	В
1/2"	0.551	2.38	3.5	0.625	4	5.118	2.835	0.59	1.811	1.89
3/4"	0.787	2.75	3.88	0.625	4	5.748	3.346	0.59	2.087	2.323
1"	0.984	3.12	4.25	0.625	4	6.653	3.858	0.63	2.283	2.638
1-1/4"	1.26	3.5	4.62	0.625	4	7.401	4.016	0.63	2.717	3.071
1-1/2"	1.575	3.88	5	0.625	4	8.228	4.528	0.63	2.992	3.661
2"	1.969	4.75	6	7.5	4	9.055	5.551	0.787	3.622	4.449
2-1/2"	2.48	5.5	7	7.5	4	10.394	7.086	0.787	4.527	5.59
3"	3.031	6	7.5	7.5	4	11.838	8.189	0.88	5.315	6.614
4"	4.01	7.5	9.06	7.5	8	15.2	10.97	0.88	6.77	8.9

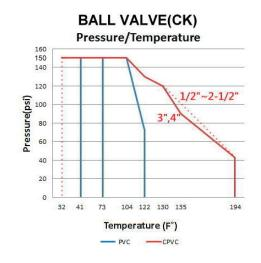


THERMOPLASTIC VALVES FULL PORT TRUE-UNION BALL VALVE

STANDARD MATERIALS

		Materials				
Ref#	Parts	340N	4 & 340NAF	350NA		Qty
		EPDM	Viton®	EPDM	Viton®	
1	Body	PVC		CPVC		1
2	Ball		PVC	CPVC		1
3	Seat Carrier		PVC	CPVC		1
4	Stem		PVC		CPVC	1
5	End Connector (Buckle 1/2"–2" for 340NAF only)		PVC	ı	CPVC	2
6	Union Nut		PVC		CPVC	2
7	Handle		AB	S		1
8	Stem O-Ring	EPDM	FPM (Viton®)	EPDM	FPM (Viton®)	2
9	Seat Carrier O-Ring	EPDM	FPM (Viton®)	EPDM	FPM (Viton®)	1
10	End's O-Ring	EPDM	FPM (Viton®)	EPDM	FPM (Viton®)	1
11	Seat		Tefl	on		2
12	Solid End O-Ring	EPDM	FPM (Viton®)	EPDM	FPM (Viton®)	1
13	Body O-Ring	EPDM	FPM (Viton®)	EPDM	FPM (Viton®)	2
14	Flange (340NAF only)		PV	С		2

PRESSURE/TEMPERATURE



		Replacement Part Codes			
	Body Type	Part	Size		
FNW	340NA	EC = Threaded	1/2 = D	2 = K	
		ECSW = Socket Weld	3/4 = F	2-1/2 = L	
		TUBVOR = O-Ring*	1 = G	3 = M	
		*O-Ring is good for FNW340NA, FNW340NAF, and FNW350NA	1-1/4 = H	4 = P	
			1-1/2 = J		
	Body Type	Part	Size		
FNW	350NA	EC = Threaded End Cap	1/2 = D	2 = K	
		ECSW = Socket Weld End Cap	3/4 = F	2-1/2 = L	
			1 = G	3 = M	
			1-1/4 = H	4 = P	
			1-1/2 = J		

TORQUE CV & WEIGHTS

Size	Torque (in-lbs)	Cv	Weight (lbs)
1/2"	9	12.5	0.37
3/4"	18	28	0.57
1"	18	50.9	0.86
1-1/4"	18	81	1.21
1-1/2"	27	150	1.83
2"	45	230	3.09
2-1/2"	54	360	4.07
3"	71	485	7.61
4"	350	768	17.73











FIGURE NUMBER MATRIX

FNW	340NA	E	G	;
	Body Type	Seals	Size C	Codes
	340NA = PVC w/ NPT & SW ends to 2" (SW only over 2", NPT upon request)	E = EPDM	1/2 = D	2 = K
	340NAF = PVC w/ flanged ends	$V = FPM (Viton^{\otimes})$	3/4 = F	2-1/2 = L
	350NA = CPVC w/ NPT & SW ends to 2" (SW only over 2", NPT upon request)		1 = G	3 = M
			1-1/4 = H	4 = P
	2014		1-1/2 = J	