

WINE AND BEVERAGE REFRIGERATOR

L3024UI1MSG - 24 Inch Single Zone Undercounter Wine and Beverage Refrigerator



FEATURES:

- Everglide™ System: A system of soft closing door hinges and shelves mitigates unwanted vibrations to your wine and beverage collection
- Fully height-adjustable shelves enable a user to move shelves up and down vertical tracking with the option to choose from a wide range of heights, creating more or less space on each shelf
- Best-in-class cabinet lighting runs the entire interior length of three sides with versatile LED color options: Blue, white and amber
- Commercial grade 304 stainless steel interior and exterior cabinet
- Precision cooling to drive air evenly throughout the interior, preventing unwanted hotspots
- Low-E, double-pane glass door with a layer of argon gas to maximize energy efficiency and deter harmful UV rays

ADDITIONAL FEATURES:

- Includes two (2) full extension wine shelves, one (1) full extension beverage shelf, and one (1) shallow bottom shelf to fully utilize interior space
- The integrated door lock, along with the door ajar and temperature alarms, provide an extra layer of security
- Vibration-dampening wire shelves with stainless steel decorative fronts are both stylish and functional
- Zero-clearance door hinges allow for a seamless installation with adjacent cabinetry
- Temperature range: 34 65°F





WARRANTY:

- Three (3) Years Parts and Labor
- Six (6) Years Sealed System Parts
 See complete warranty for details

MODEL DETAILS:

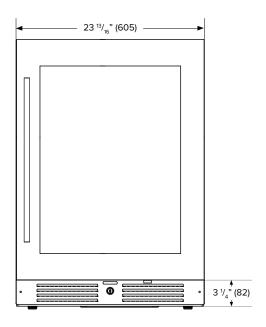
Model	Voltage	Door Swing	Finish
L3024UI1MSG-RH	115V	Right Hinge	Stainless Steel
L3024UI1MSG-LH	115V	Left Hinge	Stainless Steel

ACCESSORIES:

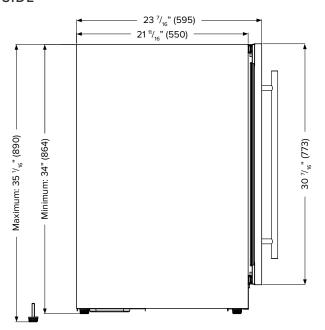
Model	Description	Finish
HDLPRO	PRO Style Handle for Undercounter Models	Stainless Steel

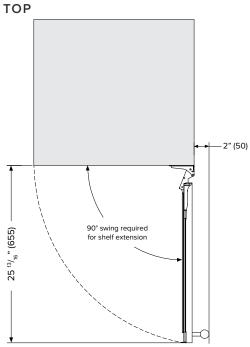


FRONT



SIDE





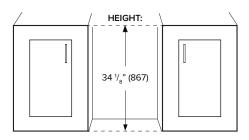
SPECIFICATIONS:

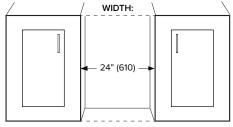
Model #	L3024UI1MSG
Capacity (750 mL Wine Bottles)	16
Capacity (12 Oz. Cans)	63
Capacity (Volume)	5.21 cu ft
Product Depth	23 7/16"
Product Height (Min)	34"
Product Width	23 13/16"
Product Weight	163 lbs.
Refrigerant Type	R600a
Temperature Range	34 - 65°F
Power Cord Length	6.5'
Amps	1.5
Electric Supply	115 VAC, 60 Hz
	NEMA 5-15P

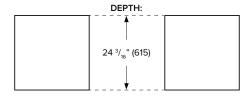
INSTALLATION NOTES:

• The plug requires an additional 2" for clearance. A recessed receptacle may be required for fully recessed installations

CUTOUT DIMENSIONS







LANDMARKAPPLIANCES.COM