GREYFIELD

IN-WALL SHOWER VOLUME CONTROL HANDLE

SKU: 948555



CONTENTS

VOLUME CONTROL	 PAGE 2
VALVE	 PAGE 3

FEATURES

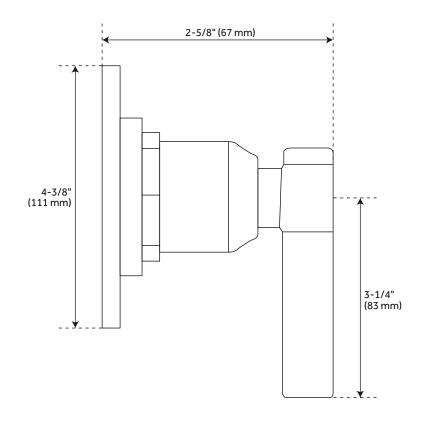
Material: Brass
Shape: Round
Handle Type: Lever
Assembly Required: No
Installation Type: Wall
Metal Handle
Mounting Hardware Included: Yes
For Proper Installation, Requires Use of a
Thermostatic Valve and Trim
Optional Rough-in Valve

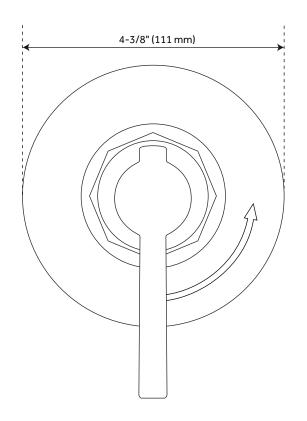
REVISED 09/27/2020

GREYFIELD

IN-WALL SHOWER VOLUME CONTROL HANDLE

SKU: 948555





FEATURES

Diameter: 4-3/8"
Depth: 2-5/8"
Wall Thickness Bank

Wall Thickness Range: 1" to 1-3/4"

CODES/STANDARDS

cUPC ASME A112.18.1/CSA B125.1 ICC/ANSI A117.1 (when installed according to ADA standards) Massachusetts Accepted

PRODUCT IMAGE





All dimensions and specifications are nominal and may vary. Use actual products for accuracy in critical situations.

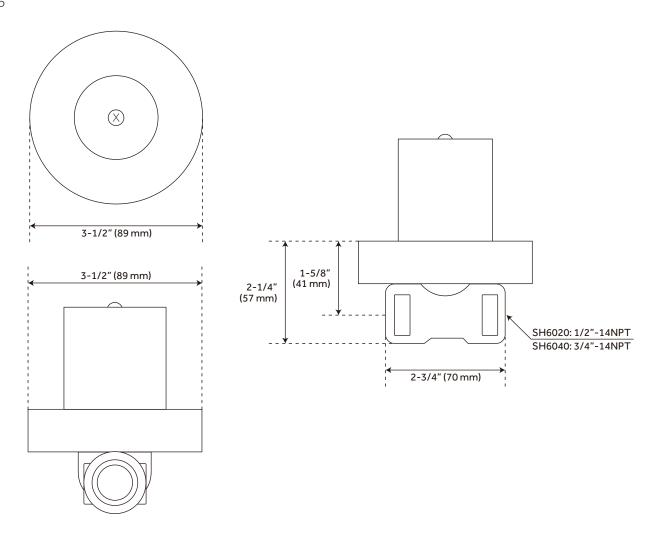
PAGE 2 Code: SHGF9007



GREYFIELD

OPTIONAL VOLUME CONTROL VALVE WITH 1/2" -OR- 3/4" CONNECTION

SKU: 948555



FEATURES

Brass Valve Body Ceramic Cartridge Recommended Valve Installation Depth 1-5/8" to 2-3/8"

CODES/STANDARDS

cUPC ASME A112.18.1/CSA B125.1 Massachusetts Accepted

PRODUCT IMAGE





 $All\ dimensions\ and\ specifications\ are\ nominal\ and\ may\ vary.\ Use\ actual\ products\ for\ accuracy\ in\ critical\ situations.$

PAGE 3 Code: SH6020, SH6040