

TEK-CLAMP 1200A

Ultrasonic Clamp-On Flow Meter



FLOW























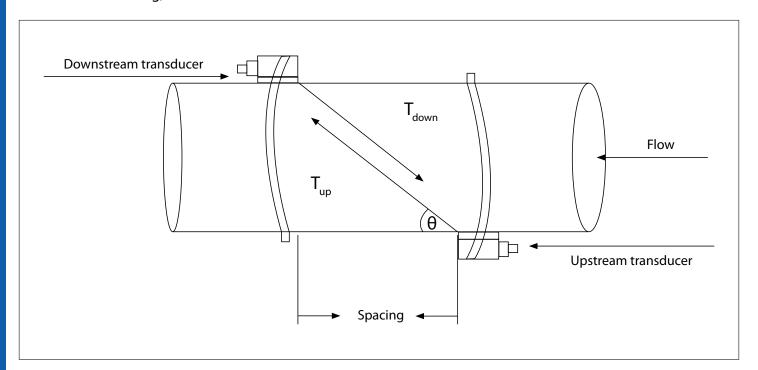


Introduction

Tek-Clamp 1200A Ultrasonic Clamp-On Flow Meter is designed to measure the velocity of liquid in a full or closed pipe. It is a measurement system which is both easy to install and use. The Tek-Clamp 1200A operates according to the difference in the Transit Time of Flight measured, and determines the flow velocity by measuring the travel time of a pulse from one transducer to the next. Flow in the same direction takes less time to travel to the second transducer than the flow in the opposite direction. Electro-acoustic transducers receive and emit brief ultrasonic pulses through the liquid of the pipe. Transducers are vertically placed at both sides of the measured pipe. Sensors are placed on the pipe and fastened by means of a clamp. The Tek-Clamp 1200A can be used for metallic, plastic, and rubber tubes.

Measuring Principle

When the ultrasonic wave is transmitted through the flowing liquid, there will be a difference between the upstream and downstream transit time (travel time or time of flight), which is proportional to flow velocity. When fluid is flowing, counter flow transit time is more than direct flow transit time.



The formula for calculating velocity is:

$$V = \frac{MD}{\sin 2\theta} \times \frac{\Delta T}{T_{up} \times T_{down}}$$

 θ is the include angle to the flow direction

M is the travel times of the ultrasonic beam

D is the pipe diameter

 $\mathbf{T}_{\mathbf{up}}$ is the time for the beam from upstream transducer to the downstream one

 T_{down} is the time for the beam from downstream transducer to the upstream one

$$\Delta T = T_{up} - T_{down}$$



Tek-Clamp 1200A Ultrasonic Clamp-On Flow Meter

• Tek-Clamp 1200A-100F1 (Wall Mount Ultrasonic Flow Meter)

Tek-Clamp 1200A-100F1 accurately captures flow measurements using three approaches: Clamp-on, flow-cell, and insertion. The positive, negative, net totalizer flow rate, and heat quantity from the last 10 years is stored in the memory.



• Tek-Clamp 1200A-100M (Low Cost DIN Mount Flow Meter)

The Tek-Clamp 1200A-100M modular ultrasonic flow meter can work without a LCD and Keypad module. So the module can be used alone as a flow meter. Users can even integrate a number of the modules into a multi-channel flow meter that can measure different pipes. The meter is designed in such a way that it provides high performance at a cheaper cost.





• Tek-Clamp 1200A-100H (Hand Held Ultrasonic Flow Meter)

Tek-Clamp 1200A-100H is a completely non-invasive ultrasonic flow meter that uses ultrasonic signal to measure the flow rates with the transit time method. The unit has a built-in data logger for over 2000 lines of data and is optional as an external data logger. Tek-Clamp 1200A-100H has a pair of transducers capable of measuring flow rates in pipes from ½" to 28" at temperatures of between 32 °F (0 °C) to 320 °F (160 °C).



• Tek-Clamp 1200A-100EXP

Tek-Clamp 1200A-100EXP is a Class I Div II Ultrasonic Flow Meter. Completely non-invasive ultrasonic flow meter that uses ultrasonic signal to measure the flow rates with the transit time method.





Features

	Tek-Clamp 1200A-100F1	Tek-Clamp 1200A-100M	Tek-Clamp 1200A-100H	Tek-Clamp 1200A-100EXP
Accuracy	Better than 1% accuracy Better than 1% accuracy Better than 1% accuracy Bett		Better than 1% accuracy	
LCD Display	2 × 20 LCD Display	2 × 20 LCD display	4 × 16 LCD Display	2 x 20 LCD Display
Size	Pipe diameters from ½" to 200"	Pipe diameters from 1/2" to 200"	Pipe diameters from 1/2" to 200"	Pipe diameters from 1/2" to 200"
Protection Category	IP65	IP57	Clamp-on IP65 sensors	IP65: Class I Div II
Output Signal	Modbus RS485, 4-20 mA, and Pulse	Modbus RS485, 4-20 mA, and Pulse	None	Modbus RS485, 4-20 mA, and Pulse
Power Supply	85-264VAC or 24VDC power supply	8-36VDC	90-230 VAC power supply, Ni-MH battery operation for over 12 hours	
Keypad	4 × 4 key tactile-feedback membrane keypad	4 key tactile-feedback membrane keypad	- 4 key tactile-feedback membrane keypad	

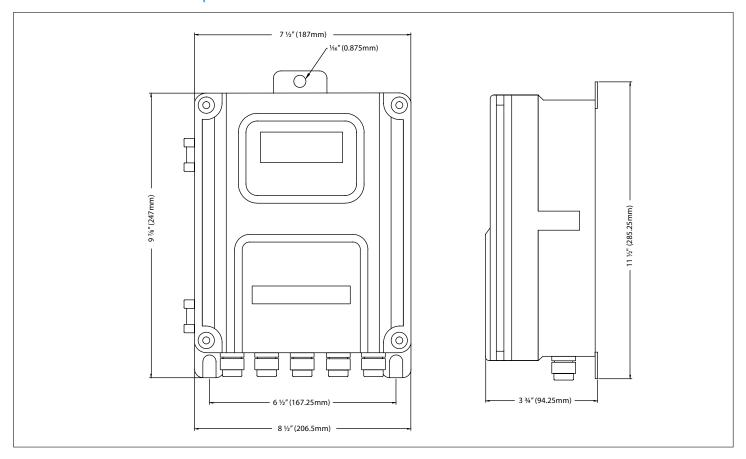
Application

- Water and waste water treatment plant
- Power plant, such as nuclear power plants and hydraulic power plants
- Mining and metallurgy plants
- Petroleum process monitoring and control
- Chemical process monitoring and control
- Pulp and paper process monitoring and control
- Food and beverage processing
- Marine maintenance and operation
- Energy supply and production system
- Flow measurement networking

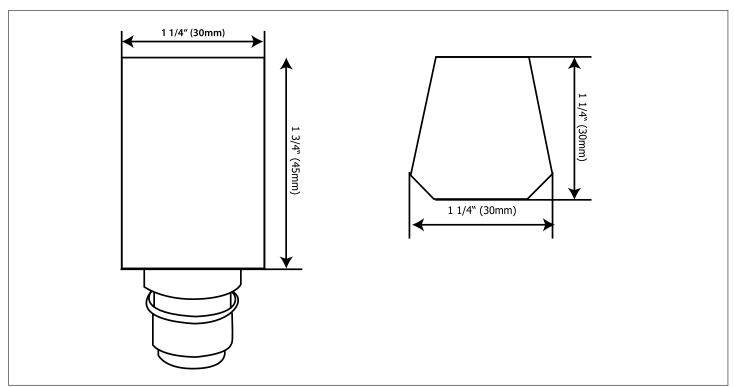


Dimensional Drawings

Dimension for Tek-Clamp 1200A-100F1

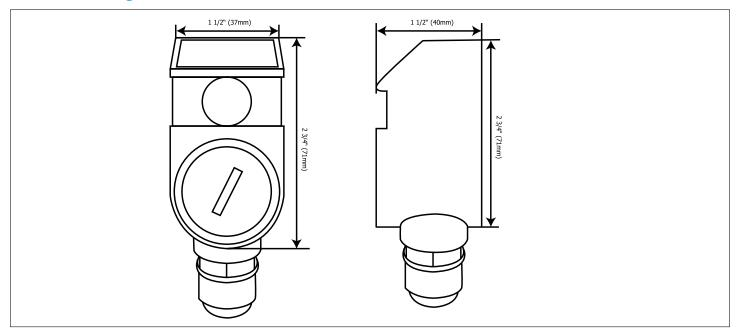


Sensor Drawings

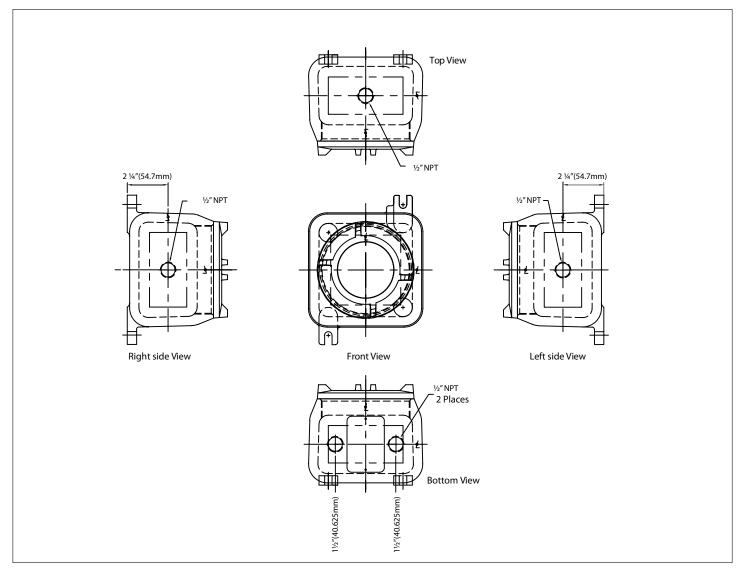




Sensor Drawings



Dimension for Tek-Clamp 1200A-100EXP





Specifications

	Paramete	ers	Specifications		
	Accuracy		±1% of Reading		
	Velocity		±0.03 to ±100 ft/s (±0.01 to ±30m/s)		
	Repeatability		0.2%		
	Measurement Period		0.5 Seconds		
	Measurement Principle		Transit-time measurement principle		
	Display		LCD with backlight. 2 x 20 letters		
		100F1	Modbus RS485, 4-20 mA, Pulse		
	Output	100M	Modbus RS485, 4-20 mA, Pulse		
	Output	100EXP	Modbus RS485, 4-20 mA, Pulse		
		100H	None		
Main Unit	Input		Two three wire system PT100 platinum resistor input loop. For BTV process monitoring		
Main	Other Functions		Automatically stores the memory of the positive, negative, net totalizer flow rate and heat quantity of the last 512 days, 128 months, 10 years		
		100F1	85 to 264VAC or 8 to 36VDC		
	Power	100M	8 to 36VDC		
	rowei	100EXP	8 to 36VDC		
		100H	Rechargeable nickel metal hydride battery		
	Power Consumption		Less than 1.5W		
	Environment Temperature		-22 °F to 176 °F (-30 °C to 80 °C)		
	Environment Humidity		85% RH		
			IP65 (Tek-Clamp 1200A-100F1)		
	Protection Class		IP65; Class I Div II (Tek-Clamp 1200A-100EXP)		
			IP57 (Tek-Clamp 1200A-100M and 1200A-100H)		
			S2-type: for pipe size ½" to 4"		
			M2-type: for pipe size 2" to 28"		
Transducers			HS-type: for pipe size ½" to 4"		
onp	Clamp-On		HM-type: for pipe size 2" to 28"		
ans			1200A-L2: 12" to 200"		
Ĕ			1200A-IM: 3" to 7"		
			1200A-IL: 3" to 12"		
	Protection Class		IP68, can work in water with depths less than 10' (3m)		
Liquids	Types		Virtually all commonly used clean liquids. Liquids with small quantity of tiny particles may also be applicable. Particle size should be less than 75um, particle concentration less than 20,000ppm. Liquids should contain no or very minor air bubbles.		
	Process Temperature		-40 °F to 320 °F (-40 °C to 160 °C)		
	Pipe Material		All metals, most plastics, fiberglass, etc.		
a C	Pipe Size		½" to 28" (15mm to 700mm)		
Pipe	Pipe Straight Run		More than 10D for upstream, more than 5D for downstream, , where D is pipe diameter.		



Transducer Selection

Clamp-On Transducer

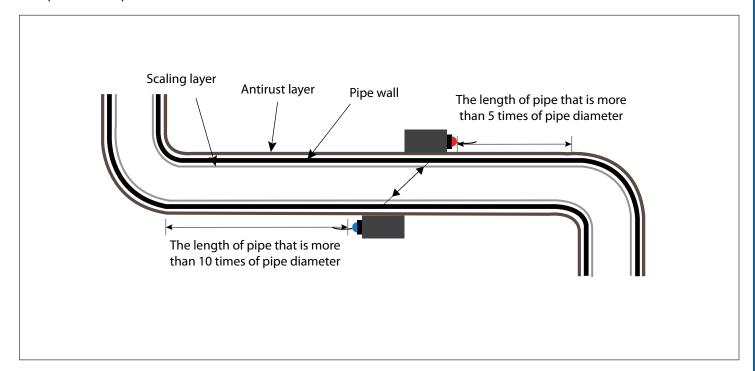
A pair of clamp-on transducers measure the flow from outside of a pipe. There is no pressure drop, no leaks, and no contamination. The installation is very simple and no special skills or tools are required.

Technical Parameters	HS	IM	НМ	IL	S 2	M2	L2
Pipe Size (inch)	(½" to 4")	(3" to 7")	(2" to 28")	(3" to 12")	(½" to 4")	(2" to 28")	(12" to 200")
Material	Aluminum alloy			Plastic Alloy			
Frequency	1MHz						
Installation Method	V (N/V)	V/Z	V/Z	V/Z	V(N/W)	V/Z	V/Z
Mounting	Magnetic and pipe clamp			IL and IM Insertion			
Temperature	32 °F to 320 °F (0 °C to 160 °C)						
Protection Class	IP65						
Cable	Shielded Transducer cable, Standard length 16ft $ imes$ 2, Can be extended up to 49ft						

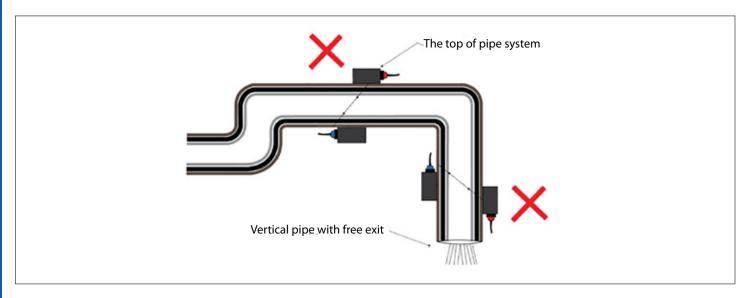
Installation

To ensure measurement accuracy and stability, the installation point of transducers should be on the straight pipe full of well distributed fluid (when installing, the pipe must be full of liquid), and should follow the given points:

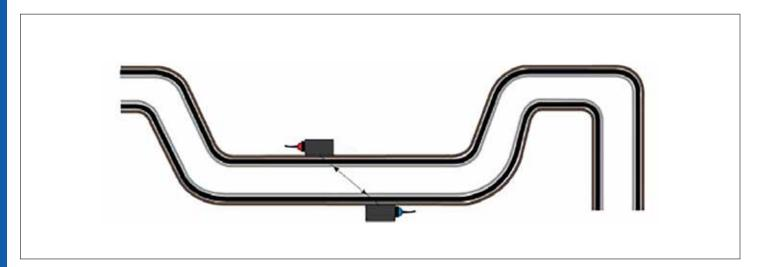
- Pipe must be full of liquid that is uniform and easy for the ultrasonic pulse to travel through (vertical pipe or horizontal pipe).
- Avoid installing the transducer at the highest point of pipe system or on the vertical pipe with free exit (down flow).







• For the open pipe or half full pipe, the transducers should be installed at the bottom of U pipe.



- The temperature and pressure on the installation point should be within the work ability of the transducers.
- Pay attention to the pipe's inner wall and check for pollution build-up. Select a pipe without any or very little build-up of sediment because it may interfere with the signal.
- In case of horizontal piping, mount the detector within ±45° from the horizontal plane. Otherwise, the measurement could be impossible if bubbles stay in the upper part of piping or if deposits are accumulated in the lower part of piping. In case of vertical piping, the detector may be mounted at any position on its periphery provided that the flow is upward.



Model Chart

Model Number	Description		
Note: Controller, Sensors, and Options are all ordered individually			
Controllers			
1200A-100F1	Wall Mount Ultrasonic Flow Meter		
1200A-100M	Low Cost DIN Mount Flow Meter		
1200A-100EXP	Explosion Proof Ultrasonic Flow Meter		
1200A-100H	Hand Held Ultrasonic Flow Meter (with carrying case)		
Transducers			
1200A-S2	½" to 4" Pipe (Wall and DIN Controller)		
1200A-M2	2" to 28" Pipe (Wall and DIN Controller)		
1200A-L2	12" to 200" Pipe (Wall or DIN Controller)		
1200A-IM	Insertion Sensor 3" to 7" Pipe (Wall or DIN Controller)		
1200A-IL	Insertion Sensor 3" to 12" Pipe (Wall or DIN Controller)		
1200A-S2H	½" to 4" Pipe (Hand Held)		
1200A-M2H	2" to 28" Pipe (Hand Held)		
1200A-HSH	½" to 4" Pipe, Bracket Mounted Sensors (Hand Held)		
1200A-HMH	2" to 28" Pipe, Bracket Mounted Sensors (Hand Held)		
Accessories			
1200A-TM8812	Ultrasonic Thickness Gauge		
1200A-SEYV75-2-5	Junction box and two 16' Extension Cables		
1200A-BIT	Drill Bit for Insertion Sensors		
1200A-Gel	Coupling Gel		

Customer Service & Support





Tek-Trol LLC

796 Tek Drive Crystal Lake, IL 60014, USA

Sales: +1 847-655-7428

Tek-Trol Solutions BV

Florijnstraat 18, 4879 AH Etten-Leur, Netherlands Sales: +31 76-2031908

Tek-Trol Middle East FZE

SAIF Zone, Y1-067, PO BOX No. 21125, Sharjah, UAE Sales: +971-6526-8344

Support: +1 847-857-6076 Email: tektrol@tek-trol.com www.tek-trol.com

Tek-Trol is a fully owned subsidiary of TEKMATION LLC. We offer our customers a comprehensive range of products and solutions for process, power and oil & gas industries. Tek-Trol provides process measurement and control products for Flow, Level, Temperature & Pressure measurement, Control valves & Analyzer systems. We are present in 15 locations globally and are known for our knowledge, innovative solutions, reliable products and global presence.