96" HAL

BARN DOOR HARDWARE KIT

SKU: 950669



CONTENTS

FLAT RAIL	 PAGE 2
STANDARD WHEEL	 PAGE 3
BENT STRAP HANGER	 PAGE 3
MORTISE FLOOR GUIDE	 PAGE 3
NON-MORTISE FLOOR GUIDE	 PAGE 3
TRACK LAG BOLT	 PAGE 4
FLAT RAIL SPACER	 PAGE 4
FLAT RAIL STOP	 PAGE 4
ANTI JUMP DISK	 PAGE 4

FEATURES

For doors up to 48" wide. Wheel: 2-3/4" diameter.

Steel 1-1/4" diameter roller bearings. Track Size: 1/4" steel, 1-1/2" x 96". Strap Size: 1/4" Steel, 11-1/2" x 1-1/2".

 ${\bf Optional\ Soft\ Close\ Adapter:}$

For use with flat rails.

Steel construction for long lasting durability.

Keeps door from slamming when opening and closing.

Installs concealed behind the rail.

Soft close kit includes:

Low profile soft close adapter left hand (1). Low profile soft close adapter right hand (1).

Low profile soft close trigger (2).

Trigger screws (6).

Cone-point set screws (8). Allen wrench for set screws (1).

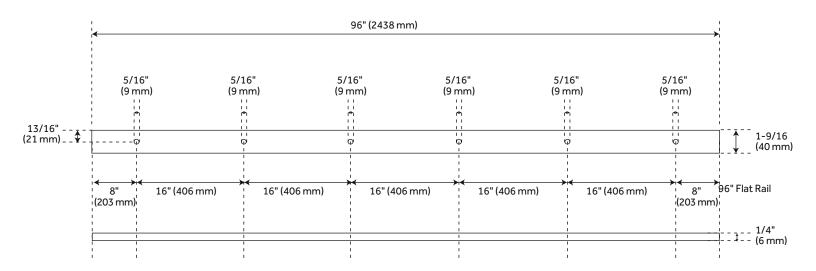
Width: 12-11/16". Depth: 1-1/4". Height: 1-1/8".

REVISED 10/12/2020

96" HAL

BARN DOOR HARDWARE KIT

SKU: 950669



FEATURES

Material: Stainless Steel Design: Modern Length: 96" Height: 11-1/2"

Depth: 1-1/2"

Mounting Hardware Included: Yes Mounting Hardware Concealed: No

Weight Limit (Lbs): 220

PRODUCT IMAGE



PAGE 2

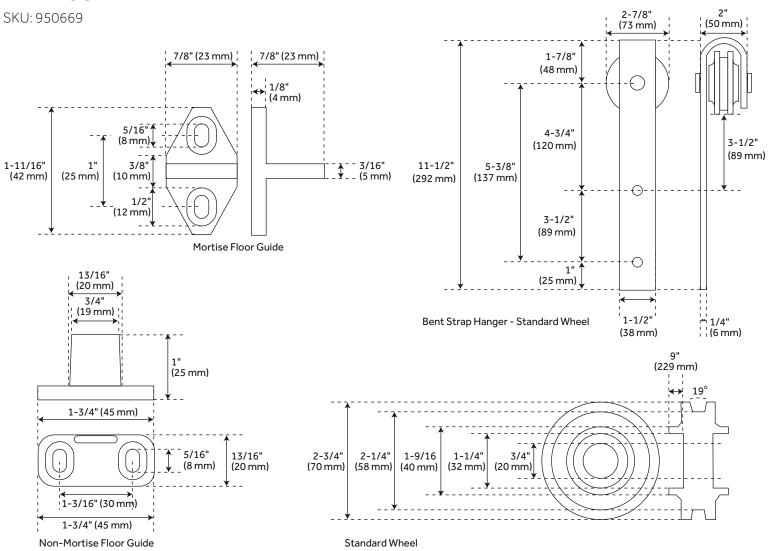
Code: 533056, 533057, 533058, 533059

 $All\ dimensions\ and\ specifications\ are\ nominal\ and\ may\ vary.\ Use\ actual\ products\ for\ accuracy\ in\ critical\ situations.$



96" HAL

BARN DOOR HARDWARE KIT



FEATURES

Material: Stainless Steel Design: Modern Length: 96" Height: 11-1/2"

Depth: 1-1/2"

Mounting Hardware Included: Yes Mounting Hardware Concealed: No

Weight Limit (Lbs): 220

PRODUCT IMAGE



PAGE 3

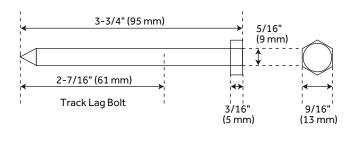
Code: 533056, 533057, 533058, 533059

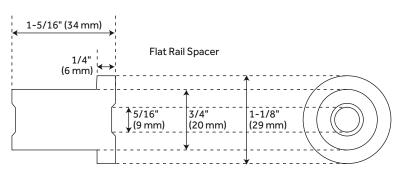
All dimensions and specifications are nominal and may vary. Use actual products for accuracy in critical situations.

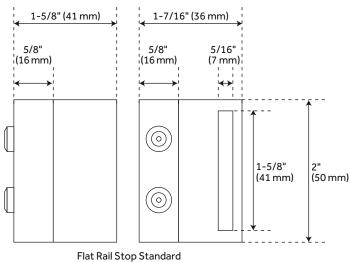


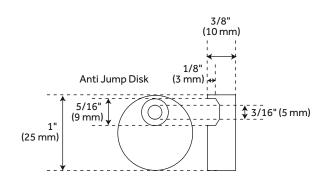
BARN DOOR HARDWARE KIT

SKU: 950669









FEATURES

Material: Stainless Steel

Design: Modern Length: 96" Height: 11-1/2" Depth: 1-1/2"

Mounting Hardware Included: Yes Mounting Hardware Concealed: No

Weight Limit (Lbs): 220

PRODUCT IMAGE



PAGE 4

Code: 533056, 533057, 533058, 533059

 $All \ dimensions \ and \ specifications \ are \ nominal \ and \ may \ vary. \ Use \ actual \ products \ for \ accuracy \ in \ critical \ situations.$

