GREYFIELD

PRESSURE BALANCE SHOWER VALVE TRIM

SKU: 948890



CONTENTS

| TRIM | PAGE 2 |
|-------|------------|
| VALVE | PAGE 3 |

FEATURES

Shape: Round Handle Type: Lever

Features: Pressure-Balanced Assembly Required: No Installation Type: Wall Metal Handle Metal Escutcheon

Extension Kit Available: ACF4001EXT

Optional Rough-in Valve

SIGNATURE HARDWARE Lifetime Warranty

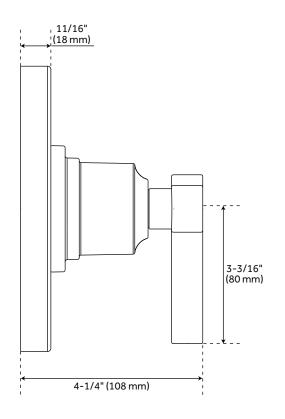
See website for detailed warranty information.

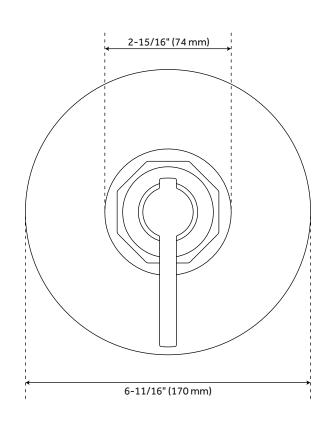
REVISED 01/15/2020

GREYFIELD

PRESSURE BALANCE SHOWER TRIM

SKU: 948890





FEATURES

Material: Brass Width: 6-11/16" Height: 6-11/16" Depth: 4-1/4" NPT Connection: 1/2"

CODES/STANDARDS

cUPC
ASME A112.18.1/CSA B125.1
ICC/ANSI A117.1 (when installed according to ADA standards)
Massachusetts Accepted

SIGNATURE HARDWARE LIFETIME WARRANTY

See website for warranty information



PAGE 2 Code: SHGF8010BN/SHGF8010CP/SHGF8010PN

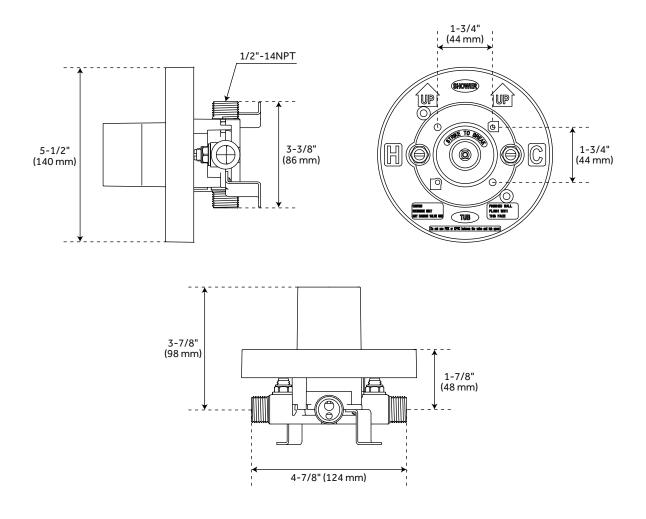
 $All \ dimensions \ and \ specifications \ are \ nominal \ and \ may \ vary. \ Use \ actual \ products \ for \ accuracy \ in \ critical \ situations.$



GREYFIELD

OPTIONAL PRESSURE BALANCE TUB AND SHOWER ROUGH IN VALVE

SKU: 948890



FEATURES

Pressure Balance Valve With
Integral Stops
One-Piece Cartridge Design For Ease
Of Maintenance
Back-To-Back Capability
Ceramic Disc Valve Cartridge
Cast Bronze Valve Body
Adjustable Temperature Limit Stop
Quick Remove Plaster Guard
Easy Mounting Brackets

CODES/STANDARDS

cUPC ASME A112.18.1/CSA B125.1 Massachusetts Accepted

SIGNATURE HARDWARE LIFETIME WARRANTY

See website for warranty information





 $All\ dimensions\ and\ specifications\ are\ nominal\ and\ may\ vary.\ Use\ actual\ products\ for\ accuracy\ in\ critical\ situations.$

PAGE 3 Code: SH4001