THERMOSTATIC SHOWER VALVE AND VOLUME CONTROL - LEVER HANDLES SKU: 948808



CONTENTS

VOLUME CONTROL	 PAGE 2
VOLUME CONTROL VALVE	 PAGE 3
THERMOSTATIC TRIM	 PAGE 4
THERMOSTATIC VALVE	 PAGE 5

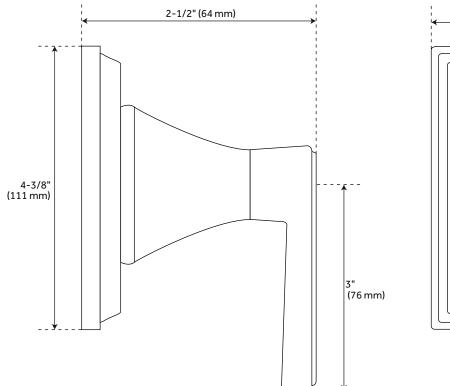
FEATURES

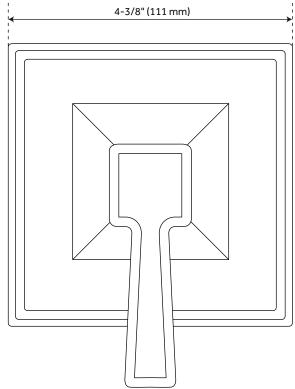
Material: Brass Handle Type: Lever Features: Thermostatic Assembly Required: No Design: Modern Installation Type: Wall Mount Metal Handles Mounting Hardware Included: Yes Temperature Outlet Factory Preset to 104 Degrees Fahrenheit Temperature Can Be Easily Adjusted Up and Down to User's Comfort Level Scald Guard Protection High Temperature Limit Stop Thermostatic Technology Keeps Shower Temperature Within 1 Degree Celsius Optional Rough-in Valves

REVISED 10/05/2020

IN-WALL SHOWER VOLUME CONTROL WITH LEVER HANDLE

SKU: 948808





FEATURES

Width: 4-3/8" Height: 4-3/8" Depth: 2-1/2"

CODES/STANDARDS

cUPC ASME A112.18.1/CSA B125.1 ICC/ANSI A117.1 (when installed according to ADA standards) Massachusetts Accepted

PRODUCT IMAGE





All dimensions and specifications are nominal and may vary. Use actual products for accuracy in critical situations.

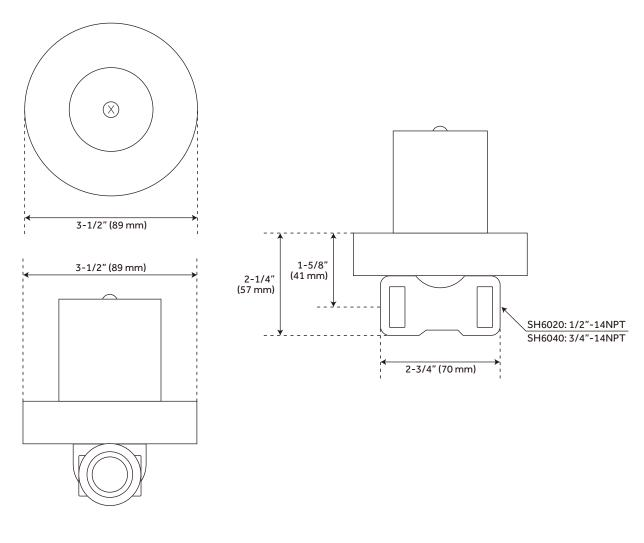
PAGE 2 Code: SHPC9007LH, SHPCVCLEV

SI SIGNATURE HARDWARE

See Website For Warranty Information www.signaturehardware.com/warranty

OPTIONAL VOLUME CONTROL VALVE WITH 1/2" -OR- 3/4" CONNECTION

SKU: 948808



FEATURES

Bronze Valve Body Ceramic Cartridge Recommended Valve Installation Depth 1-5/8" to 2-3/8"

CODES/STANDARDS

cUPC ASME A112.18.1/CSA B125.1 Massachusetts Accepted **PRODUCT IMAGE**





All dimensions and specifications are nominal and may vary. Use actual products for accuracy in critical situations.

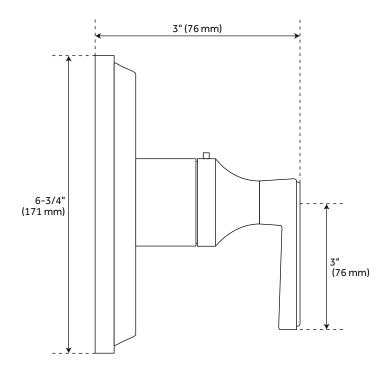
PAGE 3 Code: SH6020, SH6040

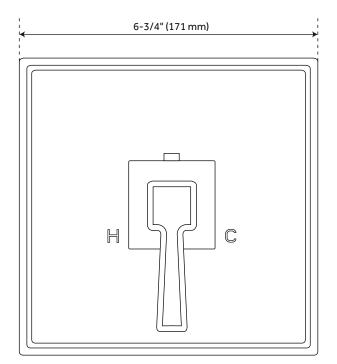
SI) SIGNATURE HARDWARE

See Website For Warranty Information www.signaturehardware.com/warranty

THERMOSTATIC SHOWER VALVE WITH LEVER HANDLE

SKU: 948808





FEATURES

Width: 6-3/4" Height: 6-3/4" Depth: 3"

CODES/STANDARDS

cUPC ASME A112.18.1/CSA B125.1 Massachusetts Accepted

PRODUCT IMAGE





All dimensions and specifications are nominal and may vary. Use actual products for accuracy in critical situations.

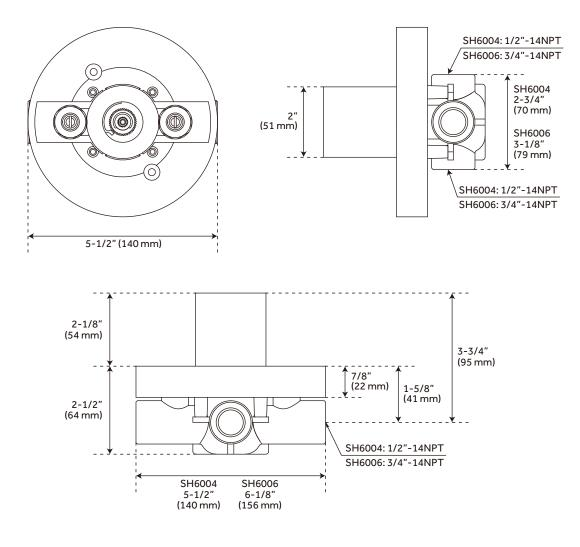
PAGE 4 Code: SHPC9009LH, SHPCTSTLEV

(ISI) SIGNATURE HARDWARE

See Website For Warranty Information www.signaturehardware.com/warranty

OPTIONAL THERMOSTATIC VALVE WITH 1/2" - OR- 3/4" CONNECTION

SKU: 948808



FEATURES

ISI

Bronze Valve Body Ceramic Cartridge Integral Water Stops and Check Valve Recommended Valve Installation Depth 1-5/8" to 2-3/8" Must Be Installed in Accordance With Provided Installation Instructions

CODES/STANDARDS

cUPC ASME A112.18.1/CSA B125.1 ASSE 1016 Type T Massachusetts Accepted

PRODUCT IMAGE





All dimensions and specifications are nominal and may vary. Use actual products for accuracy in critical situations.

PAGE 5 Code: SH6004, SH6006

SIGNATURE HARDWARE See W

See Website For Warranty Information www.signaturehardware.com/warranty