
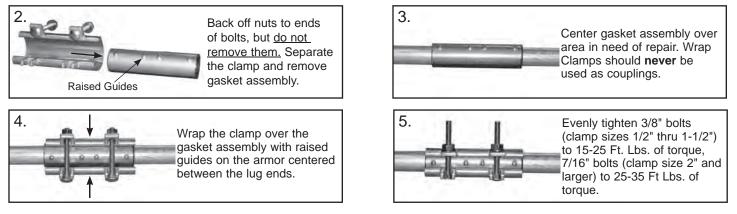
INSTALLATION PROCEDURE Ford Style FSC-R Single Armor Wrap Clamps

(See Other Side for FSC-R2 <u>Dual</u> Armor Wrap Clamps)

PREPARATIONS:



ASSEMBLY:




The Ford Meter Box Co., Inc. 775 Manchester Avenue, P.O. Box 443, Wabash, Indiana, USA 46992-0443 Telephone: 260-563-3171 FAX: 800-826-3487 Overseas FAX: 260-563-0167 http://www.fordmeterbox.com

FORM # 91711-99

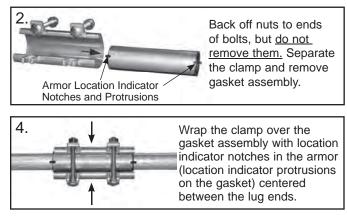
03/15

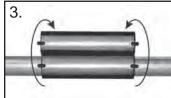
INSTALLATION PROCEDURE Ford Style FSC-R2 Dual Armor Wrap Clamps (See Other Side for FSC-R Single Armor Wrap Clamps)

PREPARATIONS:




ASSEMBLY:





Center gasket assembly over area in need of repair. Wrap Clamps should **never** be used as couplings.



Evenly tighten 3/8" bolts (clamp sizes 1/2" thru 1-1/2") to 15-25 Ft. Lbs. of torque, 7/16" bolts (clamp size 2" and larger) to 25-35 Ft Lbs. of torque.



The Ford Meter Box Co., Inc. 775 Manchester Avenue, P.O. Box 443, Wabash, Indiana, USA 46992-0443 Telephone: 260-563-3171 FAX: 800-826-3487 Overseas FAX: 260-563-0167 http://www.fordmeterbox.com