PRESSURE BALANCE

ROUGH-IN VALVE FOR SIMPLE SELECT TRIMS

SKU: 460073



CONTENTS

ROUGH-IN VALVE PAGE 2

FEATURES

Material: Bronze

Features: Pressure-Balanced

Dual Functionality Allows for One or Both Shower Features to Run at a Time

Pressure Balanced With Integral Stops

One-Piece Cartridge Design for Ease

of Maintenance

Back-to-Back Capability

Adjustable Temperature Limit Stop

Quick Remove Plaster Guard

Easy Mounting Brackets

Compatible With Greyfield, Hibiscus, Pendleton, Pinecrest, Provincetown and Vilamonte Simple Select Trims

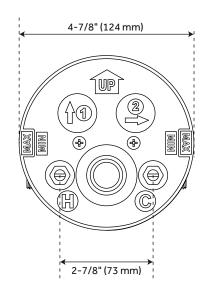
With Restrictor Installed, This Valve is Compliant With CALGreen and the California Plumbing Code

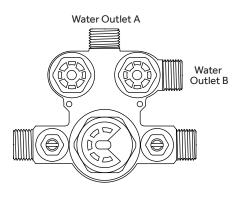
REVISED 03/11/2021

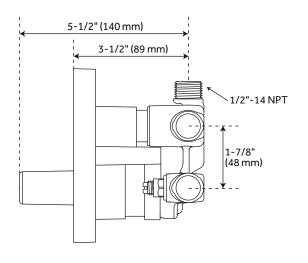
PRESSURE BALANCE

ROUGH-IN VALVE FOR SIMPLE SELECT TRIMS

SKU: 460073







STANDARD:

PRESSURE (psi)		20	40	60	80
Simultaneous (Both Valves Open)	TOTAL (gpm)	3.4	5	6.3	7.4
	Outlet A (gpm)	1.2	2.2	2.9	3.5
	Outlet B (gpm)	2.2	2.8	3.4	3.9
Separate (A or B Closed)	Outlet A (gpm)	2.5	3.9	4.8	5.5
	Outlet B (gpm)	2.5	3.9	4.8	5.5

WITH FLOW RESTRICTOR:

PRESSURE (psi)		20	40	60	80
Simultaneous (Both Valves Open)	TOTAL (gpm)	1.20	1.40	1.53	1.64
	Outlet A (gpm)	0.43	0.56	0.64	0.68
	Outlet B (gpm)	0.77	0.84	0.89	0.96
Separate (A or B Closed)	Outlet A (gpm)	1.17	1.38	1.49	1.59
	Outlet B (gpm)	1.16	1.39	1.49	1.60

FEATURES

Length: 4-7/8" Width: 4-3/8" Depth: 5-1/2"

Connection: 1/2"-14 NPT

CODES/STANDARDS

cUPC ASME A112.18.1/CSA B125.1 ASSE 1016 Type P Massachusetts Accepted

PRODUCT IMAGE





 $All \ dimensions \ and \ specifications \ are \ nominal \ and \ may \ vary. \ Use \ actual \ products \ for \ accuracy \ in \ critical \ situations.$

PAGE 2 Code: SH5001SSG

