DANAE

ACRYLIC FREESTANDING TUB

SKU: 948787



CONTENTS

62" TUB	 PAGE 2
66" TUB	 PAGE 3
70" TUB	 PAGE 4

FEATURES

Design: Modern Product Finish: White

Features: Integral Drain & Overflow

Overflow Hole: Yes

Integral Drain & Overflow : Yes

Shape: Oval
Material: Acrylic
Tap Deck: No
Drain Included: Yes
Faucet Included: No

Faucet Drillings: No Drillings Built-in Adjusters: Yes

Trim Kit Includes: Pop-Up Drain with Matching Drain Cover and Overflow Plate in your Choice of Color

Formed of Two Acrylic Sheets, the Air Between Acting

as Thermal Insulator

Insulation Option: Increases Heat Retention and Prevents Condensation Due to Water and Air

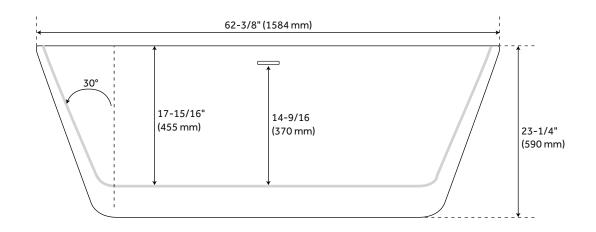
Temperature Fluctuations

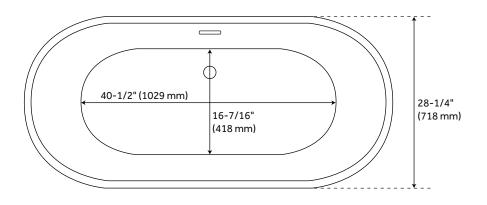
REVISED 03/05/2021

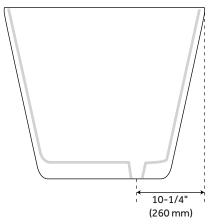
62" DANAE

ACRYLIC FREESTANDING TUB

SKU: 948787







FEATURES

Length: 62-3/8" Width: 28-1/4" Height: 23-1/4"

Tub Interior Length: 40-1/2"
Tub Interior Width: 16-7/16"
Water Depth To Overflow: 14-9/16
Water Depth to RIm: 17-15/16"

Water Capacity Without Overflow (Gallons): 70 Water Capacity With Overflow (Gallons): 62

Tub Weight Uncrated (lbs): 142 Tub Weight Crated (lbs): 232

PRODUCT IMAGE



 $All\ dimensions\ and\ specifications\ are\ nominal\ and\ may\ vary.\ Use\ actual\ products\ for\ accuracy\ in\ critical\ situations.$

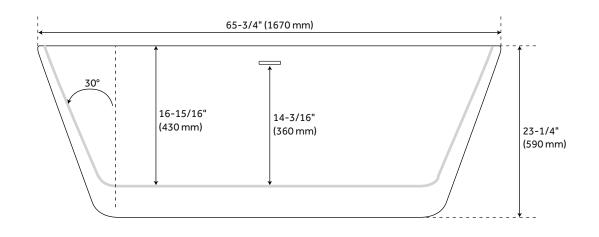
PAGE 2

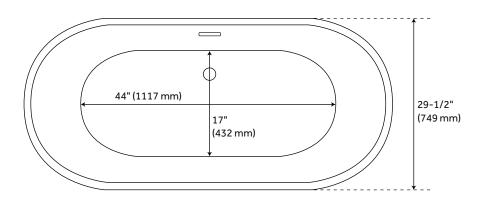


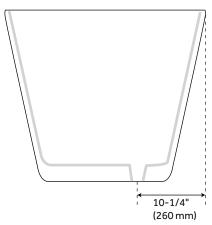
66" DANAE

ACRYLIC FREESTANDING TUB

SKU: 948787







FEATURES

Length: 65-3/4" Width: 29-1/2" Height: 23-1/4" Tub Interior Length: 44" Tub Interior Width: 17"

Water Depth to Overflow: 14-3/16" Water Depth to Rim: 16-15/16"

Water Capacity Without Overflow (Gallons): 73 Water Capacity With Overflow (Gallons): 65

Tub Weight Uncrated (lbs): 106 Tub Weight Crated (lbs): 196

PRODUCT IMAGE



 $All\ dimensions\ and\ specifications\ are\ nominal\ and\ may\ vary.\ Use\ actual\ products\ for\ accuracy\ in\ critical\ situations.$

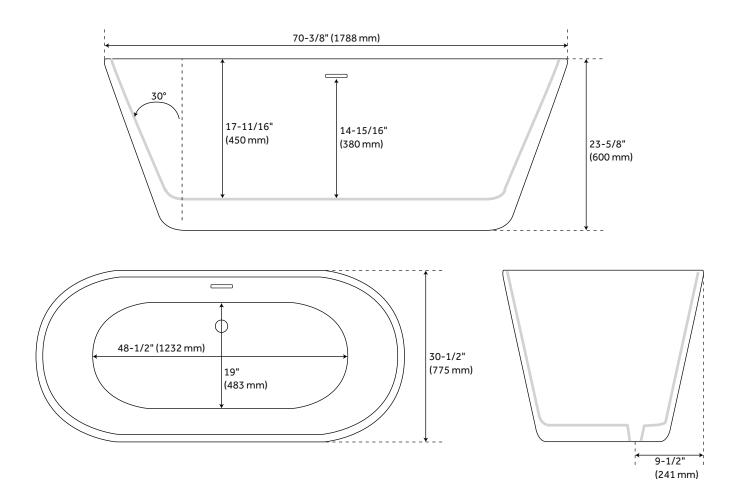
PAGE 3



70" DANAE

ACRYLIC FREESTANDING TUB

SKU: 948787



FEATURES

Length: 70-3/8" Width: 30-1/2" Height: 23-5/8"

Tub Interior Length: 48-1/2" Tub Interior Width: 19"

Water Depth to Overflow: 14-15/16" Water Depth to Rim: 17-11/16"

Water Capacity Without Overflow (Gallons): 78 Water Capacity WithOverflow (Gallons): 70

Tub Weight Uncrated (lbs): 109 Tub Weight Crated (lbs): 199

PRODUCT IMAGE



 $All\ dimensions\ and\ specifications\ are\ nominal\ and\ may\ vary.\ Use\ actual\ products\ for\ accuracy\ in\ critical\ situations.$

PAGE 4

