## CURVED SHOWER CURTAIN ROD SKU: 911700



### FEATURES

Rod may be shortened to desired length by trimming equal amounts from each end.
Packed in individual carton with two Shower Curtain Rod Swivel Flanges and installation materials.
Mounting hardware included.
For best fit, shower curtain should be 6" - 12" wider than shower rod.
To determine your rod size, measure straight across from wall to wall.
Curves in the rod and mounting brackets are already accounted for.

Choose from 48", 60", 66" and 72".

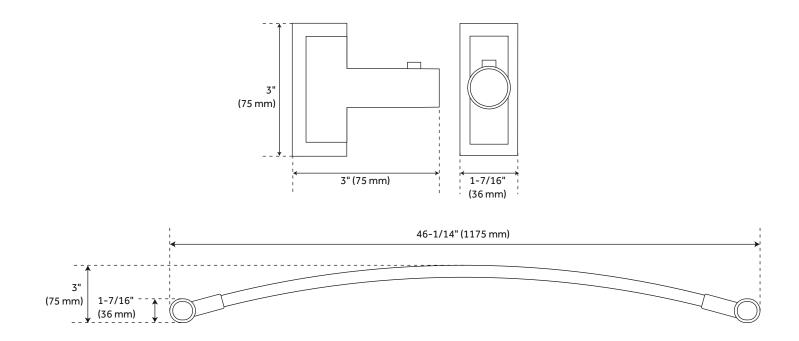
#### CONTENTS

48" ROD	 PAGE 2
60" ROD	 PAGE 3
66" ROD	 PAGE 4
72" ROD	 PAGE 5

REVISED 06/14/2021

### CURVED SHOWER CURTAIN ROD

SKU: 911700-48, 466753, 466754, 466755, 466756, 466757



#### FEATURES

Shower Rod Diameter: 1" Shower Rod Length: 46-1/4" Flange Length: 3" Flanges Width: 1-3/4" Flange Height: 2-1/4" Shower Rod Curves: 20° **PRODUCT IMAGE** 



All dimensions and specifications are nominal and may vary. Use actual products for accuracy in critical situations.

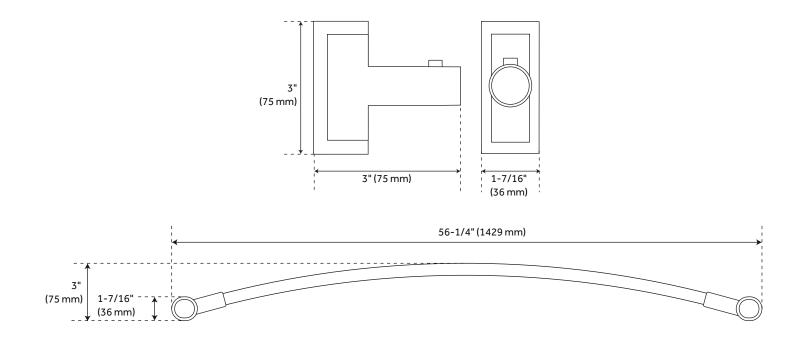
PAGE 2 Code: SH555005

**ISI**) SIGNATURE HARDWARE

See Website For Warranty Information www.signaturehardware.com/warranty

## CURVED SHOWER CURTAIN ROD

SKU: 911700-60, 466758, 466759, 466760, 466761, 466762



#### **FEATURES**

Shower Rod Diameter: 1" Shower Rod Length: 56-1/4" Flange Length: 3" Flanges Width: 1-3/4" Flange Height: 2-1/4" Shower Rod Curves: 22°

**PRODUCT IMAGE** 



PAGE 3

All dimensions and specifications are nominal and may vary. Use actual products for accuracy in critical situations.

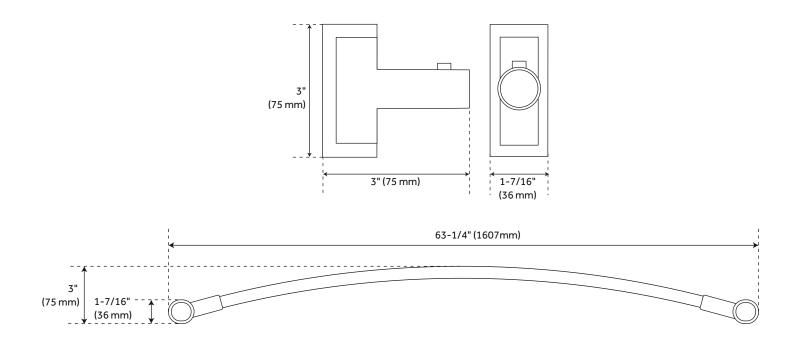
Code: SH555006



See Website For Warranty Information www.signaturehardware.com/warranty

## CURVED SHOWER CURTAIN ROD

SKU: 911700-66, 466763, 466764, 466765, 466766, 466767



#### FEATURES

Shower Rod Diameter: 1" Shower Rod Length: 63-1/4" Flange Length: 3" Flanges Width: 1-3/4" Flange Height: 2-1/4" Shower Rod Curves: 22° **PRODUCT IMAGE** 



All dimensions and specifications are nominal and may vary. Use actual products for accuracy in critical situations.

PAGE 4

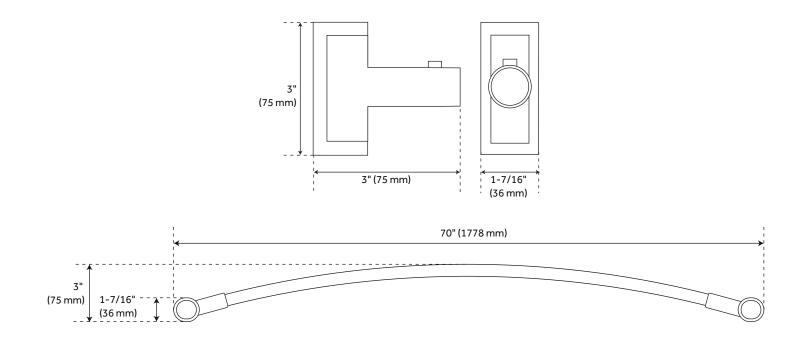
Code: SH555007

SI SIGNATURE HARDWARE

See Website For Warranty Information www.signaturehardware.com/warranty

### CURVED SHOWER CURTAIN ROD

SKU: 911700-72, 466768, 466769, 466770, 466771, 466772



#### FEATURES

Shower Rod Diameter: 1" Shower Rod Length: 70" Flange Length: 3" Flanges Width: 1-3/4" Flange Height: 2-1/4" Shower Rod Curves: 22° **PRODUCT IMAGE** 



PAGE 5

All dimensions and specifications are nominal and may vary. Use actual products for accuracy in critical situations.

Code: SH555008

**ISI)** SIGNATURE HARDWARE

See Website For Warranty Information www.signaturehardware.com/warranty