66" PAIGE COPPER DOUBLE-SLIPPER TUB

SKU: 906215-66

Code: SH474250, SH480042, SH474246, SH474245, SH474244



CSA B45.12/IAPMO Z402 Massachusetts Accepted



FEATURES

Design: Industrial

Product Finish: Antique Copper Patina

Material: Copper Length: 66" Width: 32" Height: 31-1/2"

Water Depth To Overflow: 15" Exterior Treatment: Hammered Interior Treatment: Hammered Metal Gauge/Thickness: 16 Gauge

Faucet Included: No

Shape: Oval

Water Depth to Rim: 17-1/2"

Tub Overflow: Yes Tub Material: Copper Tub Interior Length: 47" Tub Interior Width: 21"

Tap Deck: No

Faucet Drillings: No Drillings Tub Weight Uncrated (lbs): 106 Tub Weight Crated (lbs): 216

66" PAIGE COPPER DOUBLE-SLIPPER TUB

SKU: 906215-66

Code: SH474250, SH480042, SH474246, SH474245, SH474244



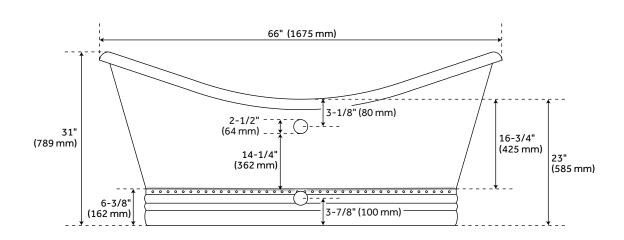
ADDITIONAL FEATURES

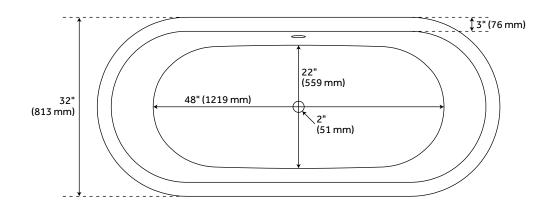
- Lacquered finish.
- Copper tubs are handmade and therefore unique. Expect slight variations in finish and dimensions (± 1").
- Overflow Drain will include: Extended Pop-Up Drain with Swivel Head, a Daisy Wheel overflow, which remain open to allow water into the drain.
- To keep the tub in premium condition, it is recommended to not use anything abrasive for bathing or cleaning, including products like Epsom salts, bristle brushes, and harsh soaps.
- Optional Quick Connect Drop-In Drain Kit Includes:
 - Floor Plate, 1-1/2" PVC Pipe, 2" x 1-1/2" Trap Adapters, 1 Brass Threaded, 1 Brass Unthreaded Tailpiece and Plug.
 - Installs above your subfloor, but underneath your cement floor or tile, so you do not need access below the fixture.

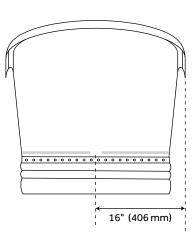
REVISED 11/28/2023

66" PAIGE COPPER DOUBLE SLIPPER TUB

SKU: 906215-66







All dimensions and specifications are nominal and may vary. Use actual products for accuracy in critical situations.