## PROVINCETOWN

### SIMPLE SELECT 2-WAY PRESSURE BALANCE SHOWER VALVE

SKU: 948975



#### **CONTENTS**

TRIM	 PAGE 2
ROUGH-IN VALVE .	 PAGE 3

#### **FEATURES**

Shape: Round

Features: Pressure-Balanced

Assembly Required: No

Installation Type: Wall Mount

Diverter Included: Yes

Diverter Outlets: 2

Dual Functionality Allows For One or Both Shower Features to Run at a Time

#### Optional Rough-In Valve:

Pressure Balanced With Integral Stops

One-Piece Cartridge Design For Ease

of Maintenance

Back-to-Back Capability

Adjustable Temperature Limit Stop

Quick Remove Plaster Guard

Easy Mounting Brackets

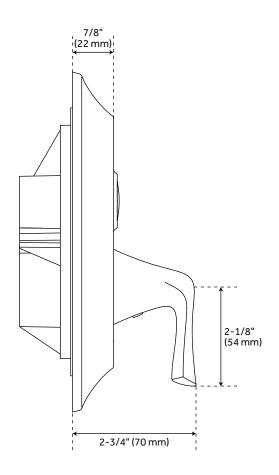
With Restrictor Installed, This Valve is Compliant With CALGreen and the California Plumbing Code

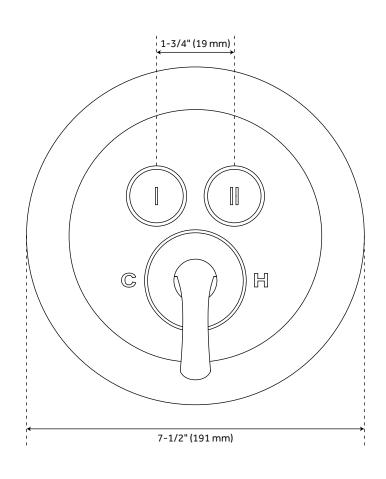


# PROVINCETOWN

### SIMPLE SELECT 2-WAY PRESSURE BALANCE SHOWER VALVE TRIM

SKU: 948975





#### **FEATURES**

Material: Brass Diameter: 7-1/2" Depth: 2-3/4"

Connection: 1/2"-14 NPT

#### **CODES/STANDARDS**

cUPC ASME A112.18.1/CSA B125.1 ICC/ANSI A117.1 (when installed according to ADA standards) Massachusetts Accepted

#### **PRODUCT IMAGE**





All dimensions and specifications are nominal and may vary. Use actual products for accuracy in critical situations.

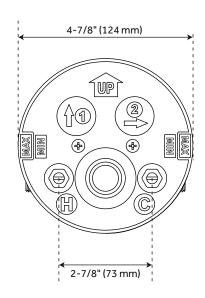
PAGE 2 Code: SHPR8040Z

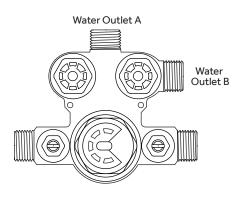


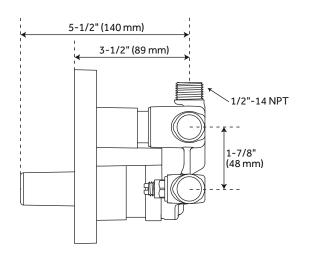
# PROVINCETOWN

### OPTIONAL PRESSURE BALANCE ROUGH-IN VALVE

SKU: 948975







#### STANDARD:

O I / ( I D / ( I D )					
Pressure (psi)		20	40	60	80
Simultaneous (Both Valves Open)	Total (gpm)	3.4	5	6.3	7.4
	Outlet A (gpm)	1.2	2.2	2.9	3.5
	Outlet B (gpm)	2.2	2.8	3.4	3.9
Separate (A or B Closed)	Outlet A (gpm)	2.5	3.9	4.8	5.5
	Outlet B (gpm)	2.5	3.9	4.8	5.5

#### WITH FLOW RESTRICTOR:

Pressure (psi)		20	40	60	80	
Simultaneous (Both Valves Open)	Total (gpm)	1.20	1.40	1.53	1.64	
	Outlet A (gpm)	0.43	0.56	0.64	0.68	
	Outlet B (gpm)	0.77	0.84	0.89	0.96	
Separate (A or B Closed)	Outlet A (gpm)	1.17	1.38	1.49	1.59	
	Outlet B (gpm)	1.16	1.39	1.49	1.60	

#### **FEATURES**

Length: 4-7/8" Width: 4-3/8" Depth: 5-1/2"

Connection: 1/2"-14 NPT

#### **CODES/STANDARDS**

cUPC ASME A112.18.1/CSA B125.1 ASSE 1016 Type P Massachusetts Accepted

#### **PRODUCT IMAGE**





 $All\ dimensions\ and\ specifications\ are\ nominal\ and\ may\ vary.\ Use\ actual\ products\ for\ accuracy\ in\ critical\ situations.$ 

PAGE 3 Code: SH5001SSG

