72" LENA

CAST IRON CLAWFOOT TUB - MONARCH IMPERIAL FEET - SLATE BLUE

SKU: 931047



CONTENTS

72" TUB PAGE 2

FEATURES

Design: Traditional Product Finish: Slate Blue Overflow Hole: Yes Shape: Oval

Shape: Oval Material: Cast Iron

Exterior Treatment: Hand-Smoothed

Painted White

Interior Treatment: White Porcelain Enamel

Feet Type: Imperial Feet Material: Cast Iron

Tap Deck: No

Drain Included: Optional Drain Placement: Offset Faucet Included: No

Faucet Drillings: Roll Top - No Drillings Overflow Option: Includes Extended Pop-Up

Drain with Swivel Head

Choose a Standard or Daisy Wheel Overflow, Which Remain Open to Allow Water Into the Drain, or the Press-and-Seal Overflow, Which Can be Closed for

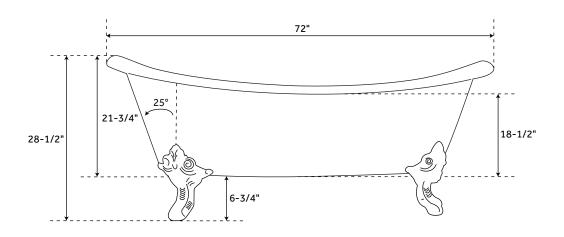
Additional Water Depth

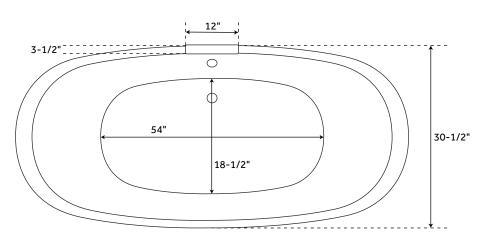
REVISED 06/12/2020

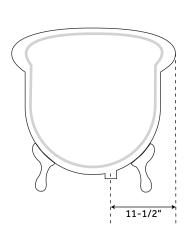
72" LENA

CAST IRON CLAWFOOT TUB - MONARCH IMPERIAL FEET - SLATE BLUE

SKU: 931047







FEATURES

Width: 30-1/2"
Height: 28-1/2"
Tub Interior Length: 54"
Tub Interior Width: 18-1/2"
Water Depth To Rim: 18-1/2"
Water Depth To Overflow: 14-1/4"
Tub Slope: 25°
Water Capacity (Gallons): 54
Tub Weight Uncrated (lbs): 411
Tub Weight Crated (lbs): 521

CODES/STANDARDS

cICC-ES PMG ASME A112.19.1/CSA B45.2



PRODUCT IMAGE



 $All \ dimensions \ and \ specifications \ are \ nominal \ and \ may \ vary. \ Use \ actual \ products \ for \ accuracy \ in \ critical \ situations.$

PAGE 2 Code: 517334

