LENTZ PRESSURE BALANCE SHOWER SYSTEM WITH KNOB HANDLES

SKU: 953085-K

Code: SHLZ8010LH, SHLZKNOB, SHRSB820RG, SHRSA123, SH4001



FEATURES

Features: Pressure-Balanced

Material: Brass

Assembly Required: No

Shape: Round Handle Type: Knob

Installation Type: Wall Mount Shower Head Installation Type: Wall

Shower Head Diameter: 8" Shower Head Material: ABS

Shower Head Spray: Single Function

Shower Arm Included: Yes Shower Head IPS: 1/2" Shower Head Swivel: Yes Valve Trim Width: 6-3/4" Valve Trim Height: 6-3/4"

Shower Head Flow Rate: 1.8 gpm (6.8 L/min) @ 80 psi

WaterSense



LENTZ PRESSURE BALANCE SHOWER SYSTEM WITH KNOB HANDLES

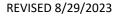
SKU: 953085-K

Code: SHLZ8010LH, SHLZKNOB, SHRSB820RG, SHRSA123, SH4001

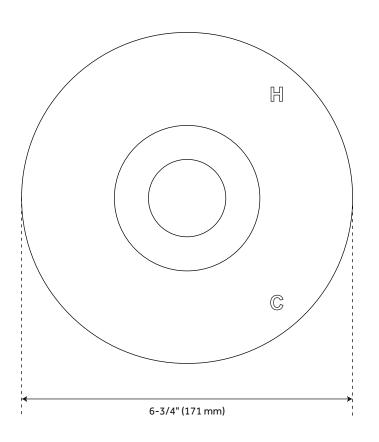


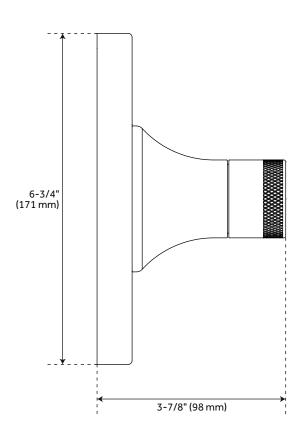
ADDITIONAL FEATURES

- All dimensions are (± 1/2").
- Metal handle.
- Single function shower head (full spray).
- Easy clean rubber nozzles.
- Brass ball-joint.
- Brass constructed shower arm.
- Optional Rough-in Valve:
 - Pressure balance valve with integral stops.
 - One-piece cartridge design for ease of maintenance.
 - · Back-to-back capability.
 - · Ceramic disc valve cartridge.
 - Cast bronze valve body.
 - · Adjustable temperature limit stop.
 - Quick remove plaster guard.
 - Easy mounting brackets.

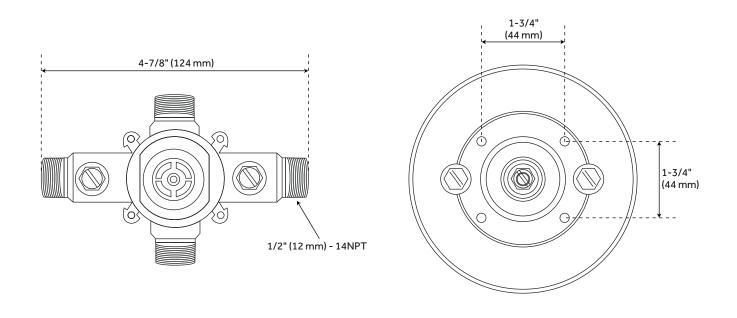


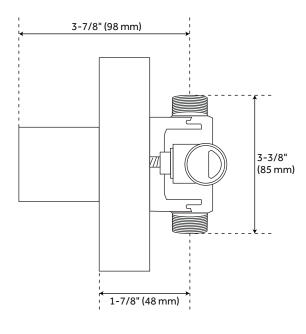
LENTZ PRESSURE BALANCE SHOWER VALVE TRIM



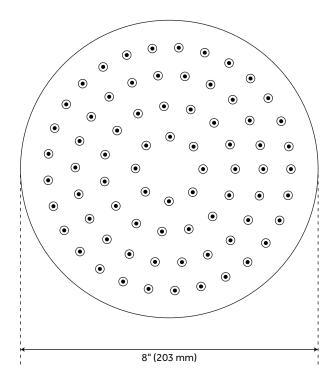


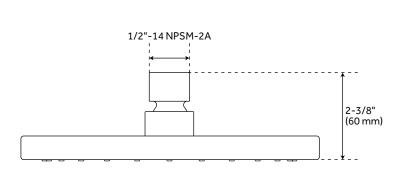
LENTZ OPTIONAL PRESSURE BALANCE SHOWER ROUGH-IN VALVE





LENTZ RAINFALL SHOWER HEAD





WALL-MOUNT SHOWER ARM

