
GUNTHER PRESSURE BALANCE SHOWER SET WITH HAND SHOWER AND WALL BRACKET

SKU: 953362



CODES/STANDARDS ASME A112.18.1/CSA B125.1

FEATURES

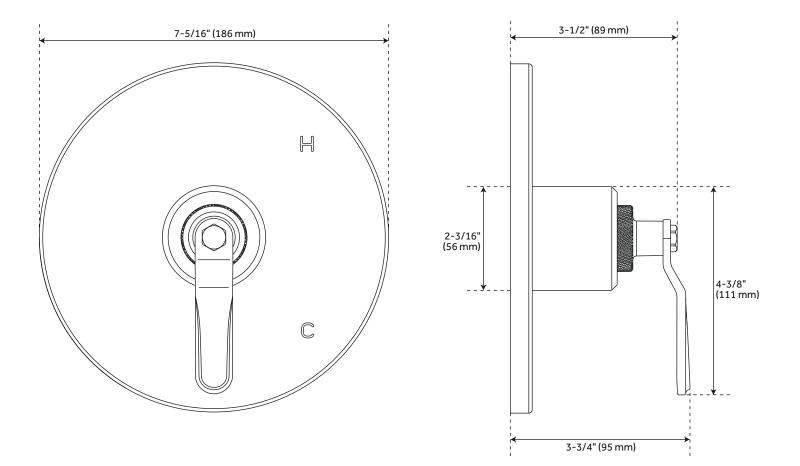
Features: Pressure Balanced; Hand Shower Included **Design: Industrial** Material: Brass Assembly Required: No Shape: Round Handle Type: Lever Shower Head Installation Type: Wall Number of Shower Heads: 1 Shower Head Diameter: 8" Shower Head Material: Brass Shower Head Spray: Rainfall Shower Arm Included: Yes Shower Arm Extension: 12" Shower Arm Height: 1-9/16" Shower Head IPS: 1-1/2" Shower Head Swivel: Yes Tub Filler Spout Reach: 5" Slide Bar Length: 28" Hand Shower Length: 7-1/4" Hand Shower Hose Length: 60" Hand Shower Material: ABS Hand Shower Flow Rate: 1.8 gpm (6.8 l/min) @ 80 psi Water Connection Included: Yes **Diverter Included: Yes Diverter Outlets: 3** Shower Head Flow Rate: 1.8 gpm (6.8 l/min) @ 80 psi

> Code: REVISED 10/13/2021

See Website For Warranty Information signaturehardware.com/warranty

GUNTHER PRESSURE BALANCE SHOWER VALVE TRIM

SKU: 953362



All dimensions and specifications are nominal and may vary. Use actual products for accuracy in critical situations.

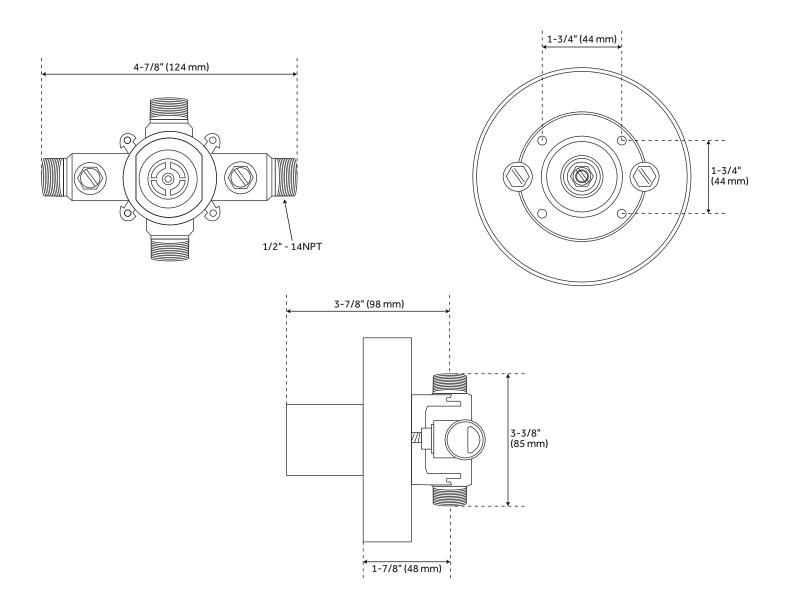
Code: SHGU8010

(ISI) SIGNATURE HARDWARE

See Website For Warranty Information signaturehardware.com/warranty

GUNTHER OPTIONAL ROUGH-IN VALVE FOR PRESSURE BALANCE VALVE TRIM

SKU: 953362



All dimensions and specifications are nominal and may vary. Use actual products for accuracy in critical situations.

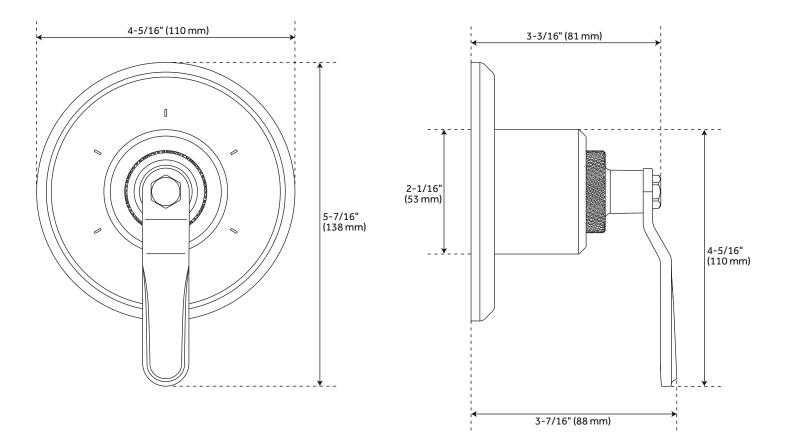
Code: SH4001



See Website For Warranty Information signaturehardware.com/warranty

GUNTHER IN-WALL SHOWER DIVERTER TRIM

SKU: 953362



All dimensions and specifications are nominal and may vary. Use actual products for accuracy in critical situations.

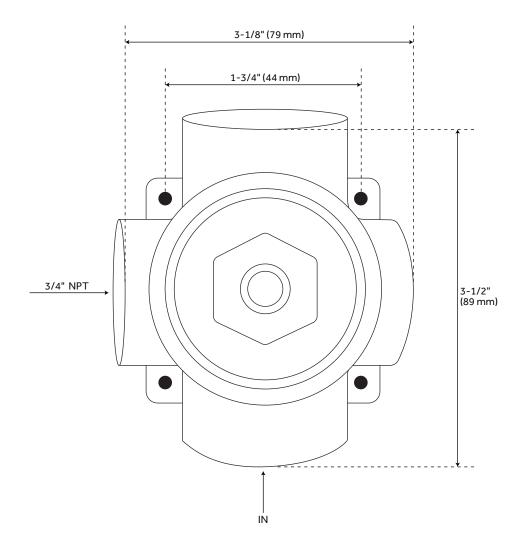
Code: SHGU9005

(ISI) SIGNATURE HARDWARE

See Website For Warranty Information signaturehardware.com/warranty

GUNTHER OPTIONAL ROUGH-IN VALVE FOR DIVERTER VALVE TRIM

SKU: 953362



All dimensions and specifications are nominal and may vary. Use actual products for accuracy in critical situations.

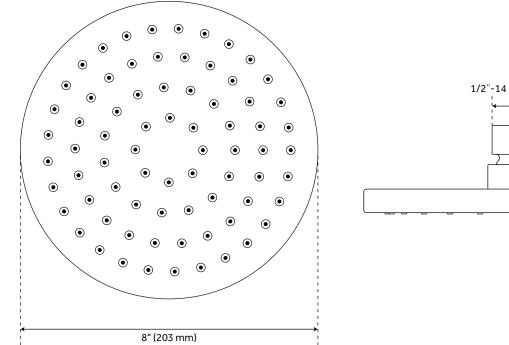
Code: SH6103

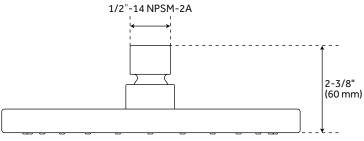


See Website For Warranty Information signaturehardware.com/warranty

GUNTHER WALL-MOUNT SHOWER HEAD

SKU: 953362





All dimensions and specifications are nominal and may vary. Use actual products for accuracy in critical situations.

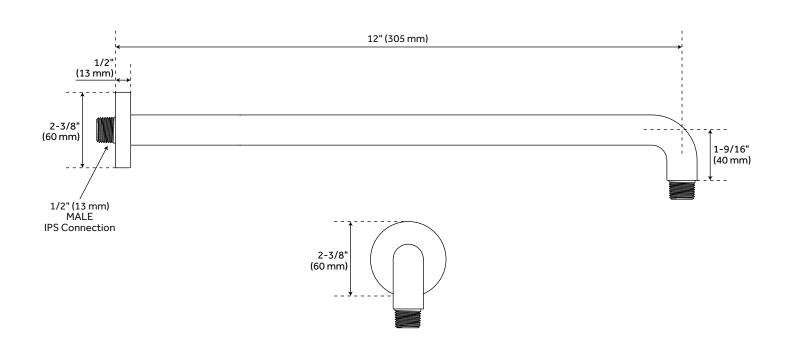
Code: SHRSB820RG



See Website For Warranty Information signaturehardware.com/warranty

GUNTHER WALL-MOUNT SHOWER ARM

SKU: 953362



All dimensions and specifications are nominal and may vary. Use actual products for accuracy in critical situations.

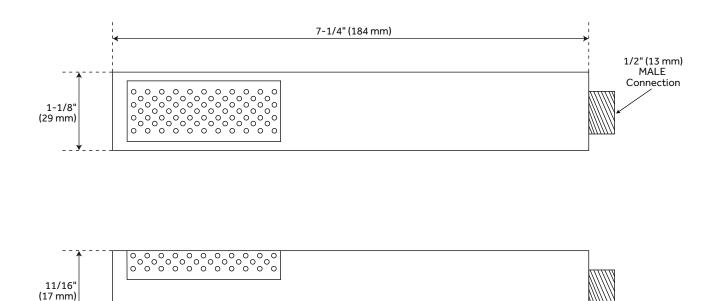
Code: SHRSA120



See Website For Warranty Information signaturehardware.com/warranty

GUNTHER HAND SHOWER

SKU: 953362



All dimensions and specifications are nominal and may vary. Use actual products for accuracy in critical situations.

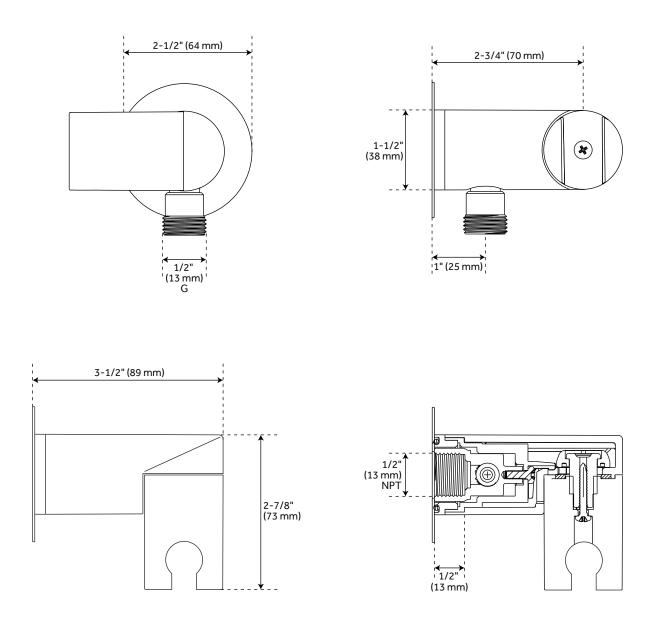
Code: SHHS4150G



See Website For Warranty Information signaturehardware.com/warranty

GUNTHER SWIVEL WATER SUPPLY ELBOW & BRACKET FOR HAND SHOWER

SKU: 953362



All dimensions and specifications are nominal and may vary. Use actual products for accuracy in critical situations.

SIGNATURE HARDWARE

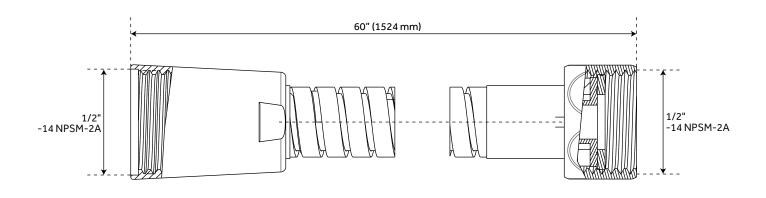
(ISI)

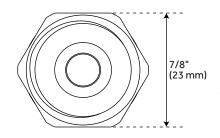
Code: SHWES2050

See Website For Warranty Information signaturehardware.com/warranty

GUNTHER HAND SHOWER HOSE

SKU: 953362





All dimensions and specifications are nominal and may vary. Use actual products for accuracy in critical situations.

Code: SHH1010

SIGNATURE HARDWARE

See Website For Warranty Information signaturehardware.com/warranty