GOOSENECK

SHOWER CONVERSION KIT WITH HANDSHOWER

SKU: 953099



CONTENTS

SHOWER RING	 PAGE 2
HAND SHOWER	 PAGE 3
TUB FAUCET	 PAGE 4
SHOWER HEAD	 PAGE 5
RISER PIPE	 PAGE 6
RISER HOLDER	 PAGE 7

FEATURES

Handle Type: Porcelain Lever Assembly Required: Yes

Showerhead Flow Rate: 1.8 gpm (6.8 L/min) @ 80psi

Shower Head Swivel: Yes Hand Shower Material: Porcelain Handshower Style: Telephone

Diverter Outlets: 3

Ceramic Disc Cartridges: Yes

SIGNATURE HARDWARE Lifetime Warranty

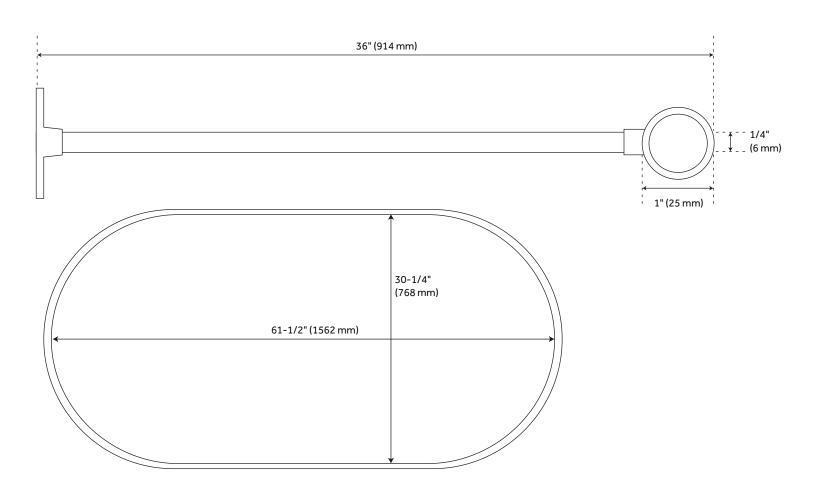
See website for detailed warranty information.

REVISED 10/11/2021

SHOWER ROD

OVAL SOLID BRASS SHOWER CURTAIN ROD

SKU: 953099



FEATURES

Metal Thickness: .6mm Includes three 5/8" OD x 36" ceiling supports

Length: 61-1/2" Width: 30-1/4" Height: up to 37-1/4"

Ceiling supports can be cut to length.

Material: Brass

Installation Type: Ceiling

PRODUCT IMAGE



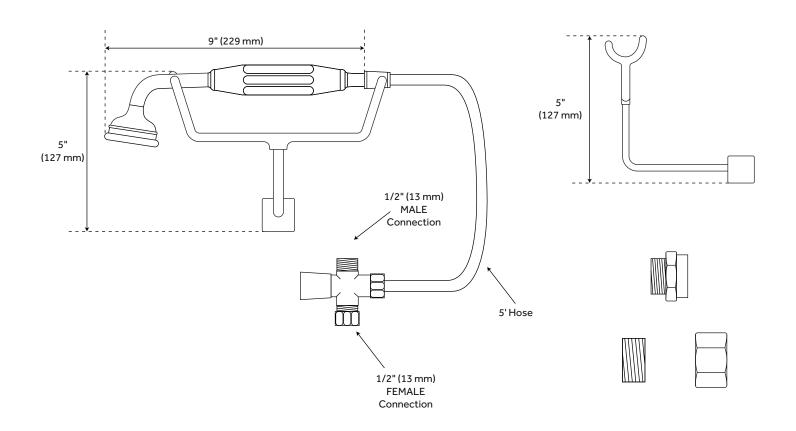
PAGE 2



HAND-HELD

SHOWER CONVERSION KIT

SKU: 953099



FEATURES

Material: Brass Features: Hand Shower Included Assembly Required: No Hand Shower Hose Length: 60" Flow Rate: 1.8 GPM @ 80 psi

PRODUCT IMAGE



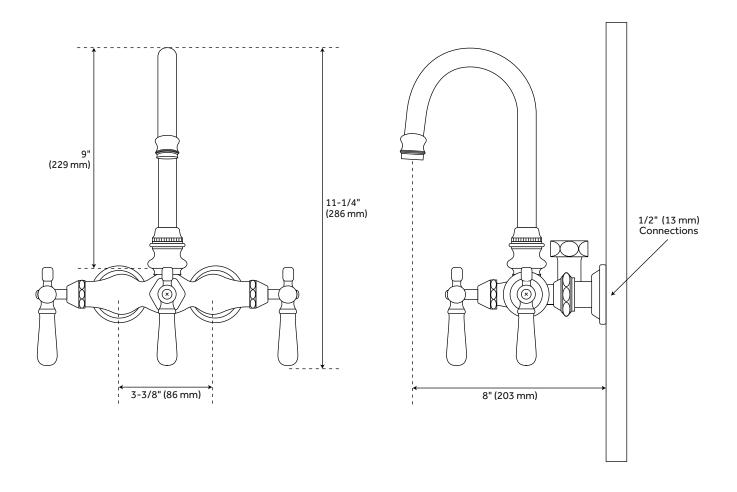
PAGE 3



GOOSENECK

LEG TUB DIVERTER VALVE

SKU: 953099



FEATURES

CODES/STANDARDS

cUPC ASME A112.18.1/CSA B125.1

PRODUCT IMAGE



PAGE 4

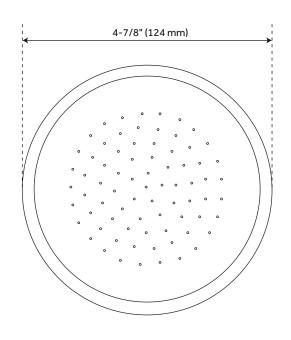


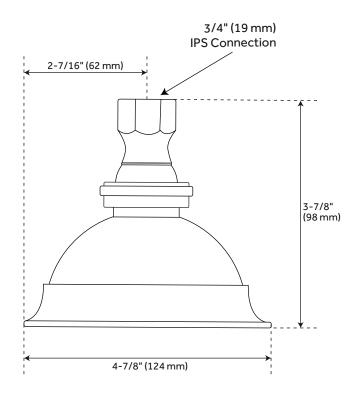


WINDOM

WATERING CAN SHOWER HEAD

SKU: 953099





FEATURES

Height: 3-7/8" Shower Head Diameter: 4-7/8" Shower Head IPS: 1/2" Flow Rate: 1.8 GPM @ 80 psi

CODES/STANDARDS

cUPC ASME A112.18.1/CSA B125.1

PRODUCT IMAGE





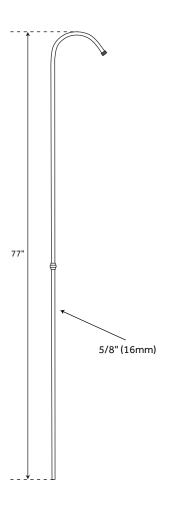
PAGE 5



RISER PIPE

5/8" OD X 77" HIGH SHOWER RISER PIPE

SKU: 953099



FEATURES

Height: 77"

OD Diameter: 5/8"
IPS: 1/2"

Can be Cut to Length
Material: Brass

Can be Cut to Length



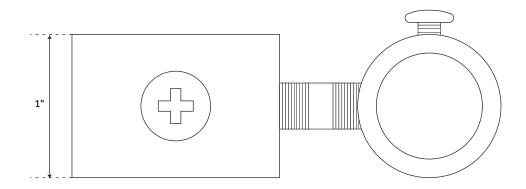
PAGE 6



ADJUSTABLE

DOUBLE RINGLET RISER HOLDER

SKU: 953099



FEATURES

1" Diameter Shower Rod: 3/8" IPS (5/8" OD) Riser Piping 1" Diameter Shower Rod 1/2" IPS (3/4" OD) Riser Piping Material: Brass

PRODUCT IMAGE



PAGE 7

