



# Undermount single-bowl farmhouse workstation sink K-28874

#### **Features**

- Fits minimum 36" (914 mm) apron sink base cabinet.
- Single large bowl.
- 9" (229 mm) depth provides generous workspace.
- Self-Trimming® apron overlaps cabinet face for easy installation and beautiful results.
- Basin slopes toward drain to minimize water pooling.
- Offset drain increases workspace in the sink and storage space underneath.
- No faucet holes; requires wall- or counter-mount faucet.
- Integrated knife holder provides a convenient spot to dry or place your kitchen knives during food preparation.
- Custom-designed grated rack rests on sink bevel and functions as a drying rack or convenient shelf for rinsing and defrosting.
- Handcrafted walnut cutting board locks securely into rack for effortless cutting and chopping of ingredients.
- Box includes: Sink, walnut cutting board, knife holder, drying rack, cutout template, installation hardware.
- Sink strainer sold separately.

### Material

- KOHLER® enameled cast iron.
- Acid-resistant enamel finish.

#### Installation

- For 36" (914 mm) apron-front cabinetry.
- Undermount.

## **Recommended Products/Accessories**

K-8801 Sink drain and strainer with tailpiece

K-8799 Sink drain and strainer basket

K-23726 Drain treatment

K-23725 Cast iron cleaner

K-6239 Colander with Cutting Board

K-6255 Right-Bowl Sink Rack

K-6237 Left-Bowl Sink Rack

## **Optional Products/Accessories**

K-11352 Disposal Flange with Stopper K-9000 P-Trap

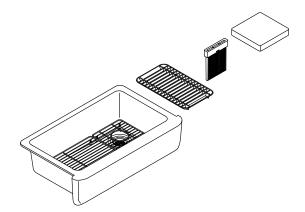
## **Included Components**

Additional Components:

28875

28878

28879



# Codes/Standards ASME A112.19.1/CSA B45.2

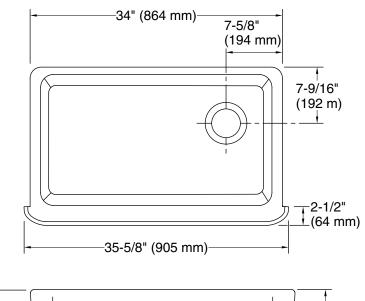
# KOHLER® Enameled Cast Iron Kitchen Sink Lifetime Limited Warranty

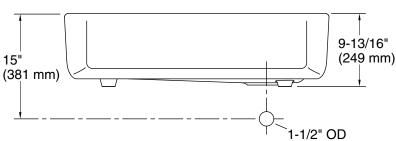
See website for detailed warranty information.

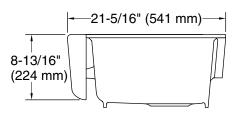




# Undermount single-bowl farmhouse workstation sink K-28874







### **Technical Information**

All product dimensions are nominal.

Bowl configuration: Single
Installation: Undermount
Min. base cabinet 36" (914 mm)

width:

Bowl area (Only): Length: 30-1/4" (769 mm)

Width: 15-13/16" (402 mm) Bowl depth: 9" (229 mm) Water depth: 9" (229 mm)

Drain hole: 3-7/8" (98 mm)

Template: Undermount, 1398641-7, required,

included

Cabinet, 1157001, required, included

#### **Notes**

Install this product according to the installation instructions.

