#### 33" BRUMFIELD FIRECLAY FARMHOUSE SINK - WHITE

SKU: 941321-33

CODE:SHFBR1B3319A,SHG3115



CODES/STANDARDS
ASME A112.19.2/CSA B45.1
Massachusetts Accepted



#### **FEATURES**

Length: 33-5/16" Width: 18-5/8" Height: 10-1/8"

Sink Shape: Rectangle Number of Basins: 1

Sink Installation: Farmhouse

Product Color: White

Faucet Centers: No Faucet Hole


Basin Length: 31-5/8"
Basin Width: 17-3/16"
Basin Depth: 8-15/16"
Fits Drain Hole Size: 3-9/16"
Exterior Treatment: Smooth
Interior Treatment: Smooth
Drain Included: Optional
Faucet Included: No
Sink Material: Fireclay
Basin Configuration: Single
Apron Design: Smooth
Water Depth to Rim: 9-1/8"
Apron Front Rim Thickness: 7/16"

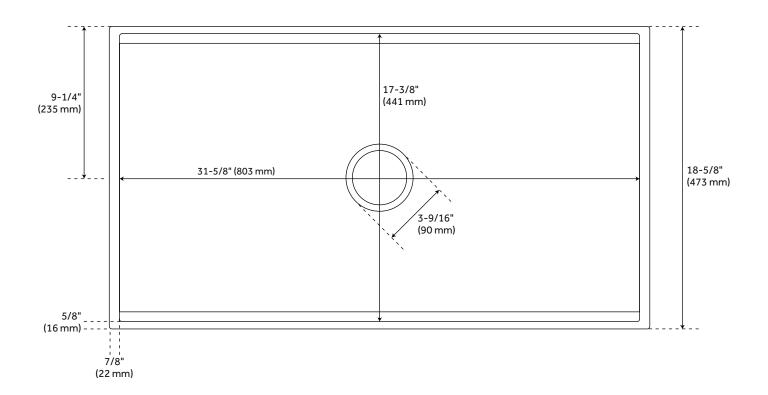
Code: REVISED 4/13/2022

### 33" BRUMFIELD FIRECLAY FARMHOUSE SINK - WHITE

SKU: 941321-33

SHFBR1B3319A,SHG3115

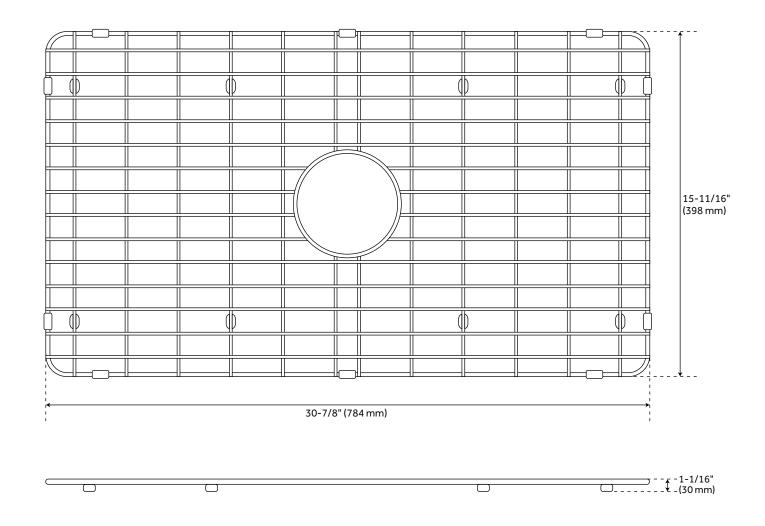




# OPTIONAL GRID FOR 33" BRUMFIELD FIRECLAY FARMHOUSE SINK

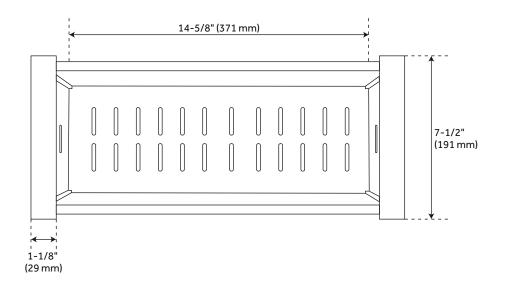
SKU: 941321-33

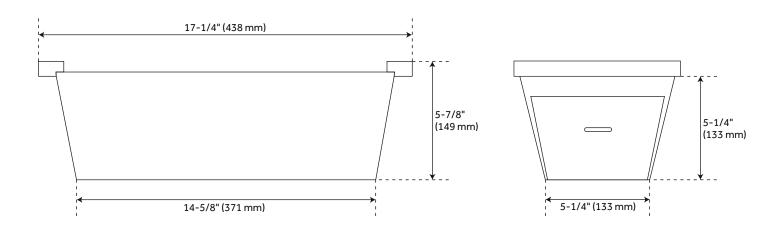
SHG3115



# OPTIONAL METAL COLANDER FOR BRUMFIELD FIRECLAY FARMHOUSE SINK

SKU: 941321-33





## OPTIONAL WOOD CUTTING BOARD FOR BRUMFIELD FIRECLAY FARMHOUSE SINK

SKU: 941321-33

