


ElectriFLEX LD[™] (Light Duty) Commercial Lowboy Electric Water Heater



Photo is of LE120L3-3



Bradford White ElectriFLEX LD[™] Lowboy Electric Models Feature:

- Applications Lowboy models are ideal for installations where space is minimal and are perfect for tight installations such as a closet or under a counter.
- Fully Automatic Thermostat Controls—Fast acting surface-mount thermostats with a maximum setpoint of 175°F (79°C) and a high limit energy cut-off (manual reset) for safety.
- Direct Heat Transfer With Immersed Elements Transfers heat directly and efficiently to the water. Screw-in style.
- Factory-Installed Hydrojet® Total Performance System Sediment build-up reducing device that also increases first hour rating of hot water while minimizing temperature build-up in tank.
- Vitraglas[®] Lining—An exclusively engineered enamel formula that provides superior tank protection from the highly corrosive effects of hot water. This formula (Vitraglas[®]) is fused to the steel surface by firing at a temperature of over 1600°F (871°C).
- Insulation System 2" (51mm) Non-CFC foam insulation covers the sides and top of the tank, reducing heat loss. This results in less energy consumption, improved efficiencies, and jacket rigidity. LE120L models additionally use a supplied flexible fiberglass insulation blanket.
- Water Connections 3/4" (19mm) NPT factory-installed true dielectric fittings extend water heater life and simplify water line connections.
- Factory-Installed Heat Traps Design incorporates a flexible disk that reduces heat loss in piping and eliminates the potential for noise generation.
- Protective Magnesium Anode Rod Provides added protection against corrosion for long-term, trouble-free service.
- **Steel Tank**—Heavy gauge steel automatically formed, rolled, and welded.
- Field Convertible—Units are shipped from factory standard Three Phase, Non-Simultaneous and can be converted to Single Phase and/or Simultaneous operation in the field.
- Field Conversion Kits—Change voltage and kW in the field (see options on following page).
- **T&P Relief Valve Installed**—Side T&P is standard. Optional top T&P location is available and must be specified when ordering.



3 or 5-Year Limited Tank Warranties / 1-Year Limited Warranty on Component Parts. For more information on warranty, please visit www.bradfordwhite.com

For products installed in USA, Canada, and Puerto Rico. Some states do not allow limitations on warranties. See complete copy of the warranty included with the heater.

MANUFACTURED UNDER ONE OR MORE OF THE FOLLOWING U.S. PATENTS: 5,682,666; 7,634,976; 5,660,165; 5,954,492; 6,056,542; 6,935,280; 5,372,185; 5,485,879; 5,574,822; 7,971,560; 7,992,526; 6,684,821; 7,344,19; 7,866,186; 7,270,087; 7,007,749; 5,590,529; 6,142,216; 7,690,026; 5,341,770; 7,337,517; 7,665,211; 7,665,212; 7,063,132; 7,053,133; 7,559,293; 7,900,589; 5,943,984; 8,082,888; 5,988,117; 7,621,238; 7,650,859; 5,761,379; 7,409,925; 5,277,171; 8,146,772; 7,458,341; 2,262,174. OTHER U.S. AND FOREIGN PATENT APPLICATIONS PENDING. CURRENT CANADIAN PATENTS: 2,314,845; 2,504,824; 2,108,186; 2,143,031; 2,409,271; 2,548,958; 2,112,515; 2,476,665; 2,239,007; 2,092,105; 2,107,012. Vitraglas^a and Hydrolet^a are registered trademarks of Bradford White^a Corporation.

Commercial Electric Water Heater

ElectriFLEX LD[™] Lowboy Electric Models

Model Number	Nominal Gal. Capacity		DOE Rated Storage	First Hour	Uniform	Recovery at 100°F Rise*		A Floor to Top of Heater	B Jacket Dia.	C Floor to Water Conn.	D C/L of Water Conn.	E Floor to T&P Conn. 	G Water Conn. NPT	Approx. Shipping Weight
	U.S. Gal.	lmp. Gal.	Volume (Gal.)	Rating (Gal.)	Energy Factor	U.S. GPH*	Imp. GPH*	in.	in.	in.	in.	in.	in.	lbs.
LE120L3-3**†	19	16	_	_	_	18	15	24 ³ / ₄	18	25 ³ /4	8	19 ¹ / ₄ /24 ⁷ / ₈	3/4	58
LE230LN3-3	28	23	26	41	0.92	18	15	29 ⁹ /16	23	31 5/16	8	239/16 / 315/16	3/4	102
LE240LN3-3	37	31	34	45	0.92	18	15	32 ¹ / ₁₆	24 1/2	345/16	8	23 9/16 / 34 5/16	3/4	126
LE250LN3-3	47	39	43	61	0.92	18	15	33 ⁵ / ₁₆	26	36 ¹ /16	8	24 ⁵ / ₁₆ / 36 ¹ / ₁₆	3/4	173
Model	Nomi Lite		DOE	Fired		Recovery at 56°C Rise* Liters/ Hour		A Floor to	B Jacket	C Floor to	D C/L of	E Floor to	G Water	Approx. Shipping
Number	Capa	city	Rated Storage Volume (Liters)	First Hour Rating (Liters)	Uniform Energy Factor			Top of Heater mm.	Dia. mm.	Water Conn. mm.	Water Conn. mm.	T&P Conn. mm.	Conn. NPT mm.	Weight kg.
Number LE120L3-3**†	Capa 72	-	Storage Volume	Hour Rating	Energy		ur	Heater		Conn.	Conn.	Conn. ††	NPT	C C
		-	Storage Volume (Liters)	Hour Rating (Liters)	Energy Factor	Ho	our 8	Heater mm.	mm.	Conn. mm.	Conn. mm.	Conn. mm.	NPT mm.	kg.
LE120L3-3**†	72	5	Storage Volume (Liters)	Hour Rating (Liters)	Energy Factor	Ho	8 8	Heater mm. 629	mm. 457	Conn. mm. 654	Conn. mm. 203	Conn. mm. 489 / 632	NPT mm. 19	kg. 26

Specify wattage and voltage when ordering. Use chart below for maximum wattages at certain voltages. **Models include supplied insulation blanket (2" (51mm) thick). Dimensions in charts above do not include blanket thickness. For 5 year models, change suffix "3" to "5". *Based on 4500W/4500W, Non-Simultaneous operation. NSF Kits available when ordering. †Exempt from ASHRAE 90.1b. Uniform Energy Factor and First Hour Rating is based on the latest AHRI directory listings. + All models feature side or top T&P location and must specify when ordering. "E" dimension listed as side/top.

	Wattage Limitations for Non-Simultaneous and Simultaneous					GPH					
				1	Wattage		60				
	Operation	120V	208V	240V	277V	380V	415V	480V		1500W	10
	1500W / 1500W	yes	yes	yes	yes	yes	yes	yes		2000W	14
	2000W / 2000W	no	yes	yes	yes	yes	yes	yes		2500W	17
	2500W / 2500W	no	yes	yes	yes	yes	yes	yes		3000W	21
	3000W / 3000W	no	yes	yes	yes	yes	yes	yes		3500W	24
	3500W / 3500W	no	yes	yes	no	yes	yes	no		4000W	28
	4000W / 4000W	no	yes	yes	yes	yes	yes	yes		4500W	31
	4500W / 4500W	no	yes	yes	yes	yes	yes	yes		5000W	34
	5000W / 5000W	no	yes	yes	yes	yes	yes	yes		5500W	38
	5500W / 5500W	no	yes	yes	no	yes	yes	no		6000W	41
	6000W / 6000W	no	no	ves	ves	ves	ves	ves			

208V

240V

415-46409-06 415-46409-05 415-46409-17

415-46409-07 415-46409-06 415-46409-18

415-46409-11 415-46409-09 415-46409-51

415-46409-50 415-46409-15 415-46409-52

415-46409-67 415-46409-49 415-46409-61**

415-46409-66* 415-46409-68 415-46409-53

Note: Above chart can be used to determine maximum wattage at certain voltages. Each kit will

include two replacement elements, two gaskets, a rating plate overlay and one set of instructions. For water heaters with only one element, please retain the extra element and gasket as a service part.

415-46409-01 415-46409-05 415-46409-13 415-46409-16

415-46409-08 415-46409-14

415-46409-09 415-46409-07

415-46409-49 415-46409-08

*415-46409-66 contains only one element. **INCOLOY® element only.

	Recovery ▲ GPH Temperature Rise °F						Recovery▲ LPH Temperature Rise °C				e °C
Wattage	60	80	90	100	120	Wattage	34	45	50	56	67
1500W	10	8	7	6	5	1500W	38	30	26	23	19
2000W	14	10	9	8	7	2000W	53	38	34	30	26
2500W	17	13	11	10	9	2500W	64	49	42	38	34
3000W	21	15	14	12	10	3000W	79	57	53	45	38
3500W	24	18	16	14	12	3500W	91	68	61	53	45
4000W	28	21	18	16	14	4000W	106	79	68	61	53
4500W	31	23	21	18	15	4500W	117	87	79	68	57
5000W	34	26	23	21	17	5000W	129	98	87	79	64
5500W	38	29	25	23	19	5500W	144	110	95	87	72
6000W	41	31	28	25	21	6000W	155	117	106	95	79

415V

415-46409-41

415-46409-24

415-46409-43

415-46409-25

415-46409-26

415-46409-54

415-46409-55

415-46409-56

415-46409-57

415-46409-58

480V

415-46409-32

415-46409-33

415-46409-34

415-46409-35

N/A

415-46409-36

415-46409-59

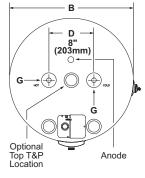
415-46409-38

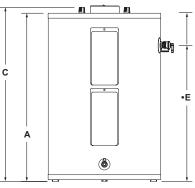
415-46409-62**

415-46409-60

▲(GPH based on Non-Simultaneous operation, when Simultaneous operation the GPH/ LPH will approximately double.)

Meet or exceed ASHRAE 90.1b (current standard) C.E.C. Listed





•"E" dimension listed as side/top.

General:

All models comply with NAECA III requirements. All models ETL listed. These heaters are wired inter-locking (Non-Simultaneous, Three Phase) 240V with two 4500W elements, unless otherwise specified. All water connections are 3/4" NPT (19mm). All electrical connections are 3/4" (19mm). All models certified at 300 PSI test pressure (2068 kPa) and 150 PSI working pressure (1034 kPa.)

Dimensions and specifications subject to change without notice in accordance with our policy of continuous product improvement.

Voltage

277V

415-46409-19

N/A

415-46409-20

380V

415-46409-24

415-46409-43

415-46409-25

415-46409-26

415-46409-54

415-46409-56

415-46409-57

415-46409-58

415-46409-63

415-46409-64

- BRADFORD WHITE IS -AM^CRICAN

Voltage and Wattage Conversion Kits

120V

N/A

N/A

N/A

N/A

N/A

N/A

N/A

N/A

N/A

Simultaneous and Non-Simultaneous Wattage

1500W / 1500W

2000W / 2000W

2500W / 2500W

3000W / 3000W

3500W / 3500W

4000W / 4000W

4500W / 4500W

5000W / 5000W

5500W / 5500W

6000W / 6000W

Sales: 800-523-2931 = Fax 215-641-1612

24/7 Technical Support: 800-334-3393
Email techserv@bradfordwhite.com

STRONG Products made by Bradford White are manufactured in the United States using the finest raw materials and components from around the world.

1411-F-0821

Built to be the Best I ©2021, Bradford White Corporation, USA. All rights reserved.