GREYFIELD SINGLE-HOLE BATHROOM FAUCET

SKU: 948574

Code: SHWSCGF107, SHWSCGF107Z



ASME A112.18.1/CSA B125.1 NSF/ANSI 372 NSF/ANSI/CAN 61 NSF/ANSI/CAN 61: Q≤1 ICC/ANSI A117.1 CEC Listed Massachusetts Accepted





FEATURES

Installation Type: Single-Hole

Design: Modern Length: 6-3/8" Width: 6-7/8" Height: 7-5/8"

Faucet Centers: Single-Hole

Overflow Hole: true Fits Drain Hole Size: 1-1/2"

Drain Included: Yes Faucet Material: Brass Handle Type: Lever Handle Length: 2-7/8" Base Plate Width: 2-1/2"

IPS: 1/2"

Flow Rate: 1.2 gpm (4.5 L/min) @ 60 psi

Kitchen Faucet Holes: 1

Max. Countertop Thickness: 2-3/8"

Height To Spout: 2-3/4" Spout Reach: 5-1/8" Handle Height: 6-7/8" Hot and Cold Indicators: No

GREYFIELD SINGLE-HOLE BATHROOM FAUCET

SKU: 948574

Code: SHWSCGF107, SHWSCGF107Z



ADDITIONAL FEATURES

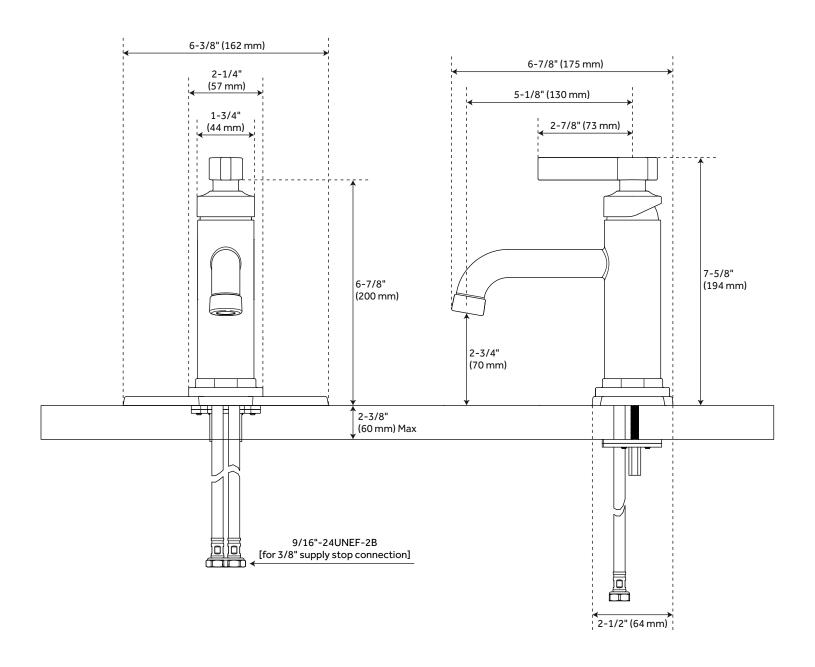
- Drain is only compatible with sinks that have an overflow.
- Included deck plate converts faucet from a single-hole installation to a 4" centerset spread.
- Metal handle.

REVISED 2/16/2023

GREYFIELD SINGLE-HOLE BATHROOM FAUCET WITH DECK PLATE

SKU: 948574

SHWSCGF107, SHWSCGF107Z

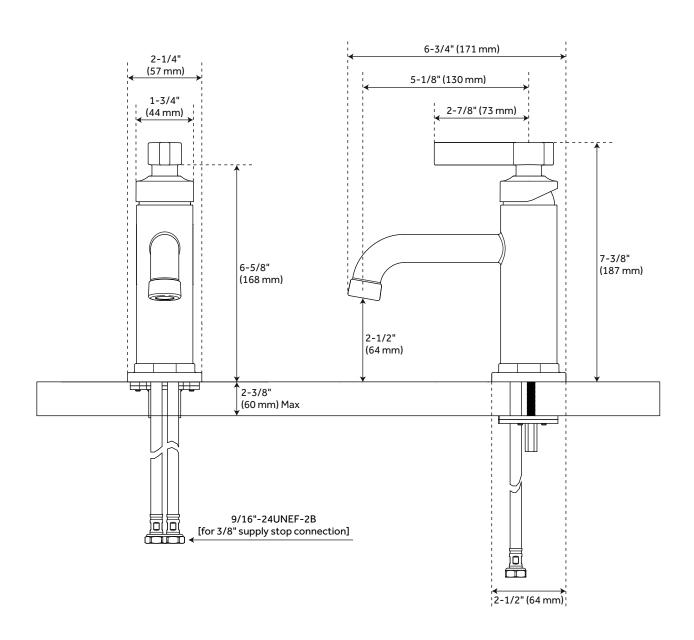


All dimensions and specifications are nominal and may vary. Use actual products for accuracy in critical situations.

GREYFIELD SINGLE-HOLE BATHROOM FAUCET WITHOUT DECK PLATE

SKU: 948574

SHWSCGF107, SHWSCGF107Z

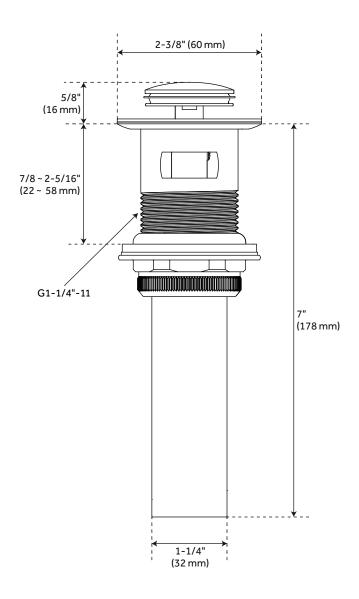


All dimensions and specifications are nominal and may vary. Use actual products for accuracy in critical situations.

GREYFIELD SINGLE-HOLE BATHROOM FAUCET POP-UP DRAIN

SKU: 948574

SHWSCGF107, SHWSCGF107Z



All dimensions and specifications are nominal and may vary. Use actual products for accuracy in critical situations.