


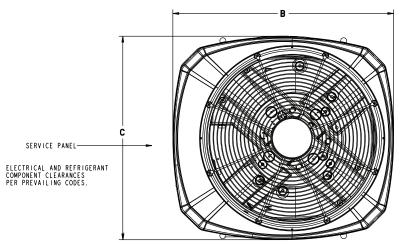
# **Submittal**

## **Split System Heat Pump**

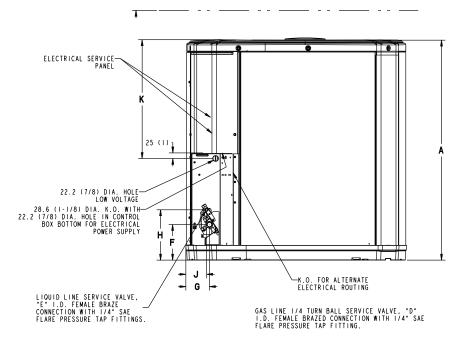
4A6H6048N1000A



**Note:** "Graphics in this document are for representation only. Actual model may differ in appearance."



TOP DISCHARGE AREA SHOULD BE
UNRESTRICTED FOR AT LEAST 1524 (5 FEET)
ABOVE UNIT. UNIT SHOULD BE PLACED SO ROOF
RUN-OFF WATER DOES NOT POUR DIRECTLY ON UNIT,
AND SHOULD BE AT LEAST 305 (12") FROM WALL AND
ALL SURROUNDING SHRUBBERY ON TWO SIDES.
OTHER TWO SIDES UNRESTRICTED.



Model	Base	Α	В	С	D	Е	F	G	Н	J	К
4A6H6048N	4	1147 (45-1/8)	946 (37-1/4)	870 (34-1/4)	7/8	3/8	152 (6)	98 (3-7/8)	219 (8-5/8)	86 (3-3/8)	813 (32)

Sound Power Level										
MODEL	A-Weighted Sound Power Level [dB(A)]	Full Octave Sound Power(dB)								
		63 Hz*	125 Hz	250 Hz	500 Hz	1000 Hz	2000 Hz	4000 Hz	8000 Hz	
4A6H6048N	72	68	73	65	67	63	56	53	47	
Note: Rated in accordance with AHRI Standard 270–2008 *For Reference Only										

2 4A6H6048N-SUB-1A-EN



### **Product Specifications**

OUTDOOR UNIT (a) (b)	4A6H6048N1000A				
POWER CONNS. – V/PH/HZ (c)	208/230/1/60				
MIN. BRCH. CIR. AMPACITY	28				
BR. CIR. PROT. RTG. – MAX. (AMPS)	45				
COMPRESSOR	DURATION™- SCROLL				
NO. USED - NO. STAGES	1 – 2				
VOLTS/PH/HZ	208/230/1/60				
R.L. AMPS (d) – L.R. AMPS	21.2 - 104				
FACTORY INSTALLED					
START COMPONENTS (e)	NO (Uses BAYKSKT266)				
INSULATION/SOUND BLANKET	NO				
COMPRESSOR HEAT	YES				
OUTDOOR FAN	PROPELLER				
DIA. (IN.) - NO. USED	27.6 - 1				
TYPE DRIVE - NO. SPEEDS	DIRECT - 1				
CFM @ 0.0 IN. W.G. (f)	4260				
NO. MOTORS - HP	1 - 1/5				
MOTOR SPEED R.P.M.	825				
VOLTS/PH/HZ	208/230/1/60				
F.L. AMPS	1.05				
OUTDOOR COIL - TYPE	SPINE FIN™				
ROWS - F.P.I.	2 – 24				
FACE AREA (SQ. FT.)	29.15				
TUBE SIZE (IN.)	3/8				
REFRIGERANT CONTROL	EEV				
REFRIGERANT	R-410A				
LBS R-410A (O.D. UNIT) (g)	12 LBS., 9 OZ				
FACTORY SUPPLIED	YES				
LINE SIZE - IN. O.D. GAS (h) (i)	7/8				
LINE SIZE - IN. O.D. LIQ.	3/8				
CHARCING CRECIFICATIONS					
CHARGING SPECIFICATIONS					
SUBCOOLING	8°F				
	8°F H X W X D				
SUBCOOLING					
SUBCOOLING  DIMENSIONS	HXWXD				
SUBCOOLING  DIMENSIONS  CRATED (IN.)	HXWXD				

- (a) Certified in accordance with the Air-Source Unitary Air-conditioner Equipment certification program, which is based on AHRI standard 210/240.
- (b) Rated in accordance with AHRI standard 270.
- (c) Calculated in accordance with Natl. Elec. Codes. Use only HACR circuit breakers or fuses.
- (d) This value shown for compressor RLA on the unit nameplate and on this specification sheet is used to compute minimum branch circuit ampacity and max. fuse size. The value shown is the branch circuit selection current.
- (e) No means no start components. Yes means quick start kit components. PTC means positive temperature coefficient starter. Optional kit shown.
- (f) Standard Air Dry Coil Outdoor
- (g) This value approximate. For more precise value see unit nameplate.
- (h) Reference the outdoor unit ship-with literature for refrigerant piping length and lift guidelines. Reference the refrigerant piping software pub # 32-3312-xx or refrigerant piping application guide SS-APG006-xx for long line sets or specialty applications (xx denotes latest revision).
- (i) The outdoor condensing units are factory charged with the system charge required for the outdoor condensing unit, ten (10) feet of tested connecting line, and the smallest rated indoor evaporative coil match. Always verify proper system charge via subcooling (TXV/EEV) or superheat (fixed orifice) per the unit nameplate.

4A6H6048N-SUB-1A-EN



## **Mechanical Specification Options**

#### General

The outdoor condensing units are factory charged with the system charge required for the outdoor condensing unit, ten (10) feet of tested connecting line, and the smallest rated indoor evaporative coil match. This unit is designed to operate at outdoor ambient temperatures as high as 115°F. Cooling capacities are matched with a wide selection of air handlers and furnace coils that are AHRI certified. The unit is certified to UL 1995. Exterior is designed for outdoor application.

#### Casing

Unit casing is constructed of heavy gauge, galvanized steel and painted with a weather-resistant powder paint finish. The corner panels are prepainted. All panels are subjected to our 1,000 hour salt spray test.

#### **Refrigerant Controls**

Refrigeration system controls include condenser fan, compressor contactor and low and high pressure switches. A factory supplied, field installed liquid line drier is standard.

#### Compressor

The compressor features internal over temperature and pressure protection. Other features include: Centrifugal oil pump and low vibration and noise.

#### **Condenser Coil**

The outdoor coil provides low airflow resistance and efficient heat transfer. The coil is protected on all four sides by louvered panels.

#### **Low Ambient Cooling**

As manufactured, this system has a cooling capacity to 55°F. The addition of an evaporator defrost control permits operation to 40°F. The addition of an evaporator defrost control with TXV permits low ambient cooling to 30°F.

The addition of the BAYLOAM107A low ambient kit permits ambient cooling to 20°F.

Thermostats – Cooling only and heat/cooling (manual and automatic change over). Sub-base to match thermostat and locking thermostat cover.

4A6H6048N-SUB-1A-EN



#### About American Standard Heating and Air Conditioning

American Standard has been creating comfortable and affordable living environments for more than a century. For more information, please visit www.americanstandardair.com.





The AHRI Certified mark indicates company participation in the AHRI Certification program. For verification of individual certified products, go to ahridirectory.org.

The manufacturer has a policy of continuous data improvement and it reserves the right to change design and specifications without notice. We are committed to using environmentally conscious print practices.