

FLOATING AIR® SERIES Ductless Split Systems

The Contractor's Choice for Ductless



Smart

CONTROL W/APP · CLEAN AIR OPTIONS

Quiet

QUIET, POWERFUL FAN

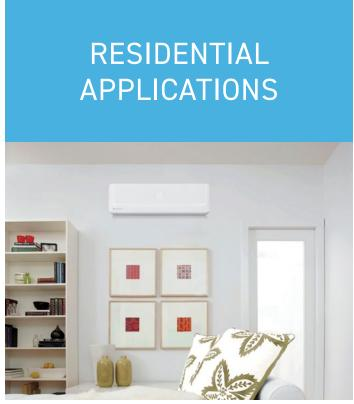
Cool


PRECISE TEMPERATURE CONTROL



FLEXIBLE, EASY-TO-INSTALL ZONED COMFORT SOLUTIONS FROM THE LEADER IN ROOM AIR CONDITIONING

Whether you're heating and cooling a single room or multiple rooms, you won't find quieter, more energy-efficient solutions than Friedrich ductless split systems. Choose from sleek wall-mounted models, ceiling cassettes that mount flush with the ceiling, and ducted units that install out of sight.







WI-FI CONTROL* ANYTIME, ANYWHERE.

*Available on Premier and Pro wall-mounted models, and on Pro ceiling cassette models



ALL OF THE ADVANTAGES OF DUCTLESS SPLIT SYSTEMS AND FRIEDRICH QUALITY

Zero duct loss

According to the DOE, ducted systems lose an average of 25-40% in performance due to leaks, cracks or disconnections in ductwork.



No ductwork means that ductless systems do not experience duct loss, saving energy and money.

No dirty air ducts*

With a ductless system, there's no need to clean dirty air ducts that can harbor dust, germs and allergens that are eventually blown into your home or office.

Zone cooling flexibility

Independently condition up to five separate zones using only a single outdoor unit. Cool or heat only the zones that are in use. Set individual comfort levels for each zone.

FreshAire® IAQ ready

Easy-to-install FreshAire IAQ accessories improve the health and quality of indoor air. **UVL1** light kit removes bacteria, viruses, mold and fungus from circulated air. **APWM1** air purification kills mold, bacteria and viruses, and effectively removes odors and VOCs.

Available built-in Wi-Fi

Easily adjust settings and power units off and on with your smartphone. The FriedrichGo™ app is easy to set up and use. Compatible with Amazon Alexa and Google Home.

Wi-Fi available on Premier and Pro wall-mounted models, and on Pro ceiling cassette models.

Friedrich Precision Inverter® delivers exceptional energy efficiency and smooth performance

Precision Inverter technology varies the compressor, the outdoor and the indoor fan speeds, eliminating constant compressor start-ups/shut-downs that traditional systems require to maintain the set temperature.

Each system can adjust capacity and cooling output to provide only the amount of cooling needed at a given time. The result is optimal comfort with low energy costs.

THE ADVANTAGES OF INVERTER DUCTLESS SPLIT SYSTEMS					
TRADITIONAL SYSTEM	INVERTER SYSTEM				
At initial start up, a fixed capacity system slowly reaches the set temperature.	At initial start up, utilizes variable capacity to quickly reach the set temperature.				
Complete shutdown once set temperature is achieved.	Reduces capacity as set temperature is achieved.				
Temperature within the space rises until 2nd system start up.	Variable capacity				
System works at full capacity to again reach set temperature.	maintains set temperature keeping space comfortable with reduced energy				
System cycles on and off continually to maintain the set temperature.	consumption.				

Soft start technology

Friedrich soft start technology starts the compressor with significantly reduced amperage at start up, saving energy versus compressors utilizing locked rotor amperage (LRA).

Google is a registered trademark of Google LLC.

FastPro[®]

THE EASIEST DUCTLESS TO INSTALL, CLEAN & SERVICE

The Problem

On typical ductless indoor units, accessing the indoor coils is extremely difficult and takes so much time that a thorough cleaning may be next to impossible.

Access to piping, wire terminal blocks, the fan and fan components is also a challenge.



Friedrich FastPro was designed with the HVAC technician in mind. In a few easy steps that can be performed in minutes, the entire blower wheel assembly can be removed for easier, faster cleaning and service.

Also, you'll have easy access to the terminal blocks. FastPro will save you hours on the job site.



40% FASTER* TO INSTALL

45% FASTER* TO CLEAN

50% FASTER* TO SERVICE







^{*}Faster than similar installation, cleaning and service performed on standard ductless wall-mounted units.

IN A FEW EASY STEPS

You can access the blower wheel assembly and slide it out for full access to the indoor coil







Remove electrical access panels (2)



Lock the access panel



Unplug the wire harness



Remove screws then slide out the blower wheel assembly



Complete access to the coils for easy cleaning

FASTER INSTALLATION, EASIER SERVICE AND OPTIMAL PERFORMANCE

- Alignment arrows on the Friedrich wall bracket help you mark and drill the hole in the wall accurately, and with total confidence
- Easy-to-remove modular drain pan assembly
- Quick access to tangential blower and motor makes repairs easier
- · Clear access to piping

- Built-in Wi-Fi on Premier and Pro wall-mounted and cassette models
- Easy access to the wire terminal blocks
- Included kickstand tilts unit away from the wall providing ample space for your hands to work
- Onboard error codes help to ensure trouble-free operation

- Diamonblue Advanced Corrosion Protection[®]
- · Auto clean
- · Washable, antimicrobial air filters



THE CONTRACTOR'S CHOICE FOR DUCTLESS

Friedrich has three exceptional lines of ductless with unique features for easy installation. For contractors, this means less time on the job, and the opportunity to provide your customer with maintenance agreements on equipment that is cleaning and service friendly.

Home or away, you're in control with the FriedrichGo $^{\text{TM}}$ app.

Integrated Wi-Fi control from your smartphone. Also compatible with Amazon Alexa and Google Home. Power your unit on and off, change temperature, system mode, and adjust fan speeds no matter where you are.





FLOATING AIR® PREMIER


SINGLE ZONE

Wall-mounted

- · Highest efficiencies
- FastPro® design for fast installation, cleaning and service
- · Built-in Wi-Fi
- FreshAire® IAQ ready
- · Extended operating ranges, heating and cooling







FLOATING AIR® **PRO**

SINGLE ZONE AND MULTI ZONE

Wall-mounted

Ceiling Cassettes

The Insider® Concealed Ducted Units

- · Excellent efficiencies
- FastPro® design for fast installation, cleaning and service
- · Built-in Wi-Fi
- FreshAire® IAQ ready
- · Extended operating ranges, heating and cooling
- · 115V wall-mounted heat pumps









FLOATING AIR® **SELECT**

SINGLE ZONE

Wall-mounted

- · 18.0 SEER
- Moderate pricing
- · Exceptional value
- FreshAire® IAQ ready
- · 115V wall-mounted heat pumps



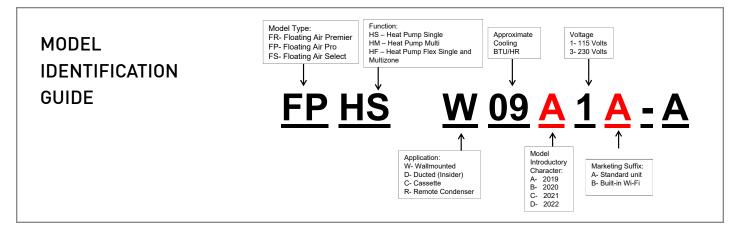


FEATURE COMPARISON

A feature-by-feature comparision to help you select the best ductless system for your application.

SYSTEM TYPE	WALL-MOUNTED			CASSETTE		CONCEALED DUCTED		
Zones		SINGLE ZONE		MULTI ZONE	SINGLE ZONE	MULTI ZONE	SINGLE ZONE	MULTI ZONE
Floating Air® Series	Premier	Pro	Select	Pro	Pro	Pro	Pro The Insider™	Pro The Insider™
Installation	Wall	Wall	Wall	Wall	Ceiling	Ceiling	Concealed	Concealed
FastPro® Design	✓	√0	_	✓	_	_	_	_
Heat pump	✓	✓	✓	✓	✓	✓	✓	✓
115 volt models	_	✓	✓	_	_	_	_	_
SEER	Up to 28.0	Up to 23.3	Up to 18.0	Up to 22.0	Up to 19.0	Up to 22.0	Up to 17.6	Up to 21.0
Low ambient cooling operation	0° F	5° F	0° F	5° F	5° F	14° F	5° F	-4° F
Low ambient heating operation	-13° F	-4° F ⊘	-4° F ⊘	-13° F ❸	-4° F	-13° F ❸	-4° F	-13° F ⑤
Inverter driven compressor	✓	✓	✓	✓	✓	✓	✓	✓
Built-in Wi-Fi models, FriedrichGo™ app	✓	✓	_	✓	✓	✓	_	_
Google Home/Amazon Alexa compatible	✓	✓	_	✓	✓	✓	_	_
FreshAire® IAQ ready	✓	✓	✓	✓	_	_	_	_
Auto changeover	✓	✓	✓	_	✓	_	✓	_
24- Hr. Programmable timer	✓	✓	✓	✓	✓	✓	✓	✓
Remote control	✓	✓	✓	✓	✓	✓	_	_
Wall controller option	✓	✓	✓	✓	✓	✓	Included	Included
7-Day Programmability	_	_	_	_	_	_	✓	✓
(with wall control)	✓	√ *	✓	✓	✓	✓	✓	✓
Auto restart	✓	✓	✓	✓	✓	✓	✓	✓
Surge cool/heat	✓	✓	✓	✓	✓	✓	✓	✓
Dry mode	✓	✓	✓	✓	✓	✓	✓	✓
Auto Clean	✓	✓	✓	✓	✓	✓	✓	✓
Advanced Corrosion Protection	✓	✓	✓	✓	✓	✓	✓	✓
4-way auto swing	✓	✓	2-way 4	✓	✓	✓	_	_
Washable, antimicrobial air filters	✓	✓	✓	✓	✓	✓	✓	✓

[●] Feature not available on FPHSW36A3C. ❷ (9K/12K/18K -4°F) (18K/24K -13°F) ● 42K operates as low as 4°F ● 2-way auto (up/down)



SINGLE ZONE | WALL-MOUNTED HEAT PUMPS

Top cooling and heating performance in extreme climates. 28.0 SEER - our highest efficiencies ever!







Built-in Wi-Fi for control anytime, anywhere

- Easy to use FriedrichGo[™] app
- · Create customizable, 7-day schedules
- · Control with smartphone
- · Compatible with Amazon Alexa and Google Home



WIRELESS REMOTE WITH THE ABILITY TO CHANGE TO A COOL-ONLY REMOTE

Features for comfort and convenience

- Precision Inverter® technology (variable speed compressor)
- Fast Pro® design for the fastest access for maintenance of any wallmounted ductless system
- · Soft start compressor
- · BLDC motor
- · Our highest efficiencies for the lowest operating cost
- · DiamonBlue Advanced Corrosion Protection®
- · Auto Clean indoor coil
- · Cooling/Heating/Fan/Auto mode
- · Surge Cool/Heat
- · Natural air flow
- · Ultra quiet operation
- · Sleep mode
- · Auto restart
- · Auto changeover
- · 24-hour on/off timer
- · ENERGY STAR® qualified model
- · Hidden display (only visible during operation)

Operates in extreme conditions

- · Low ambient operation down to 0°F (Cooling mode)
- · Low ambient operation down to -13°F (Heating mode)
- · Low temperature compressor startup protection



















PREMIER SERIES | SPECIFICATIONS

PERFORMANCE RATINGS		Single Zone Wall-Mo	ounted - Heat Pumps
SYSTEM MODEL NO.		FRHW093A	FRHW123A
INDOOR MODELS		FRHSW09A3B	FRHSW12A3B
OUTDOOR MODEL		FRHSR09A3A	FRHSR12A3A
SPECIFICATIONS		FRHSRU9A3A	FRHSRIZASA
	Dt.	0000	10000
CAPACITY COOLING (RATED)	Btu	9000	12000
CAPACITY COOLING (MIN~MAX)	Btu	3600-10000	4000-13500
CAPACITY HEATING @47°F (RATED)	Btu	10500	13000
CAPACITY HEATING @ 17°F (RATED)	Btu_	6500	8000
CAPACITY HEATING (MIN~MAX)	Btu	3600-10500	4000-14000
SENSIBLE HEAT RATIO		76%	77%
HSPF		12.5	12.0
SEER		28.0	25.0
EER		16.1	15.4
ENERGY STAR		YES	YES
MOISTURE REMOVAL	Pts/h	1.9	2.5
AIRFLOW (QUIET, LOW, MED, HIGH)	CFM	416/384/355/279	598/536/446/345
SOUND RATING - INDOOR	dB-A	39/34/31	45/41/39
SOUND RATING - OUTDOOR	dB-A	55	55
OPERATING RANGE (COOLING)	°F	0°-115°	0°-115°
OPERATING RANGE (HEATING)	°F	-13°-75°	-13°-75°
EST. YEARLY OPERATING COST	\$	50	70
ELECTRICAL DATA			
POWER SOURCE	V-Hz-Phase	230/208-60-1	230/208-60-1
MINIMUM AMPACITY	Α	10A	12A
COOLING WATTS	W	559	779
COOLING AMPS		2.3	4.6
HEATING WATTS	W	905	856
HEATING AMPS		3.4	4.8
MAX. TD FUSE/BREAKER	А	15A	15A
POWER AND COMMUNICATION CABL	E No. x AWG	4 x 14AWG	4 x 14AWG
REFRIGERATION SYSTEM			
REFRIGERANT		R410a	R410a
COMPRESSOR TYPE		Rotary	Rotary
CONNECTIONS		Flare	Flare
LIQUID LINE O.D.	in	1/4	1/4
SUCTION LINE O.D.	in	3/8	3/8
FACTORY PRECHARGE	ft	25	25
REFRIGERANT CHARGE	OZ	38.8	45.9
MIN./MAX. LINE LENGTH	ft	10-66	10-66
MAX. HEIGHT DIFFERENCE	ft	33	33
DIMENSIONS & WEIGHT			
INDOOR UNIT			
WXHXD	in	33 ⁷ /8 x 11 ¹ /8 x 8 ¹ / ₂	38 ¹ / ₈ X 13 ¹ / ₈ X 10
NET WEIGHT	lbs	22	28.5
SHIPPING WEIGHT	lbs	26.5	34
OUTDOOR UNIT			
WXHXD	in	31 ⁷ /8 x 23 x 11	31 ⁷ /8 x 23 x 11
NET WEIGHT	lbs	75	84
SHIPPING WEIGHT	lbs	81.5	92.5
TOTAL NET WEIGHT	lbs	97	112.5
TOTAL SHIPPING WEIGHT	lbs	108	126.5

Your operating costs will depend on your utility rates and use.

The estimated operating cost is based on a electricity cost of \$.12 per kWh.

For more information, visit www.ftc.gov/energy.

Due to continuing research in new energy-saving technology, specifications are subject to change without notice.









SINGLE ZONE | WALL-MOUNTED HEAT PUMPS



The contractor's line with extensive features to make installation and service faster and easier. Two 115v models available in 9,000 and 12,000 BTU capacity.





Built-in Wi-Fi for control anytime, anywhere

- Easy to use FriedrichGo[™] app
- · Create customizable, 7-day schedules
- · Control with smartphone
- · Compatible with Amazon Alexa and Google Home



WIRELESS REMOTE WITH THE ABILITY TO CHANGE TO A COOL-ONLY REMOTE

Features for comfort and convenience

- Precision Inverter® technology (variable speed compressor)
- Fast Pro® design for the fastest access for maintenance of any wallmounted ductless system
- · Soft start compressor
- · BLDC motor
- · Auto Clean indoor coil
- · Cooling/Heating/Fan/Auto mode
- · LCD remote
- · Surge Cool/Heat
- · Tangential fan for optimum air flow
- · Ultra quiet operation
- · Sleep mode
- · Auto restart
- · Auto changeover
- · 24-hour on/off timer
- · ENERGY STAR® qualified models
- · Easy-to-read temperature display

Operates in extreme conditions

- · Low ambient operation down to 5°F (Cooling mode)
- · Low ambient operation down to -4°F (Heating mode)
- · Low temperature compressor startup protection



















PERFORMANCE RATINGS		115 vol	t models	230/208 v	olt models
SYSTEM MODEL NO.		FPHW091A	FPHW121A	FPHW093A	FPHW123A
INDOOR MODEL		FPHSW09A1B	FPHSW12A1B	FPHFW09A3B	FPHFW12A3B
OUTDOOR MODEL		FPHSR09A1A	FPHSR12A1A	FPHSR09A3A	FPHSR12A3A
SPECIFICATIONS				L	
CAPACITY COOLING (RATED)	Btu	9000	12000	9000	12000
CAPACITY COOLING MIN - MAX	Btu	3600-10000	4000-13500	3600-10000	4000-13500
CAPACITY HEATING (RATED) @ 47°F	Btu	9500	13000	9500	13000
CAPACITY HEATING (RATED) @ 17°F	Btu	5000	7500	5000	7500
CAPACITY HEATING MIN - MAX	Btu	3600-10500	4000-14000	3600-10500	4000-14000
SENSIBLE HEAT RATIO		76%	77%	76%	77%
COP		3.56	3.46	3.88	3.42
HSPF		10.0	10.5	10.7	10.5
SEER		19.5	22.0	22.5	22.0
EER		12.8	13.0	13.7	13.0
ENERGY STAR		YES	YES	YES	YES
MOISTURE REMOVAL	Pts/h	1.9	2.5	1.9	2.5
AIRFLOW (HIGH/MED/LOW/QUIET)	CFM	424/382/323/247	424/382/323/247	424/382/323/247	424/382/323/247
SOUND RATING - INDOOR (HIGH/MED/LOW/QUIET)	+	39/32/29/26	39/32/29/26	39/32/29/26	39/32/29/26
SOUND RATING - INDOOR (HIGH/MED/LOW/QUIET)	dB-A	53	53	53	53
	ub-A °F	(-4° – 75°)	(-4° – 75°)	(-4° – 75°)	(-4° – 75°)
OPERATING RANGE (COOLING)	°F				
OPERATING RANGE (COOLING)	•	(5° – 115°)	(5° – 115°)	(5° – 115°)	(5° – 115°)
EST. YEARLY OPERATING COST	U.S. \$	\$61	\$72	\$53	\$83
ELECTRICAL DATA	\/ II= Db	115 /0 1	115 /0 1	220/200 / 0 1	220/200 /0.1
POWER SOURCE	V-Hz-Phase	115-60-1	115-60-1	230/208-60-1	230/208-60-1 10
MIN. AMPACITY	A W	13.5	16.5		
COOLING WATTS	VV	700	950	655	960
COOLING AMPS		6.3	8.3	2.9	4.3
HEATING WATTS	W	780	1100	720	1110
HEATING AMPS		7.0	9.7	3.1	5.0
MAX. TD FUSE/BREAKER	A	20	25	15	15
POWER AND COMMUNICATION CABLE	No. x AWG	4 x 14AWG	4 x 14AWG	4 x 14AWG	4 x 14AWG
REFRIGERANT	T	D/40	D/40	D/40	D/40
REFRIGERANT		R410a	R410a	R410a	R410a
COMPRESSOR TYPE		Rotary	Rotary	Rotary	Rotary
CONNECTIONS		Flare	Flare	Flare	Flare
LIQUID LINE O.D.	in .	1/4	1/4	1/4	1/4
SUCTION LINE O.D.	in	3/8	3/8	3/8	3/8
REFRIGERANT CHARGE	OZ.	33.5	40.9	33.5	40.9
FACTORY PRECHARGE	ft.	25	25	25	25
MIN. / MAX. LINE LENGTH	ft	9.8-50	9.8-50	9.8-50	9.8-50
MAX. HEIGHT DIFFERENCE	ft	33	33	33	33
DIMENSIONS & WEIGHT					
INDOOR UNIT				T	4.
WxHxD	in	•	¹ /8 x 8 ¹ /2	33 ⁷ /8 x 11	
NET WEIGHT	lbs	20	20	20	20
SHIPPING WEIGHT	lbs	24.25	24.25	24.25	24.25
OUTDOOR UNIT				T	
WxHxD	in	28 ¹ /8 x 19 x 9 ¹ / ₂	31 ⁷ /8 x 23 x 11	28 ¹ /8 x 19 x 9 ¹ / ₂	31 ⁷ /8 x 23 x 11
NET WEIGHT	lbs	65	78	59.5	72.5
SHIPPING WEIGHT	lbs	68	82.5	65	79
TOTAL NET WEIGHT	lbs	85	98	79.5	92.5
TOTAL SHIPPING WEIGHT				89.25	

Your operating costs will depend on your utility rates and use. The estimated operating cost is based on a electricity cost of \$.12 per kWh. For more information, visit www.ftc.gov/energy.

Due to continuing research in new energy-saving technology, specifications are subject to change without notice.









SINGLE ZONE | WALL-MOUNTED HEAT PUMPS



The contractor's line with extensive features to make installation and service faster and easier. Exceptional efficiency and dependable performance.





FPHFW18A3A, FPHFW24A3A, FPHFW18A3B, FPHFW24A3B



FPHSW36A3C (Not available with FastPro® design feature)

Built-in Wi-Fi for control anytime, anywhere

- Easy to use FriedrichGo[™] app
- · Create customizable, 7-day schedules
- · Control with smartphone
- · Compatible with Amazon Alexa and Google Home



WIRELESS REMOTE WITH THE ABILITY TO CHANGE TO A COOL-ONLY REMOTE



Features for comfort and convenience

- Precision Inverter® technology (variable speed compressor)
- Fast Pro® design for the fastest access for maintenance of any wallmounted ductless. Feature not on model FPHSW36A3C
- Soft start compressor
- · BLDC motor
- · Auto Clean indoor coil
- · Cooling/Heating/Fan/Auto mode
- · LCD remote
- · Surge Cool/Heat
- · Tangential fan for optimum air flow
- · Ultra quiet operation
- · Sleep mode
- · Auto restart
- · Auto changeover
- 24-hour on/off timer
- · ENERGY STAR® qualified model
- · Easy-to-read temperature display

Operates in extreme conditions

- · Low ambient operation down to 5°F (Cooling mode)
- · Low ambient operation down to -4°F (Heating mode)
- · Low temperature compressor startup protection

















PERFORMANCE RATINGS			230/208 volt models	
SYSTEM MODEL NO.		FPHW183A	FPHW243A	FPHW363B
INDOOR MODEL		FPHFW18A3B	FPHFW24A3B	FPHSW36A3C
OUTDOOR MODEL		FPHSR18A3A	FPHSR24A3A	FPHSR36A3B
SPECIFICATIONS		11110111071071	TTTTETTE IN CO.T.	1111011001102
CAPACITY COOLING (RATED)	Btu	18000	23500	35000
CAPACITY COOLING MIN - MAX	Btu	6500-19500	8000-26500	12000-38000
CAPACITY HEATING (RATED) @ 47°F	Btu	19000	26000	35000
CAPACITY HEATING (RATED) @ 17°F	Btu	11600	14500	15000
CAPACITY HEATING MIN - MAX	Btu	6500-20000	8000-26500	12000-38000
SENSIBLE HEAT RATIO	- Bita	80%	76%	79%
COP		3.40	3.05	3.05
HSPF		11.6	10.5	8.8
SEER		23.3	21.0	16.4
EER		13.0	12.5	8.6
ENERGY STAR		YES	YES	
MOISTURE REMOVAL	Pts/h	3.2	5.1	6.8
AIRFLOW (HIGH/MED/LOW/QUIET)	CFM	618/565/482/382	735/665/559/441	1030/824/706/588
SOUND RATING - INDOOR (HIGH/MED/LOW/QUIET)	dB-A	45/41/37/34	47/42/36/33	50/45/40/38
SOUND RATING - INDOOR (HIGH/MED/LOW/QUIET)	dB-A	45/41/37/34 55	58	60
OPERATING RANGE (HEATING)	°F	-4° – 75°	-4° – 75°	-4° – 75°
	•F	5° – 115°	5° – 115°	5° – 115°
OPERATING RANGE (COOLING)	·			
EST. YEARLY OPERATING COST	U.S. \$	\$124	\$169	\$290
ELECTRICAL DATA	V II- Db	220/200 / 0 1	220/200 /0.1	220/200 / 0 1
POWER SOURCE	V-Hz-Phase	230/208-60-1	230/208-60-1	230/208-60-1
MIN. AMPACITY	A	15	20	30
COOLING WATTS	W	1385	1880	4186
COOLING AMPS	14/	6.3	8.3	18.5
HEATING WATTS	W	1638	2500	3459
HEATING AMPS		7.2	11.1	16
MAX. TD FUSE/BREAKER	A	20	30	35
POWER AND COMMUNICATION CABLE REFRIGERATION SYSTEM	No.x AWG	4 x 14AWG	4 x 14AWG	4 x 14AWG
REFRIGERANT		R410a	R410a	R410a
COMPRESSOR TYPE		Rotary	Rotary	Rotary
CONNECTIONS		Flare	Flare	Flare
LIQUID LINE O.D.	in	1/4	3/8 5/8	3/8 5/8
SUCTION LINE O.D.	in	,-	, ,	,,,
REFRIGERANT CHARGE	0Z.	54.7	66.3	81.2
FACTORY PRECHARGE	ft.	25	25	25
MIN. / MAX. LINE LENGTH	ft	10-66	10-66	10-66
MAX. HEIGHT DIFFERENCE DIMENSIONS & WEIGHT	ft	33	33	33
INDOOR UNIT	:	/E1/ ₂ 4	2.1/2 × 10	E0 5/0 V 10 5/0 V 10 1/
W x H x D NET WEIGHT	in	45 ¹ /8 x 1		50 5/8 X 13 5/8 X 10 1/4
	lbs		33	40
SHIPPING WEIGHT	lbs	38.5	38.5	48
OUTDOOR UNIT		22.7/ov.0E.1/ov. 40.1/-	2/7/02/241// 4/2/-	2/7/0::241/: 4/2/-
W x H x D	in	33 ⁷ /8 x 25 ¹ /2 x 12 ¹ /8	34 ⁷ /8 x 31 ¹ /4 x 14 ³ /8	34 ⁷ /8 x 31 ¹ /4 x 14 ³ /8
NET WEIGHT	lbs		123.5	141
SHIPPING WEIGHT	lbs	108	141	152
TOTAL CHIPPING WEIGHT	lbs	132	156.5	181
TOTAL SHIPPING WEIGHT	lbs	146.5	179.5	200

Your operating costs will depend on your utility rates and use. The estimated operating cost is based on a electricity cost of \$.12 per kWh. For more information, visit www.ftc.gov/energy.

Due to continuing research in new energy-saving technology, specifications are subject to change without notice.









SINGLE ZONE | CEILING CASSETTE HEAT PUMPS

Compact cassette units install in a drop ceiling and mount flush to the ceiling for a clean look and efficient installation.







NOTE: Cassette grilles are sold separately.



Built-in Wi-Fi for control anytime, anywhere

- Easy to use FriedrichGo[™] app
- Create customizable, 7-day schedules
- · Control with smartphone
- Compatible with Amazon Alexa and Google Home

Features for comfort and convenience

- · 24-hour on/off timer
- Precision Inverter® technology (variable speed compressor)
- · Soft start compressor
- · Natural air flow
- · 4-way cooling
- · Surge Cool/Heat
- · Cooling/Heating/Fan mode
- · Dry mode
- · Sleep mode
- · Independent vane control
- · 3 fan speeds
- · Ultra-quiet turbo fan
- · Evaporator frost control
- · Auto restart
- · Auto changeover
- · Clean, modern look
- · Flexible installation
- · ENERGY STAR® qualified models
- · Precise air distribution

Operates in extreme conditions

- Built-in low ambient, down to 5°F on 9k/12k/18k models, down to -4°F on 24k/36k models (Cooling mode)
- Low ambient operation down to -4°F (Heating mode)



WIRELESS REMOTE WITH THE ABILITY TO CHANGE TO A COOL-ONLY REMOTE













PERFORMANCE RATINGS				Single Zone Cassette -	Heat Pumps	
SYSTEM MODEL NO.		FPHC093A	FPHC123A	FPHC183A	FPHC243A	FPHC363A
INDOOR MODEL		FPHFC09A3B	FPHFC12A3B	FPHFC18A3B	FPHFC24A3B	FPHSC36A3B
OUTDOOR MODEL		FPHFR09A3A	FPHFR12A3A	FPHFR18A3A	FPHFR24A3A	FPHFR36A3A
SPECIFICATIONS		TTTTTTTTTTTTTTTTTTTTTTTTTTTTTTTTTTTTTTT	TTTTTTTTTTTTTTTTTTTTTTTTTTTTTTTTTTTTTTT	TTTTTTTTTTTTTTTTTTTTTTTTTTTTTTTTTTTTTTT	TTTTTZTAGA	TTTTTTTTTTTTTTTTTTTTTTTTTTTTTTTTTTTTTTT
CAPACITY COOLING (RATED)	Btu	9000	12000	18000	24000	36000
CAPACITY COOLING (MIN~MAX)	Btu	4850-11600	5800-13100	4200-21000	8600-25200	15000-42600
CAPACITY HEATING @47° F (RATED)	Btu	10000	12000	19000	24000	36000
CAPACITY HEATING @17°F (RATED)	Btu	6000	7000	11000	19600	27200
CAPACITY HEATING (MIN~MAX)	Btu	4340-12280	4400-14400	5600-24000	7600-28400	15000-42600
SENSIBLE HEAT RATIO	Did	76%	77%	76%	76%	79%
COP (@47°F)		4.13	3.80	3.91	3.61	3.31
HSPF		10.00	11.50	11.00	11.50	10.50
SEER		22.0	23.0	22.0	19.0	19.5
EER		12.85	12.5	12.5	12.5	
ENERGY STAR *		YES	YES	YES	YES	10.6
MOISTURE REMOVAL	Dto /b					7/1
	Pts/h CFM	2.0	3.0	1.9	5.1	7.61
AIRFLOW (LOW, MED, HIGH) SOUND RATING - INDOOR H/M/L	dB(A)	309/274/232 39/32/29	324/294/235 42/37/33	588/500/394 39/32/29	647/530/400 44/40/38	941/794/676 49/43/39
· · ·		52	42/37/33 54	68	54	61
SOUND RATING - OUTDOOR	dB(A)					
OPERATING RANGE (COOLING)	°FDB °FWB	5-118	5-118	5-118	5-118	5-118
OPERATING RANGE (HEATING)		-4-75	-4-75 83	-4-75	-4-75 167	-4-75
EST. YEARLY OPERATING COST	\$	59	83	119	167	244
ELECTRICAL DATA		200/200 /0.1	000/000 / 0.1	000/000 /0.1	000/000 /0.1	000/000 / 0.1
POWER SOURCE	V	230/208-60-1	230/208-60-1	230/208-60-1	230/208-60-1	230/208-60-1
MINIMUM AMPACITY	A W	23	23	23	23	27
COOLING WATTS	W	700	960	1420	1920	3380
COOLING AMPS		3.6	4.3	6.5	8.6	14.6
HEATING AMPS		3.5	4.1	6.3	8.6	14.0
MAX. TD FUSE/BREAKER	А	15	20	20	35	45
POWER AND COMMUNICATION CABLE No. x AWG		4 x 14AWG	4 x 14AWG	4 x 14AWG	4 x 14AWG	4 x 14AWG
REFRIGERATION SYSTEM		D/10:	D/10:	D/10:	D/10:	D/10:
REFRIGERANT		R410a	R410a	R410a	R410a	R410a
COMPRESSOR TYPE		Rotary	Rotary	Rotary	Rotary	Rotary
CONNECTIONS		Flare	Flare	Flare	Flare	Flare
LIQUID LINE O.D.	in	1/4	1/4	1/4	3/8	3/8
SUCTION LINE O.D.	in	3/8	3/8	1/2	5/8	3/4
FACTORY PRECHARGE	ft	25	25	25	25	25
REFRIGERANT CHARGE	0Z	33.5	45.9	56.5	75	111
MIN./MAX. LINE LENGTH	ft	10-82	10-82	10-98	10-164	10-164
MAX. HEIGHT DIFFERENCE	ft	33	49	49	98	98
DIMENSIONS & WEIGHT						
INDOOR UNIT	. 1	22.1/20.1/220.1/2	22.1/20.1/200.1/2	22.1/00.2// 20.1/2	22.1/00.2// 22.1/2	22.1/014.0// 20.4/2
WXHXD	in	22 1/2 x 8 1/2 x 22 1/2	22 1/2 x 8 1/2 x 22 1/2	33 1/8 x 9 3/4 x 33 1/8	33 1/8 x 9 3/4 x 33 1/8	33 1/8 x 11 3/4 x 33 1/8
NET WEIGHT	lbs	32	39.7	56	59.5	70.5
SHIPPING WEIGHT	lbs	38.5	46.3	76	79.5	90.4
INDOOR UNIT GRILLE** W X H X D	in	24-1/2 x 24-1/2 x 10	24-1/2 x 24-1/2 x 10	35-7/8 x 35-7/8 x 13 1/2	35-7/8 x 35-7/8 x 13 1/2	35-7/8 x 35-7/8 x 13 1/2
INDOOR UNIT GRILLE** NET WEIGHT	lbs	13.2	13.2	22.0	22.0	22.0
INDOOR GRILLE PART NUMBER		FPCG	0912		FPCG182436	
OUTDOOR UNIT						
WXHXD	in	37 x 25 x 16 1/2	37 x 25 x 16 1/2	39 x 17 3/4 x 28 3/4	43 x 36 1/4 x 18 1/8	43 x 36 1/4 x 18 1/8
NET WEIGHT	lbs	75	75	108	155	192
SHIPPING WEIGHT	lbs	85	82	117	166	215
TOTAL NET WEIGHT	lbs	107	108	164	214.5	262.5
TOTAL SHIPPING WEIGHT	lbs	123.5	121	191	245.5	305.4

Your operating costs will depend on your utility rates and use. The estimated operating cost is based on a electricity cost of \$.12 per kWh. For more information, visit www.ftc.gov/energy. *System meets ENERGY STAR® published minimums. **Models require grille. Sold separately.

Due to continuing research in new energy-saving technology, specifications are subject to change without notice.









SINGLE ZONE | THE INSIDER® CONCEALED DUCTED HEAT PUMPS

Indoor unit is installed in the ceiling or furr down, totally concealed, for unobtrusive installation.


Features

- Precision Inverter® technology (variable speed compressor)
- · Soft start compressor
- · BLDC motor
- · Cooling/Heating/Fan mode
- · Dry mode
- · 3 fan speeds
- · Auto restart
- · Auto changeover
- · DiamonGold Advanced Corrosion Protection™
- · Control lock function on controller
- · External Static Pressure Range 0-.40

Operates in extreme conditions

- · Built-in low ambient, down to 5°F on 9k/12k/18k models, down to -4°F on 24k/36k models (Cooling mode)
- · Low ambient operation down to -4°F (Heating mode)







WIRED WALL CONTROLLER











PERFORMANCE RATINGS			Single Zone - Th	e Insider® Concealed D	ucted Heat Pumps	
SYSTEM MODEL NO.		FPHD093	FPHD123	FPHD183	FPHD243	FPHD363
INDOOR MODEL		FPHFD09A3A	FPHFD12A3A	FPHFD18A3A	FPHFD24A3A	FPHSD36A3A
OUTDOOR MODEL		FPHFR09A3A	FPHFR12A3A	FPHFR18A3A	FPHFR24A3A	FPHFR36A3A
SPECIFICATIONS						
CAPACITY COOLING (RATED)	Btu	9000	12000	18000	24000	36000
CAPACITY COOLING (MIN~MAX)	Btu	4850-11600	5800-13100	4200-21000	8600-25200	12500-37300
CAPACITY HEATING @47°F (RATED)	Btu	11000	12000	18000	28000	36000
CAPACITY HEATING @17°F (RATED)	Btu	6000	6600	12000	19200	26000
CAPACITY HEATING (MIN~MAX)	Btu	4340-12280	4400-14400	5600-24000	7600-28400	15000-39800
SENSIBLE HEAT RATIO	D.tu	76%	76%	76%	76%	76%
SEER		20.0	19.5	19.5	18.0	18.0
EER		12.00	11.00	11.80	10.50	10.90
COP (@47°F)		3.2	3.2	3.3	3.61	3.01
HSPF	•	10.00	10.00	10.00	11.00	9.50
ENERGY STAR		-	-	-	-	-
MOISTURE REMOVAL	Pts/h	2.0	3.0	5.0	1.9	7.61
AIRFLOW (LOW, MED, HIGH)	CFM	309/259/208	324/285/235	529/441/371	706/588/500	7.61 883/735/617
SOUND RATING - INDOOR H/M/L SOUND RATING - OUTDOOR	dB(A)	35/33/32 52	36/34/33 54	38/37/36 68	42/38/36 54	43/40/38 61
OPERATING RANGE (USATING)	°F	5-118	5-118	5-118	5-118	5-118
OPERATING RANGE (HEATING)		-4-75	-4-75	-4-75	-4-75	-4-75
EST. YEARLY OPERATING COST	\$	63	83	122	176	376
ELECTRICAL DATA	1	000/000 (0.1	000/000 / 0.4	000/000 /0.1	000/000 (0.4	000/000 / 0.1
POWER SOURCE		230/208-60-1	230/208-60-1	230/208-60-1	230/208-60-1	230/208-60-1
MINIMUM AMPACITY	Α	23.0	23.0	23.0	23.0	21.0
COOLING WATTS	W	750	1091	1670	2200	3300
COOLING AMPS		3.7	4.8	7.6	10.3	14.35
HEATING AMPS		3.2	4.8	7.3	8.7	15.2
MAX. TD FUSE/BREAKER	Α	15	20	20	35	45
POWER AND COMMUNICATION CABLE	No. x AWG	4 x 14AWG	4 x 14AWG	4 x 14AWG	4 x 14AWG	4 x 14AWG
REFRIGERATION SYSTEM	1					
REFRIGERANT		R410a	R410a	R410a	R410a	R410a
COMPRESSOR TYPE		Rotary	Rotary	Rotary	Rotary	Rotary
CONNECTIONS		Flare	Flare	Flare	Flare	Flare
LIQUID LINE O.D.	in	1/4	1/4	1/4	3/8	3/8
SUCTION LINE O.D.	in	3/8	3/8	1/2	5/8	3/4
FACTORY PRECHARGE	ft	25	25	25	25	25
REFRIGERANT CHARGE	OZ	33.5	45.9	56.5	75.0	111
MIN./MAX. LINE LENGTH	ft	10-82	10-82	10-98	10-164	10-164
MAX. HEIGHT DIFFERENCE	ft	33	49	49	98	98
DIMENSIONS & WEIGHT						
INDOOR UNIT		05.5/0 - : /- /	as n/a = : /- :		05.0/0/-	F4.4/0
WXHXD	in	35 7/8 x 7 1/2 x 17 5/8	35 7/8 x 7 1/2 x 17 5/8	46 1/2 x 7 1/2 x 17 5/8	35 3/8 x 10 5/8 x 28 3/8	51 1/8 x 13 3/4 x 31 1/2
NET WEIGHT	lbs	39.7	39.7	49.6	66.1	112.4
SHIPPING WEIGHT	lbs	46.3	46.3	57.3	77.2	132.3
OUTDOOR UNIT	T					
WXHXD	in	37 x 25 x 16 1/2	37 x 25 x 16 1/2	39 x 17 3/4 x 28 3/4	43 x 36 1/4 x 18 1/8	43 x 36 1/4 x 18 1/8
NET WEIGHT	lbs	75	75	108	155	192
SHIPPING WEIGHT	lbs	85	82	117	166	215
TOTAL NET WEIGHT	lbs	107	108	108	214.5	262.5
TOTAL SHIPPING WEIGHT	lbs	123.5	121	158	245.5	305.4

Your operating costs will depend on your utility rates and use. The estimated operating cost is based on a electricity cost of \$.12 per kWh. For more information, visit www.ftc.gov/energy.

Due to continuing research in new energy-saving technology, specifications are subject to change without notice.









MULTI ZONE | HEAT PUMPS

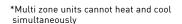
Friedrich multi zone systems utilize wall-mounted, ceiling cassette and concealed ducted models in up to 5 zones

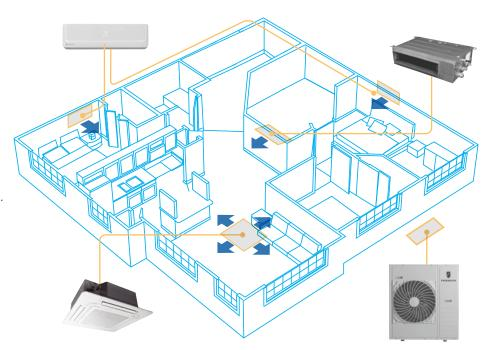
MULTI ZONE SYSTEMS PROVIDE TOTAL INSTALLATION FLEXIBILITY.

Zone cooling and heating provides unmatched customized comfort and energy savings

Occupants have the ability to set the temperature of each zone to their preferred comfort level*, or turn off units in unoccupied rooms without affecting other zones.

That's the beauty and efficiency of a Friedrich Ductless Multi Zone System.



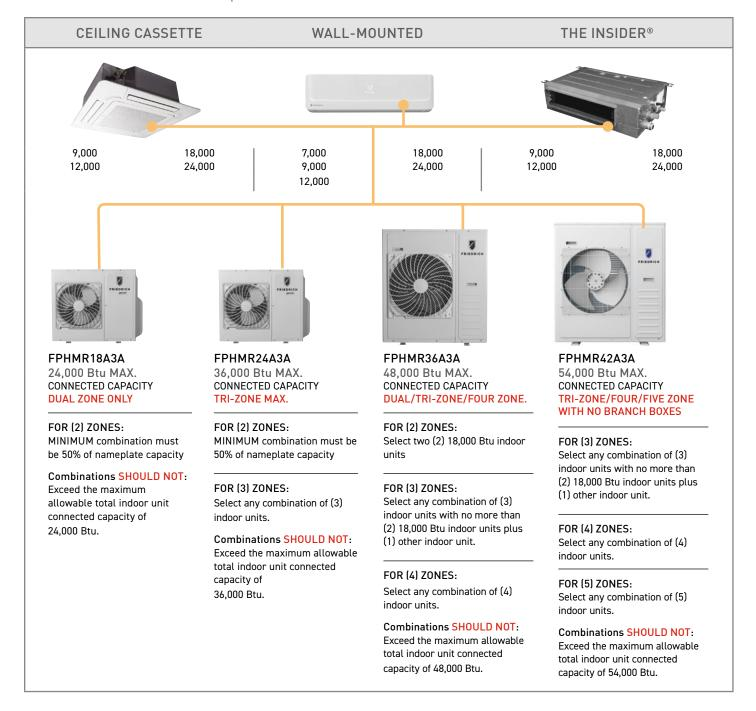


MULTI ZONE CONFIGURATION, AHRI RATINGS

	AHRI							
Friedrich Model	Reference Number	Indoor Type	System Capacity	EER	SEER	High Heat 47 °F	HSPF	Low Heat 17°F
	205150429	Non-ducted Indoor Units	18000	12.50	22.00	18000	11.00	12200
FPHMR18A3A	205150428	Ducted Indoor Units	18000	11.50	19.00	18000	9.60	12200
TTTIMITTOAGA	205150430	Mixed Ducted and Non-ducted Indoor Units	18000	12.00	20.50	18000	10.30	12200
	204101246	Non-ducted Indoor Units	24000	12.50	22.00	24000	11.00	15400
FPHMR24A3A	204005731	Ducted Indoor Units	24000	12.10	21.00	24000	10.00	15400
111111112471071	203999079	Mixed Ducted and Non-ducted Indoor Units	24000	12.30	21.50	24000	10.50	15400
	204101247	Non-ducted Indoor Units	32000	12.50	21.00	36000	11.00	23200
FPHMR36A3A	203996910	Ducted Indoor Units	32000	12.00	19.50	36000	10.80	22600
111111110071071	203999080	Mixed Ducted and Non-ducted Indoor Units	32000	12.25	20.25	36000	10.90	22600
	205141512	Non-ducted Indoor Units	42000	10.50	20.00	42000	10.00	24000
FPHMR42A3A	205141511	Ducted Indoor Units	41000	10.00	18.00	42000	9.50	24000
TTTTTTT4ZAOA	205141513	Mixed Ducted and Non-ducted Indoor Units	41500	10.25	19.00	42000	9.75	24000

MULTI ZONE | CONFIGURATION GUIDELINES

Select a combination of indoor units that does not exceed the maximum connected capacity, and is within the recommended parameters:



WORKSHEET EXAMPLE

MAX.CONDENSER CAPACITY	50% OF NAMEPLATE CAPACITY	ZONE 1 Unit Btu	ZONE 2 Unit Btu	ZONE 3 Unit Btu	ZONE 4 Unit Btu	ZONE 5 Unit Btu
24,000	12,000			DUAL ZO	NE ONLY	
36,000	18,000				TRI-ZONE MAX.	
48,000	24,000					4-ZONE MAX
54,000	27,000					

MULTI ZONE | ALLOWABLE CONFIGURATIONS



2 ZONES ONLY

FPHMR18A3A					
ZONE 1	1 ZONE 2 TOTAL				
7	7	14			
7	9	16			
7	12	19			
9	9	18			
9	12	21			
12	12	24			

OUTDOOR UNITS

18000 BTU

24000 BTU Max. connected capacity

24000 BTU

36000 BTU Max. connected capacity

36000 BTU

48000 BTU Max. connected capacity

42000 BTU

54000 BTU Max. connected capacity

Select the outdoor unit that is applicable to the number of indoor spaces you want to condition. Mix-and-match flexibility lets you select the type of indoor units best suited to the application. Select from wall-mounted, ceiling cassette or concealed ducted heat pumps.

INDOOR UNITS



Wall-mounted



Ceiling cassette



Concealed ducted



2 OR 3 ZONES

FPHMR2	FPHMR243A					
ZONE 1	ZONE 2	ZONE 3	TOTAL			
7	7		14			
7	9		16			
7 7 7 7	12		19			
7	12 18		25			
9 9 9	9 12 18		18			
9	12		21			
	18		27			
9	24 12 18		33			
12 12	12		24			
12	18		30			
18	18 7 7 7 7 7 9		36			
7	7	7	21			
7	7	9	23			
7	7	12	26			
7	7	18	32			
7	9	9	25			
7	9	12	28			
7	9	18	34			
18 7 7 7 7 7 7 7 7 7 7 7 9	12	12	16 19 25 18 21 27 33 24 30 36 21 23 26 32 25 28 34 31 37 27 30			
7	12	18	37			
9	9	9	27			
9	9	12 18	30			
9 9	9	18	36			
9	12	12	33			
12	12	12	36			

Floating Air® Multi Zone allowable combinations that exceed our 100% ratio.

MODEL	BTU
FPHMW07A3B	7000
FPHFW09A3B	9000
FPHFW12A3B	12000
FPHFW18A3B	18000
FPHFW24A3B	24000

MODEL	BTU
FPHFC09A3B	9000
FPHFC12A3B	12000
FPHFC18A3B	18000
FPHFC24A3B	24000

MODEL	BTU
FPHFD09A3A	9000
FPHFD12A3A	12000
FPHFD18A3A	18000
FPHFD24A3A	24000



2, 3 OR 4 ZONES

FPHMR36A3A ZONE 1 ZONE 2 ZONE 3 ZONE 4 TOTAL 18 18 36 7 7 21 7 7 9 23 7 7 12 26 7 7 18 32 7 9 9 25 7 9 12 28 7 9 12 28 7 9 18 34 7 9 18 34 7 9 18 34 7 9 18 34 7 9 18 34 7 12 18 37 7 12 18 37 7 12 24 43 7 18 24 49 9 9 12 30 9 9 12 33 9	-				
18 18 36 7 7 7 7 7 9 23 7 7 7 7 12 26 7 7 7 7 18 38 7 9 9 9 25 7 9 12 28 34 34 7 9 12 28 34 34 7 9 12 28 34 34 7 9 12 18 34 34 7 12 12 12 12 31 7 12 12 18 24 49 9 9 9 18 24 49 9 9 12 33 36 9 9 12 33 39 9 12 12 33 39 <tr< th=""><th>FPHMR3</th><th>6A3A</th><th></th><th></th><th></th></tr<>	FPHMR3	6A3A			
18 18 36 7 7 7 7 7 9 23 7 7 7 7 12 26 3 7 7 18 32 3 7 7 18 38 3 3 7 9 12 24 34 7 9 12 28 34 7 9 12 28 34 7 9 12 12 12 31 7 12 12 13 37 7 12 12 18 24 49 9 9 9 18 24 49 9 9 12 24 42 9 9 18 36 9 9 12 18 39 9 12 18	ZONE 1	ZONE 2	ZONE 3	ZONE 4	TOTAL
7 7 7 9 23 7 7 12 26 7 7 7 18 32 38 7 9 9 25 7 9 12 28 7 9 12 28 34 40 34 40 34 40 34 40 34 40 34 40 34 40 34 40 34 40 34 40 34 40 34 40 37 12 24 40 37 12 12 33 34 40 37 34 43 37 31 34 43 37 31 32 44 43 37 31 38 34 37 30 39 32 37 30 39 32 37 30 39 32 32 39 32 33 39 32 45 31 38 39<	18				
7 7 12 26 7 7 18 32 7 7 24 38 7 9 9 25 7 9 12 28 7 9 18 34 7 9 18 34 7 9 18 34 7 9 18 34 7 9 18 34 7 12 18 37 7 12 18 37 7 18 24 49 9 9 9 27 9 9 12 30 9 9 18 36 9 9 18 34 9 12 12 33 9 12 12 33 9 12 12 48 12 12 18 34	7	7	7		21
7 7 18 32 7 7 24 38 7 9 9 25 7 9 12 28 7 9 12 28 7 9 12 33 7 12 12 31 7 12 18 37 7 12 24 40 7 12 24 43 7 18 24 49 9 9 9 27 9 9 12 30 9 9 12 30 9 9 12 33 9 9 12 33 9 12 18 34 9 12 18 39 9 12 18 39 9 12 18 42 12 18 24 51 <th></th> <th></th> <th></th> <th></th> <th></th>					
7 7 24 38 7 9 9 25 7 9 12 28 7 9 18 34 7 9 24 40 7 12 12 31 7 12 18 37 7 12 24 43 7 18 24 49 9 9 9 27 9 9 12 30 9 9 12 30 9 9 18 34 42 9 12 12 33 9 12 18 39 9 12 18 39 9 12 12 42 9 12 12 43 18 34 43 18 18 18 18 7 7 7 7	7		12		26
7 9 9 12 28 7 9 12 28 34 7 9 24 40 34 7 12 12 33 37 12 18 37 7 12 18 37 18 24 49 9 9 9 27 9 9 12 30 9 9 12 30 9 9 12 30 9 9 12 30 9 9 12 30 9 9 12 30 9 9 12 30 9 9 12 30 9 9 12 30 9 9 12 42 42 49 9 12 12 33 39 12 18 32 42 45 45 45 45 44 45 44 54 44 54 54 48 12 18	7				
7 9 12 28 7 9 18 34 7 9 24 40 7 12 12 31 7 12 18 37 7 12 24 43 7 18 24 49 9 9 9 27 9 9 12 30 9 9 12 30 9 9 12 30 9 9 12 30 9 9 12 30 9 9 18 36 9 9 12 33 9 12 12 33 9 12 12 33 9 12 12 42 9 18 24 51 12 12 18 42 12 12 18 42 </th <th>7</th> <th></th> <th></th> <th></th> <th></th>	7				
7 9 18 34 7 9 24 40 7 12 12 31 7 12 18 37 7 12 24 43 7 18 24 49 9 9 9 27 9 9 9 27 9 9 9 27 9 9 12 30 9 9 12 30 9 9 12 30 9 9 12 33 9 12 18 36 9 9 12 33 9 12 18 39 12 12 18 39 12 12 18 42 12 12 18 42 12 12 18 44 12 12 48	7		12		
7 9 24 40 7 12 12 31 7 12 18 37 7 12 24 43 7 18 24 49 9 9 9 27 9 9 9 27 9 9 12 30 9 9 12 30 9 9 12 30 9 9 12 30 9 9 12 33 9 9 12 33 9 12 18 39 9 12 18 39 9 12 18 42 12 12 18 42 12 12 18 42 12 12 18 44 12 12 18 44 12 13 44					
7 12 12 18 37 7 12 24 43 7 18 24 49 9 9 9 27 9 9 12 30 9 9 18 36 9 9 12 33 9 12 12 33 9 12 12 33 9 12 18 39 9 12 18 39 9 12 18 39 12 12 18 42 12 12 18 42 12 18 24 51 12 18 24 51 12 18 24 54 12 18 24 54 18 18 18 18 7 7 7 18 18 18 18 39					
7 12 18 37 7 12 24 43 7 18 24 49 9 9 9 27 9 9 9 12 9 9 12 30 9 9 12 32 9 12 12 33 9 12 18 39 9 12 18 39 9 12 18 39 9 12 18 39 9 12 18 42 12 12 12 36 12 12 18 42 12 12 18 42 12 12 18 42 12 12 18 44 18 18 18 7 7 7 28 7 7 7 7 12 33	7	12			
7 12 24 43 7 18 24 49 9 9 9 27 9 9 9 27 9 9 9 27 9 9 9 27 9 9 9 27 9 9 9 12 36 9 9 12 12 39 9 12 12 33 9 12 24 45 51 12 12 12 36 42 45 12 12 12 36 42 48 42 42 48 42 42 48 42 48 42 42 48 42 48 42 48 42 48 42 48 42 48 42 48 42 48 42 48 42 48 42 48 42 <td< th=""><th></th><th>12</th><th></th><th></th><th></th></td<>		12			
9 9 9 12 30 9 9 18 36 9 9 24 42 9 12 12 33 9 12 18 39 9 12 24 45 9 18 24 51 12 12 12 36 12 12 18 42 12 12 18 42 12 12 18 42 12 12 18 42 12 12 18 42 12 12 24 48 12 12 24 48 12 18 18 18 7 43 18 18 18 7 7 7 28 7 7 7 7 9 30 30 30 30 30 30 30 30 30 30 30 30 30 30 30 30 30	7	12	24		
9 9 12 30 9 9 18 36 9 9 24 42 9 12 12 33 9 12 18 39 9 12 24 45 9 18 24 51 12 12 12 36 12 12 18 42 12 12 18 42 12 12 24 48 12 12 24 48 12 12 24 48 12 12 24 48 12 18 24 54 18 18 7 43 43 18 18 18 7 7 7 28 7 7 7 7 7 28 7 7 7 28 7 7 7 28 7 7 7 12 33 39 9 9 32 7		18	24		
9 9 18 36 9 9 24 42 9 12 12 33 9 12 18 39 9 12 24 45 9 18 24 51 12 12 12 18 42 12 12 18 42 48 12 12 24 48 42 12 12 24 48 42 12 12 24 48 42 48 12 12 24 48 42 44 44 44 48 42 44 48 42					
9 9 24 42 9 12 12 33 9 12 18 39 9 12 24 45 9 18 24 51 12 12 12 18 42 12 12 18 42 48 12 12 24 48 42 12 12 24 48 42 12 12 18 42 48 42 12 18 24 54 48 42 48 42 48 42 48 42 48 42 48 42 48 42 48 42 48 42 48 42 48 42 48 42 48 42 48 42 48 42 48 43 48 45 48 45 48 45 48 45 48 45 48 45 48 45 48 47 7 7 7 7 <td< td=""><th>9</th><td></td><td></td><td></td><td></td></td<>	9				
9 12 12 18 39 9 12 24 45 9 18 24 51 12 12 12 36 12 12 18 42 12 12 24 48 12 18 24 54 18 18 7 43 18 18 7 43 18 18 7 43 18 18 9 45 18 18 12 48 7 7 7 28 7 7 7 28 7 7 7 28 7 7 7 12 33 7 7 7 18 39 7 7 7 12 33 7 7 7 12 12 35 7 7 9					
9 12 18 39 9 12 24 45 9 18 24 51 12 12 12 36 12 12 18 42 12 12 24 48 12 18 24 54 18 18 7 43 18 18 7 43 18 18 9 45 18 18 12 48 7 7 7 7 28 7 7 7 7 28 7 7 7 9 30 7 7 7 12 33 7 7 7 12 33 7 7 7 18 39 7 7 7 12 33 7 7 7 12 12 35 7 7 9 9 18 41 7 7					
9 12 24 45 9 18 24 51 12 12 12 36 12 12 18 42 12 12 24 48 12 18 24 54 18 18 7 43 18 18 7 43 18 18 9 45 18 18 9 45 18 18 9 45 18 18 9 45 18 18 9 45 18 18 9 45 18 18 12 48 7 7 7 28 7 7 7 28 7 7 7 12 33 7 7 7 12 33 39 7 7 7 12 12 38					
9 18 24 51 12 12 12 36 12 12 18 42 12 12 24 48 12 18 24 54 18 18 7 43 18 18 9 45 18 18 12 48 7 7 7 7 28 7 7 7 9 30<	9	12			
12 12 12 18 42 12 12 18 42 48 12 18 24 54 54 18 18 18 7 43 43 18 18 18 9 45 48 45 48 45 48 45 48 47 7 7 7 28 7 7 7 7 28 7 7 7 28 7 7 7 28 7 7 7 28 7 7 7 28 7 7 28 7 7 7 28 7 7 28 7 7 28 7 7 28 7 7 12 33 7 7 7 18 39 7 7 12 33 7 7 7 12 33 34 44 7 7 7 12 12	7 Q				
12 12 18 42 12 12 24 48 12 18 24 54 18 18 18 7 43 18 18 18 9 45 18 18 12 48 7 7 7 7 28 7 7 7 9 30 7 7 7 9 30 7 7 7 12 33 7 7 7 18 39 7 7 7 18 39 7 7 7 12 33 7 7 9 9 32 7 7 12 12 35 7 7 9 18 41 7 7 9 18 44 7 7 12 12 38 7 7 12 12 34 7 7 12 12 <th></th> <td>12</td> <td></td> <td></td> <td></td>		12			
12 12 24 48 12 18 24 54 18 18 7 43 18 18 12 48 18 18 12 48 7 7 7 7 28 7 7 7 9 30 7 7 7 9 30 7 7 7 12 33 7 7 7 18 39 7 7 7 18 39 7 7 7 12 33 7 7 9 9 32 7 7 9 9 32 7 7 9 9 32 7 7 9 9 32 7 7 9 18 41 7 7 12 12 38 7 7	12	12			
12 18 24 54 18 18 7 43 18 18 9 45 18 18 12 48 7 7 7 7 28 7 7 7 9 30 7 7 7 12 33 7 7 7 18 39 7 7 7 18 39 7 7 7 12 33 7 7 7 12 33 7 7 9 9 32 7 7 9 9 32 7 7 12 12 35 7 7 9 18 41 7 7 12 18 44 7 7 12 18 44 7 7 12 18 44 7 <th>12</th> <td>12</td> <td></td> <td></td> <td></td>	12	12			
18 18 18 12 48 7 7 7 7 28 7 7 7 7 9 30 7 7 7 9 30 30 30 37 7 7 12 33 39 32 37 7 7 18 39 39 32 37 7 7 24 45 45 37 7 9 9 32 32 37 7 9 18 41 47 7 7 9 18 41 47 7 7 9 18 41 47 7 7 12 12 38 44 47 7 7 12 12 38 44 47 7 7 12 12 38 44 47 7 7 12 12 38 44 47 7 7 12 12 38 44 47 7 7 12 12 38 44 47 37 9 9 </td <th></th> <td></td> <td>24</td> <td></td> <td></td>			24		
18 18 18 12 48 7 7 7 7 28 7 7 7 7 9 30 7 7 7 9 30 30 30 37 7 7 12 33 39 32 37 7 7 18 39 39 32 37 7 7 24 45 45 37 7 9 9 32 32 37 7 9 18 41 47 7 7 9 18 41 47 7 7 9 18 41 47 7 7 12 12 38 44 47 7 7 12 12 38 44 47 7 7 12 12 38 44 47 7 7 12 12 38 44 47 7 7 12 12 38 44 47 7 7 12 12 38 44 47 37 9 9 </td <th>18</th> <td>18</td> <td>7</td> <td></td> <td>43</td>	18	18	7		43
7 7 7 7 28 7 7 7 9 30 7 7 7 12 33 7 7 7 18 39 7 7 7 24 45 7 7 9 9 32 7 7 9 9 32 7 7 9 18 41 7 7 9 18 41 7 7 9 24 47 7 7 12 12 38 7 7 12 18 44 7 7 12 18 44 7 7 12 24 50 7 9 9 9 34 33 7 9 9 12 37 7 9 9 12 37 7 9 9 12 40 7 9 12 18 46			9		45
7 7 7 9 30 7 7 7 12 33 7 7 7 18 39 7 7 7 24 45 7 7 9 9 32 7 7 12 12 35 7 7 9 18 41 7 7 9 18 41 7 7 9 24 47 7 7 12 18 44 7 7 12 18 44 7 7 12 24 50 7 9 9 9 34 7 9 9 12 37 7 9 9 18 43 7 9 9 12 40 7 9 12 12 40 7 9 12			12		
7 7 7 12 33 7 7 7 18 39 7 7 7 24 45 7 7 9 9 32 7 7 12 12 35 7 7 9 18 41 7 7 9 24 47 7 7 12 12 38 7 7 12 18 44 7 7 12 18 44 7 7 12 18 44 7 7 12 18 44 7 9 9 9 34 37 7 9 9 18 43 7 9 9 18 43 7 9 12 12 40 7 9 12 18 46 7 9	7		7		28
7 7 7 18 39 7 7 7 24 45 7 7 9 9 32 7 7 12 12 35 7 7 9 18 41 7 7 9 24 47 7 7 12 12 38 7 7 12 18 44 7 7 12 18 44 7 7 12 24 50 7 9 9 9 34 7 9 9 9 34 7 9 9 9 18 43 7 9 9 12 12 40 7 9 12 12 40 7 9 12 18 46 7 9 12 18 46 7 9 12 12 43 7 12 12 12			7		
7 7 7 24 45 7 7 9 9 32 7 7 12 12 35 7 7 9 18 41 7 7 12 12 38 7 7 12 18 44 7 7 12 18 44 7 7 12 24 50 7 9 9 9 34 7 9 9 9 34 7 9 9 12 37 7 9 9 12 37 7 9 9 12 40 7 9 12 12 40 7 9 12 18 46 7 9 12 18 46 7 9 12 12 43 7 12 12 <th>-/</th> <td>'/</td> <td>'/</td> <td></td> <td>33</td>	-/	'/	'/		33
7 7 9 9 32 7 7 12 12 35 7 7 9 18 41 7 7 9 24 47 7 7 12 12 38 7 7 12 18 44 7 7 12 24 50 7 9 9 9 34 7 9 9 12 37 7 9 9 12 37 7 9 9 18 43 7 9 9 12 40 7 9 12 12 40 7 9 12 18 46 7 9 12 18 46 7 9 12 12 43 7 12 12 12 43 7 12 12 </td <th></th> <td></td> <td></td> <td></td> <td></td>					
7 7 12 12 35 7 7 9 18 41 7 7 9 24 47 7 7 12 12 38 7 7 12 18 44 7 7 12 24 50 7 9 9 9 34 7 9 9 12 37 7 9 9 12 37 7 9 9 18 43 7 9 9 12 40 7 9 12 18 46 7 9 12 18 46 7 9 12 12 43 7 12 12 12 43 7 12 12 12 43 7 12 12 12 39 9 9 9					
7 7 9 18 41 7 7 9 24 47 7 7 12 12 38 7 7 12 18 44 7 7 12 24 50 7 9 9 9 34 7 9 9 12 37 7 9 9 12 37 7 9 9 18 43 7 9 9 12 40 7 9 12 12 40 7 9 12 18 46 7 9 12 18 46 7 9 12 12 43 7 12 12 12 43 7 12 12 18 49 9 9 9 9 36 9 9 9 <th>7</th> <td>7</td> <td>12</td> <td>12</td> <td></td>	7	7	12	12	
7 7 9 24 47 7 7 12 12 38 7 7 12 18 44 7 7 12 24 50 7 9 9 9 34 7 9 9 12 37 7 9 9 18 43 7 9 9 18 43 7 9 9 12 40 7 9 12 12 40 7 9 12 18 46 7 9 12 18 46 7 9 12 12 43 7 12 12 12 18 49 9 9 9 9 36 9 9 9 36 9 9 9 12 39 9 9 9 18 45 9 <th></th> <td></td> <td></td> <td></td> <td></td>					
7 7 12 18 44 7 7 12 24 50 7 9 9 9 34 7 9 9 12 37 7 9 9 18 43 7 9 9 24 49 7 9 12 12 40 7 9 12 18 46 7 9 12 12 43 7 9 12 12 43 7 9 12 12 43 7 12 12 12 43 9 9 9 9 36 9 9 9 9 36 9 9 9 12 39 9 9 9 12 39 9 9 9 12 42 9 9 12					
7 7 12 18 44 7 7 12 24 50 7 9 9 9 34 7 9 9 12 37 7 9 9 18 43 7 9 9 24 49 7 9 12 12 40 7 9 12 18 46 7 9 12 12 43 7 9 12 12 43 7 9 12 12 43 7 12 12 12 43 9 9 9 9 36 9 9 9 9 36 9 9 9 12 39 9 9 9 12 39 9 9 9 12 42 9 9 12	7	7	12		
7 7 12 24 50 7 9 9 9 34 7 9 9 12 37 7 9 9 18 43 7 9 9 24 49 7 9 12 12 40 7 9 12 18 46 7 9 12 12 43 7 12 12 12 43 7 12 12 12 43 9 9 9 9 36 9 9 9 9 12 39 9 9 9 12 39 9 9 9 18 45 9 9 9 12 42 9 9 12 12 42 9 9 12 18 48 9 9 <th></th> <td></td> <td></td> <td></td> <td></td>					
7 9 9 9 34 7 9 9 12 37 7 9 9 18 43 7 9 9 24 49 7 9 12 12 40 7 9 12 18 46 7 9 12 12 43 7 12 12 12 43 7 12 12 18 49 9 9 9 9 36 9 9 9 12 39 9 9 9 12 39 9 9 9 18 45 9 9 12 12 42 9 9 12 18 48 9 9 12 18 48 9 9 12 12 45 9 12 12 12 45 9 12 12 12 45 <tr< td=""><th>7</th><td>7</td><td></td><td></td><td>50</td></tr<>	7	7			50
7 9 9 24 49 7 9 12 12 40 7 9 12 18 46 7 9 12 24 52 7 12 12 12 13 49 9 9 9 9 36 9 9 9 12 39 9 9 9 12 39 9 9 9 18 45 9 9 9 12 12 42 9 9 12 12 42 9 9 12 18 48 9 9 12 12 45 9 12 12 12 45 9 12 12 12 45	7	9	9	9	34
7 9 9 24 49 7 9 12 12 40 7 9 12 18 46 7 9 12 24 52 7 12 12 12 13 49 9 9 9 9 36 9 9 9 12 39 9 9 9 12 39 9 9 9 18 45 9 9 9 12 12 42 9 9 12 12 42 9 9 12 18 48 9 9 12 12 45 9 12 12 12 45 9 12 12 12 45		9	9	12	
7 9 9 9 24 49 7 9 12 12 40 7 9 12 18 46 7 9 12 24 52 7 12 12 12 13 49 9 9 9 9 9 36 9 9 9 9 12 39 9 9 9 12 39 9 9 9 12 39 9 9 9 12 39 9 9 9 12 39 9 9 9 14 45 9 9 9 12 12 42 9 9 9 12 18 48 9 9 9 12 12 42 9 9 9 12 18 48 9 9 9 12 12 45 9 9 12 12 18 48	7	9	9	18	43
7 9 12 18 46 7 9 12 24 52 7 12 12 12 12 43 7 12 12 18 49 9 9 9 9 36 9 9 9 12 39 9 9 9 12 39 9 9 9 12 39 9 9 9 12 45 9 9 12 12 42 9 9 12 12 48 9 9 12 12 45 9 12 12 12 18 9 12 12 18 51	7	9	9	24	49
9 9 9 9 36 9 9 9 12 39 9 9 9 18 45 9 9 9 24 51 9 9 12 12 42 9 9 12 18 48 9 9 12 24 54 9 12 12 12 45 9 12 12 18 51	7	9	12	12	40
9 9 9 9 36 9 9 9 12 39 9 9 9 18 45 9 9 9 24 51 9 9 12 12 42 9 9 12 18 48 9 9 12 24 54 9 12 12 12 45 9 12 12 18 51	7	9	12	18	46
9 9 9 9 36 9 9 9 12 39 9 9 9 18 45 9 9 9 24 51 9 9 12 12 42 9 9 12 18 48 9 9 12 24 54 9 12 12 12 45 9 12 12 18 51	7	12	12	12	//2
9 9 9 9 36 9 9 9 12 39 9 9 9 18 45 9 9 9 24 51 9 9 12 12 42 9 9 12 18 48 9 9 12 24 54 9 12 12 12 45 9 12 12 18 51	7	12	12	12	/.0
9 9 9 12 39 9 9 9 18 45 9 9 9 24 51 9 9 12 12 42 9 9 12 18 48 9 9 12 24 54 9 12 12 12 45 9 12 12 18 51		9	9		36
9 9 9 24 51 9 9 12 12 42 9 9 12 18 48 9 9 12 24 54 9 12 12 12 45 9 12 12 18 51	9	9	9	12	39
9 9 9 24 51 9 9 12 12 42 9 9 12 18 48 9 9 12 24 54 9 12 12 12 45 9 12 12 18 51	9	9	9	18	45
9 9 12 12 42 9 9 12 18 48 9 9 12 24 54 9 12 12 12 45 9 12 12 12 18 51 12 12 12 12 48 12 12 12 18 54	9	9	9	24	51
9 9 12 18 48 9 9 12 24 54 9 12 12 12 45 9 12 12 12 18 51 12 12 12 12 48 12 12 12 18 54	9	9	12	12	42
9 9 12 24 54 9 12 12 12 45 9 12 12 18 51 12 12 12 12 48 12 12 12 18 54	9	9	12	18	48
9 12 12 12 45 9 12 12 18 51 12 12 12 12 48 12 12 12 18 54	9	9	12	24	54
9 12 12 18 51 12 12 12 12 48 12 12 12 18 54	9	12	12	12	45
12 12 12 12 48 12 12 12 18 54	9	12	12		51
12 12 12 18 54	12	12	12	12	
	12	12	12	18	54

MULTI ZONE | ALLOWABLE CONFIGURATIONS

FRUMP					
FPHMR4		ì	ì		
ZONE 1	ZONE 2	ZONE 3	ZONE 4	ZONE 5	TOTAL
7	7	7			21
7	7	9			23
7	7	12 18			26
7	7	24			32 38
7	9	9			25
7	9	12			28
7	9	18			34
7	9	24			40
7	12	12			31
7	12	18			37
7	12	24			43
7	18 18	18 24			43 49
9	9	9			27
9	9	12			30
9	9	18			36
9	9	24			42
9	12	12			33
9	12	18			39
9	12	24			45
9	18	18			45 51
12	18 12	24 12			51 36
12	12	18			42
12	12	24			48
12	18	18			48
12	18	24			54
7	7	7	7		28
7	7	7	9		30
7	7	7	12		33
7	7	7	18 24		39 45
7	7	9	9		32
7	7	9	12		35
7	7	9	18		41
7	7	9	24		47
7	7	12	12		38
7	7	12	18		44
7	7	12	24		50
7	9	18 9	9		34
7	9	9	12		37
			18		43
7	9 9	9	24		49
7	9	12	12		40
7	9	12 12	18		46
	9	12	24		52 58
7	9	18	24		43
7	12 12	12 12 12	12 18		43
7	12	12	24		55
7	12	18	24		61
9	9	9	24 9		36
9	9	9	12		39
9	9	9	18		45
9	9	9	24		51
9	9	12	12 18		42 48
9	9	12 12	24		48 54
9	9	18	24		60
9	12	12	12		45
9	12	12	18		51
9	12 12 12	12 12	24		51 57
9	12	I 18	24		63
12	12 12	12	12		48
12	12	12	18		54

FPHMR42A3A							
ZONE 1	ZONE 2	ZONE 3	ZONE 4	ZONE 5	TOTAL		
7	7	7	7	7	35		
7	7	7	7	9	37		
7	7	7	7	12	40		
7	7	7	7	18	46		
7	7	7	7	24	52		
7	7	7	9	9	39		
7	7	7	9	12	42		
7	7	7	9	18	48		
7	7	7	9	24	54		
7	7	7	12	12	45		
7	7	7	12	18	51		
7	7	9	9	9	41		
7	7	9	9	12	44		
7	7	9	9	18	50		
7	7	9	12	12	47		
7	7	12	12	12	50		
7	9	9	9	9	43		
7	9	9	9	12	46		
7	9	9	9	18	52		
7	9	9	12	12	49		
7	9	12	12	12	52		
9	9	9	9	9	45		
9	9	9	9	12	48		
9	9	9	9	18	54		
9	9	9	12	12	51		
9	9	12	12	12	54		



3, 4 OR 5 ZONES

MULTI ZONE | WALL-MOUNTED HEAT PUMPS

The contractor's line with extensive features to make installation and service faster and easier. Exceptional efficiency and dependable performance.







Built-in Wi-Fi for control anytime, anywhere

- Easy to use FriedrichGo[™] app
- · Create customizable, 7-day schedules
- · Control with smartphone
- · Compatible with Amazon Alexa and Google Home



WIRELESS REMOTE WITH THE ABILITY TO CHANGE TO A COOL-ONLY REMOTE

Features for comfort and convenience

- Precision Inverter® technology (variable speed compressor)
- Fast Pro® design for the fastest access for maintenance of any wallmounted ductless system
- · Soft start compressor
- · BLDC motor
- · Auto Clean indoor coil
- · Cooling/Heating/Fan/Auto mode
- · Surge Cool/Heat
- · Natural air flow
- · Ultra quiet operation
- · Sleep mode
- · Auto restart
- · Auto changeover
- · 24-hour on/off timer
- · ENERGY STAR® qualified model
- · Hidden display (only visible during operation)

Operates in extreme conditions

- · Low ambient operation down to 14°F (Cooling mode)
- · Low ambient operation down to -13°F (Heating mode)
- · Low temperature compressor startup protection



FPHMR18A3A, FPHMR24A3A



FPHMR36A3A



FPHMR42A3A

















PERFORMANCE RATINGS	Multi Zone Wall-Mounted - Heat Pumps						
		7k	9k	12k	18k	24k	
INDOOR MODEL		FPHMW07A3B	FPHFW09A3B	FPHFW12A3B	FPHFW18A3B	FPHFW24A3B	
SPECIFICATIONS							
CAPACITY COOLING (RATED)	Btu	7000	9000	12000	18000	24000	
CAPACITY HEATING (RATED)	Btu	8500	9500	13000	19000	24200	
MOISTURE REMOVAL	Pts/h	2.5	2.5	3.2	4.2	5.3	
AIRFLOW	CFM	424/382/323/247	424/382/323/247	424/382/323/247	618/565/482/382	735/665/559/441	
SOUND RATING (HIGH/MED/LOW)	dB-A	38/32/29	38/32/29	39/32/29	45/41/37	48/45/40	
ELECTRICAL DATA							
POWER SOURCE	V-Hz-Phase	230/208~60-1	230/208~60-1	230/208~60-1	230/208~60-1	230/208~60-1	
REFRIGERATION SYSTEM							
CONNECTIONS		Flare	Flare	Flare	Flare	Flare	
LIQUID LINE O.D.	in	1/4	1/4	1/4	1/4	3/8	
SUCTION LINE O.D.	in	3/8	3/8	3/8	1/2	5/8	
DIMENSIONS & WEIGHT							
WxHxD	in		37 ³ / ₈ "x 10 ³ / ₄ "x 8 ¹ / ₈ "		48"x 125/8"x 91/4"	48"x 12 ⁵ /8"x 9 ¹ /4"	
NET WEIGHT	lbs	18.7	18.7	18.7	32	32	
SHIPPING WEIGHT	lbs	24.3	24.3	24.3	37.5	37.5	

PERFORMANCE RATINGS		Multi Outdoor			
		18k	24k	36k	42K
OUTDOOR MODEL		FPHMR18A3A	FPHMR24A3A	FPHMR36A3A	FPHMR42A3A
SPECIFICATIONS				1	
POWER SOURCE		208~230/60/1	208~230/60/1	208~230/60/1	208~230/60/1
EST. YEARLY OPERATING COST	\$	\$90	\$172	\$259	\$277
RUNNING CURRENT COOLING RATED	А	6.5	8.7	11	17.5
RUNNING CURRENT HEATING RATED	Α	7.3	8.7	13	17
POWER INPUT COOLING MIN. – RATED – MAX.	W	1440 (510~2610)	1920 (420~2640)	2520 (700~5000)	4020 (700~5000)
POWER INPUT HEATING MIN. – RATED – MAX.	W	1530 (450~3510)	1920 (420~4020)	3060 (600~6000)	3870 (600~6000)
POWER AND COMMUNICATION CABLE	No. x AWG	4 x 14AWG	4 x 14AWG	4 x 14AWG	4 x 14AWG
DIMENSIONS W x H x D	in	33 ⁷ /8 x 26 ³ /8 x 12 ¹ / ₄	37 ³ /8 x 33 x 13 ³ /8	37 ³ /8 x 41 ³ /8 x 13 ³ /8	37 ³ /8 x 41 ³ /8 x 13 ³ /8
NET WEIGHT	lbs	108	159	186	196
SHIPPING WEIGHT	lbs	119	170	216	225
REFRIGERATION SYSTEM					
REFRIGERANT		R410A	R410A	R410A	R410A
FACTORY PRECHARGE	OZ	63	81	106	120
FACTORY PRECHARGE	ft	50	75	100	125
LIQUID LINE O.D.	in	1/4	1/4	1/4	1/4
SUCTION LINE O.D.	in	3/8	3/8	3/8	3/8
MIN./MAX. LINE LENGTH (EACH)	ft	25/82	25/66	25/66	25/66
LINE LENGTH (TOTAL)	ft	164	197	197	262
MAX. HEIGHT DIFFERENCE	ft	49	49	49	49
SOUND PRESSURE LEVEL COOLING	dB	55	59	59	59
SOUND PRESSURE LEVEL HEATING	Α	55	59	59	59
OPERATING RANGE COOLING	°F DB	14~115	14~115	14~115	14~115
OPERATING RANGE HEATING	°F WB	-13~75	-13~75	-13~75	4-75
MINIMUM AMPACITY	Α	21A	25A	32A	35A
MAX. TD FUSE/BREAKER	А	30A	30A	50A	50A

Your operating costs will depend on your utility rates and use. The estimated operating cost is based on a electricity cost of \$.12 per kWh. For more information, visit www.ftc.gov/energy.

Due to continuing research in new energy-saving technology, specifications are subject to change without notice.







MULTI ZONE | CEILING CASSETTE HEAT PUMPS

Compact cassette units install in a drop ceiling and mount flush to the ceiling for a clean look and efficient installation.







built-in Wi-Fi for control anytime, anywhere

- Easy to use FriedrichGo[™] app
- · Create customizable, 7-day schedules
- · Control with smartphone
- · Compatible with Amazon Alexa and Google Home

NOTE: Cassette grilles are sold separately.

Features for comfort and convenience

- · 24-hour on/off timer
- Precision Inverter® technology (variable speed compressor)
- · Soft start compressor
- · Natural air flow
- · 4-way cooling
- · Surge Cool/Heat
- · Cooling/Heating/Fan mode
- · Dry mode
- · Sleep mode
- · Independent vane control
- · 3 fan speeds
- · Ultra-quiet turbo fan
- · Evaporator frost control
- · Auto restart
- · Auto changeover
- · DiamonBlue Advanced Corrosion Protection[®]
- · Clean, modern look
- · Flexible installation
- · ENERGY STAR® qualified models
- · Precise air distribution

Operates in extreme conditions

- · Built-in low ambient standard, down to 14°F (Cooling mode)
- · Low ambient operation down to -13°F (Heating mode)
- · Low temperature compressor startup protection



WIRELESS REMOTE WITH THE ABILITY TO CHANGE TO A COOL-ONLY REMOTE



FPHMR18A3A, FPHMR24A3A



FPHMR36A3A



FPHMR42A3A













PERFORMANCE RATINGS	Multi Zone Cassette - Heat Pumps				
		9k	12k	18k	24k
INDOOR MODEL		FPHFC09A3B	FPHFC12A3B	FPHFC18A3B	FPHFC24A3B
SPECIFICATIONS			<u> </u>		
CAPACITY COOLING (RATED)	Btu	9000	12000	18000	24000
CAPACITY HEATING (RATED)	Btu	10200	13500	20400	27000
MOISTURE REMOVAL	Pts/h	1.9	2.5	3.2	5.0
AIRFLOW (HIGH)	CFM	306	471	559	1100
SOUND RATING (MAXMIN.)	dB-A	40/28	40/28	40/28	40/28
ELECTRICAL DATA					
POWER SOURCE	V-Hz-Phase	230/208-60-1	230/208-60-1	230/208-60-1	230/208-60-1
POWER AND COMMUNICATION CABLE	No. x AWG	4 x 14AWG	4 x 14AWG	4 x 14AWG	4 x 14AWG
REFRIGERATION SYSTEM					
CONNECTIONS		Flare	Flare	Flare	Flare
LIQUID LINE O.D.	in	1/4	1/4	1/4	3/8
SUCTION LINE O.D.	in	3/8	3/8	1/2	5/8
DIMENSIONS & WEIGHT					
WXHXD	in	22 ¹ / ₂ x 8 ¹ / ₂ x 22		33 x 9	³ / ₄ x 33
NET WEIGHT	lbs	31.9	34	61.8	59.5
SHIPPING WEIGHT	lbs	38.5	40.7	81.6	79.5
PACKAGE DIMENSIONS W X H X D	in	28 ³ /4 x 1	1 ¹ / ₂ x 26	39 ¹ / ₄ x 37 x 14	39 ¹ / ₄ x 37 x 14 ¹ / ₂

PERFORMANCE RATINGS	Multi Outdoor				
		18k	24k	36k	42K
OUTDOOR MODEL		FPHMR18A3A	FPHMR24A3A	FPHMR36A3A	FPHMR42A3A
SPECIFICATIONS					
POWER SOURCE		208~230/60/1	208~230/60/1	208~230/60/1	208~230/60/1
EST. YEARLY OPERATING COST	\$	\$90	\$172	\$259	\$277
RUNNING CURRENT COOLING RATED	А	6.5	8.7	11	17.5
RUNNING CURRENT HEATING RATED	А	7.3	8.7	13	17
POWER INPUT COOLING MIN. – RATED – MAX.	W	1440 (510~2610)	1920 (420~2640)	2520 (700~5000)	4020 (700~5000)
POWER INPUT HEATING MIN. – RATED – MAX.	W	1530 (450~3510)	1920 (420~4020)	3060 (600~6000)	3870 (600~6000)
POWER AND COMMUNICATION CABLE	No. x AWG	4 x 14AWG	4 x 14AWG	4 x 14AWG	4 x 14AWG
DIMENSIONS W x H x D	in	33 ⁷ /8 x 26 ³ /8 x 12 ¹ / ₄	37 ³ /8 x 33 x 13 ³ /8	37 ³ /8 x 41 ³ /8 x 13 ³ /8	37 ³ /8 x 41 ³ /8 x 13 ³ /8
NET WEIGHT	lbs	108	159	186	196
SHIPPING WEIGHT	lbs	119	170	216	225
REFRIGERATION SYSTEM					
REFRIGERANT		R410A	R410A	R410A	R410A
FACTORY PRECHARGE	OZ	63	81	106	120
FACTORY PRECHARGE	ft	50	75	100	125
LIQUID LINE O.D.	in	1/4	1/4	1/4	1/4
SUCTION LINE O.D.	in	3/8	3/8	3/8	3/8
MIN./MAX. LINE LENGTH (EACH)	ft	25/82	25/66	25/66	25/66
LINE LENGTH (TOTAL)	ft	164	197	197	262
MAX. HEIGHT DIFFERENCE	ft	49	49	49	49
SOUND PRESSURE LEVEL COOLING	dB	55	59	59	59
SOUND PRESSURE LEVEL HEATING	Α	55	59	59	59
OPERATING RANGE COOLING	°F DB	14~115	14~115	14~115	14~115
OPERATING RANGE HEATING	°F WB	-13~75	-13~75	-13~75	4-75
MINIMUM AMPACITY	Α	21A	25A	32A	35A
MAX. TD FUSE/BREAKER	Α	30A	30A	50A	50A

Your operating costs will depend on your utility rates and use. The estimated operating cost is based on a electricity cost of \$.12 per kWh. For more information, visit www.ftc.gov/energy.

Models require grille. Sold separately.

Due to continuing research in new energy-saving technology, specifications are subject to change without notice.







MULTI ZONE | THE INSIDER® CONCEALED DUCTED HEAT PUMPS

Indoor unit installs in the ceiling or furr down for unobtrusive installation. Conditioned or non-conditioned air can be added to ducting to allow fresh air into the conditioned space whenever required.

Features

- Precision Inverter® technology (variable speed compressor)
- · Soft start compressor
- · BLDC motor
- · Cooling/Heating/Fan mode
- · Dry mode
- · 3 fan speeds
- · Auto restart
- · Auto changeover
- · DiamonBlue Advanced Corrosion Protection®
- · Control lock function on controller
- · External Static Pressure Range (ESP)
 - 9K/12K/18K (0 .40) WC
 - 24K (0 .40) WC

- · Built-in low ambient standard, down to 14°F (Cooling mode)
- · Low ambient operation down to -13°F (Heating mode)
- · Low temperature compressor startup protection





Operates in extreme conditions



WIRED WALL CONTROLLER



FPHMR18A3A, FPHMR24A3A



FPHMR36A3A



FPHMR42A3A









PERFORMANCE RATINGS	Multi Zone - The Insider® Concealed Ducted Heat Pumps				
		9k	12k	18k	24k
INDOOR MODEL		FPHFD09A3A	FPHFD12A3A	FPHFD18A3A	FPHFD24A3A
SPECIFICATIONS					
CAPACITY COOLING (RATED)	Btu	9000	12000	18000	24000
CAPACITY HEATING (RATED)	Btu	9000	12000	18000	24000
MOISTURE REMOVAL	Pts/h	2.0	3.0	5.0	5.1
AIRFLOW	CFM	235/285/309	235/285/338	370/440/529	501/574/647
SOUND RATING (MAXMIN.)	dB-A	29/27/26	36/33/30	38/35/33	38/36/34
ELECTRICAL DATA					
POWER SOURCE	V-Hz-Phase	230/208-60-1	230/208-60-1	230/208-60-1	230/208-60-1
POWER AND COMMUNICATION CABLE	No. x AWG	4 x 14AWG	4 x 14AWG	4 x 14AWG	4 x 14AWG
REFRIGERATION SYSTEM					
CONNECTIONS		Flare	Flare	Flare	Flare
LIQUID LINE O.D.	in	1/4	1/4	1/4	3/8
SUCTION LINE O.D.	in	3/8	3/8	1/2	5/8
DIMENSIONS & WEIGHT					
WXHXD	in	35 7/8 x 7 1	I/2 x 17 5/8	48 7/16 x 7 1/2 x 17 5/8	39 x 10 5/8 x 30
NET WEIGHT	lbs	39.7	39.7	49.6	70.5
SHIPPING WEIGHT	lbs	46.3	47.4	56.2	81.6

PERFORMANCE RATINGS	Multi Outdoor				
		18k	24k	36k	42K
OUTDOOR MODEL		FPHMR18A3A	FPHMR24A3A	FPHMR36A3A	FPHMR42A3A
SPECIFICATIONS					
POWER SOURCE		208~230/60/1	208~230/60/1	208~230/60/1	208~230/60/1
EST. YEARLY OPERATING COST	\$	\$90	\$172	\$259	\$277
RUNNING CURRENT COOLING RATED	А	6.5	8.7	11	17.5
RUNNING CURRENT HEATING RATED	А	7.3	8.7	13	17
POWER INPUT COOLING MIN. – RATED – MAX.	W	1440 (510~2610)	1920 (420~2640)	2520 (700~5000)	4020 (700~5000)
POWER INPUT HEATING MIN. – RATED – MAX.	W	1530 (450~3510)	1920 (420~4020)	3060 (600~6000)	3870 (600~6000)
POWER AND COMMUNICATION CABLE	No. x AWG	4 x 14AWG	4 x 14AWG	4 x 14AWG	4 x 14AWG
DIMENSIONS W x H x D	in	33 ⁷ /8 x 26 ³ /8 x 12 ¹ / ₄	37 ³ /8 x 33 x 13 ³ /8	37 ³ /8 x 41 ³ /8 x 13 ³ /8	37 ³ /8 x 41 ³ /8 x 13 ³ /8
NET WEIGHT	lbs	108	159	186	196
SHIPPING WEIGHT	lbs	119	170	216	225
REFRIGERATION SYSTEM					
REFRIGERANT		R410A	R410A	R410A	R410A
FACTORY PRECHARGE	OZ	63	81	106	120
FACTORY PRECHARGE	ft	50	75	100	125
LIQUID LINE O.D.	in	1/4	1/4	1/4	1/4
SUCTION LINE O.D.	in	3/8	3/8	3/8	3/8
MIN./MAX. LINE LENGTH (EACH)	ft	25/82	25/66	25/66	25/66
LINE LENGTH (TOTAL)	ft	164	197	197	262
MAX. HEIGHT DIFFERENCE	ft	49	49	49	49
SOUND PRESSURE LEVEL COOLING	dB	55	59	59	59
SOUND PRESSURE LEVEL HEATING	Α	55	59	59	59
OPERATING RANGE COOLING	°F DB	14~115	14~115	14~115	14~115
OPERATING RANGE HEATING	°F WB	-13~75	-13~75	-13~75	4-75
MINIMUM AMPACITY	Α	21A	25A	32A	35A
MAX. TD FUSE/BREAKER	А	30A	30A	50A	50A

Your operating costs will depend on your utility rates and use. The estimated operating cost is based on a electricity cost of \$.12 per kWh. For more information, visit www.ftc.gov/energy.

Due to continuing research in new energy-saving technology, specifications are subject to change without notice.









SINGLE ZONE | WALL-MOUNTED HEAT PUMPS

Excellent efficiency and outstanding quality make Select a truly exceptional value line



115 VOLT MODELS
FSHSW09A1A, FSHSW12A1A

230/208 VOLT MODELS



FSHSW18A3A, FSHSW24A3A



FSHSW36A3A



WIRELESS REMOTE CONTROL

Features

- Inverter technology is more energy efficient and can self-adjust capacity to match cooling needs
- Multiple operating modes including: auto, cool, dry, fan only and heat
- TURBO mode operates the unit at maximum performance to quickly bring the room to set temperature
- 4 fan speeds heating or cooling: high, medium, low, "quiet", plus auto-fan
- · Continuous 'Air Sweep' up & down
- · LCD remote
- · 24-hour timer and sleep timer
- Indoor unit will briefly display set or room temperature
- Auto-restart after power interruptions
- Auto-shut flaps close when unit is off for a sleek appearance
- · Washable antimicrobial air filters
- 115V/230V models will provide cooling in outdoor temperatures down to 0°F













SELECT SERIES | SPECIFICATIONS

PERFORMANCE RATINGS		115 volt models		230/208 volt models		
SYSTEM MODEL NO.		FSHW091	FSHW121	FSHW183	FSHW243	FSHW363
INDOOR MODEL		FSHSW09A1A	FSHSW12A1A	FSHSW18A3A	FSHSW24A3A	FSHSW36A3A
OUTDOOR MODEL		FSHSR09A1A	FSHSR12A1A	FSHSR18A3A	FSHSR24A3A	FSHSR36A3A
SPECIFICATIONS			'	'		'
CAPACITY COOLING (RATED)	Btu	9000	12000	18000	24000	36000
CAPACITY COOLING MIN - MAX	Btu	3100-9600	3100-12500	3412-20472	8600-24000	7404-35997
CAPACITY HEATING (RATED) @ 47°F	Btu	9500	13000	19800	24000	34600
CAPACITY HEATING (RATED) @ 17°F	Btu	6800	7100	12800	14600	20200
CAPACITY HEATING MIN - MAX	Btu	3100-12000	3412-15013	3412-21837	8600-26000	14979-35997
SENSIBLE HEAT RATIO		0.79	0.73	0.77	0.77	0.75
HSPF		9.0	9.0	9.0	10.0	9.0
SEER		18.0	18.0	18.0	18.0	18.0
EER		10.0	10.1	9.89	11.0	8.2
MOISTURE REMOVAL	Pts/h	1.69	2.96	3.8	4.23	7.4
AIRFLOW (HIGH/MED/LOW/QUIET)	CFM	318/288/241/171	400/318/241/194	500/441/383/294	588/441/306/206	883/765/647/559
SOUND RATING - INDOOR (HIGH/MED/LOW/QUIET)	dB-A	43/38/34/28	43/39/35/29	47/44/41/35	49/46/42/36	54/49/44/37
SOUND RATING - OUTDOOR	dB-A	52	53	57	58	65
OPERATING RANGE (HEATING)	°F	-4-75	-4-75	-13-75	-13-75	-4-75
OPERATING RANGE (COOLING)	°F	0-115	0-115	0-115	0-115	0-115
EST. YEARLY OPERATING COST	U.S. \$	\$67	\$113	\$146	\$198	\$368
ELECTRICAL DATA	σ.σ. φ	1 407	μ ψ110	Ψ140	Ψ170	Ψ000
POWER SOURCE	V-Hz-Phase	115-60-1	115-60-1	230/208-60-1	230/208-60-1	230/208-60-1
MIN. AMPACITY	A	17	20	16	16	24
COOLING WATTS	W	900	1194	1820	2010	4100
COOLING AMPS	A	10.87	13.0	8.1	17.0	10.87
HEATING WATTS	W	870	1250	2090	2130	3800
HEATING AMPS	A	10.36	13.5	8.5	9.45	16.5
MAX. TD FUSE/BREAKER	A A	25	30	25	25	40
REFRIGERATION SYSTEM	<u> </u>	23] 30	25	23	40
REFRIGERANT		R410A	R410A	R410A	R410A	R410A
COMPRESSOR TYPE		Inverter	Inverter	Inverter	Inverter	Inverter
CONNECTIONS		Flare	Flare	Flare	Flare	Flare
		1/4"	1/4"	1/4"	1/4"	1/4"
LIQUID LINE O.D. SUCTION LINE O.D.	in in	3/8"	3/8"	1/2"	5/8"	5/8"
REFRIGERANT CHARGE		24.7	31.8	45.68	56.4	91.71
FACTORY PRECHARGE	oz.	25	25	25	25	25
MIN. / MAX. LINE LENGTH	ft	7/66	7/98	10/82	10/82	15/98
MAX. HEIGHT DIFFERENCE		32.8	49.2	65.0	65.6	32.8
	ft	32.8	49.2	65.0	63.6	32.8
DIMENSIONS & WEIGHT						
INDOOR UNIT	:-	31 ¹ /8 x 10 ⁷ /8 x 8	31 ¹ /8 x 11 ³ /8 x 8	38 x 11 ⁷ /8 x 9	42 ¹ /2 x 12 ⁷ /8 x 10	53 ¹ /8 x 12 ⁷ /8 x 10
W x H x D NET WEIGHT	in					
	lbs	20.9	23.2	30.9	37.5	42.0
SHIPPING WEIGHT	lbs	25.4	27.6	37.5	45.2	51.8
OUTDOOR UNIT		001/- 01	1/. 10.5/.	07.57	07.5/a 45.5/-	205/2 241/2 4777
W x H x D	in	<u> </u>	¹ / ₄ x 12 ⁵ / ₈		27 ⁵ /8 x 15 ⁵ /8	38 ⁵ /8 x 31 ¹ /8 x 16 ⁷ /8
NET WEIGHT	lbs	62.8	67.3	97.0	103.6	161
SHIPPING WEIGHT	lbs	68.4	72.8	106.9	113.5	171.9
TOTAL NET WEIGHT	lbs	83.7	90.5	127.9	141.1	203
TOTAL SHIPPING WEIGHT	lbs	93.8	100.4	144.4	158.7	223.7

Your operating costs will depend on your utility rates and use. The estimated operating cost is based on a electricity cost of \$.12 per kWh. For more information, visit www.ftc.gov/energy.

Due to continuing research in new energy-saving technology, specifications are subject to change without notice.







REFRIGERATION LINE SETS (REQUIRED) OUTSIDE DIMENSIONS

Floating Air® Pro Wall-mounted					
SYSTEM MODEL	Liquid	Suction	15' Lineset Kit	35' Lineset Kit	
FPHW091A	1/4	3/8	T32150	T32350	
FPHW121A	1/4	3/8	T32150	T32350	
FPHW093A	1/4	3/8	T32150	T32350	
PFHW123A	1/4	3/8	T32150	T32350	
FPHW183A	1/4	1/2	T42150	T42350	
FPHW243A	3/8	5/8	T53150	T53350	
FPHW363B	3/8	5/8	T53150	T53350	
Floating Air® Pro Multi Zone Outdoor					
FPHMR18A3A	1/4	3/8	T32150	T32350	
FPHMR24A3A	1/4	3/8	T32150	T32350	
FPHMR36A3A	1/4	3/8	T32150	T32350	
FPHMR42A3A	1/4	3/8	T32150	T32350	
Floating Air® Premier Wall	-mounted				
FRHW093A	1/4	3/8	T32150	T32350	
FRHW123A	1/4	3/8	T32150	T32350	
Floating Air® Select Wall-mounted					
FSHW091	1/4	3/8	T32150	T32350	
FSHW121	1/4	3/8	T32150	T32350	
FSHW183	1/4	1/2	T42150	T42350	
FSHW243	1/4	5/8	T52150	T52350	
FSHW363	1/4	5/8	T52150	T52350	
Floating Air® Pro Cassette Single Zone					
FPHC093A	1/4	3/8	T32150	T32350	
FPHC123A	1/4	3/8	T32150	T32350	
FPHC183A	1/4	1/2	T42150	T42350	
FPHC243A	3/8	5/8	T53150	T53350	
FPHC363A	3/8	3/4	T63150	T63350	
Floating Air® Pro The Insider® Single Zone Concealed Ducted					
FPHD093	1/4	3/8	T32150	T32350	
FPHD123	1/4	3/8	T32150	T32350	
FPHD183	1/4	1/2	T42150	T42350	
FPHD243	3/8	5/8	T53150	T53350	
FPHD363	3/8	3/4	T63150	T63350	

REFRIGERATION LINE SETS MIN./MAX. LENGTHS

Floating Air® Pro Wall-mounted				
SYSTEM MODEL	Min. (ft.)	Max. Each/Total (ft.)		
FPHW091A	10	50		
FPHW121A	10	50		
FPHW093A	10	50		
PFHW123A	10	50		
FPHW183A	10	66		
FPHW243A	10	66		
FPHW363B	10	66		
Floating Air® Pro Ceilin	g Cassette			
FPHC093A	25	82		
FPHC123A	25	82		
FPHC183A	25	82		
FPHC243A	25	164		
FPHC363A	25	164		
Floating Air® Pro The Insider® Concealed Ducted				
FPHD093	25	82		
FPHD123	25	82		
FPHD183	25	82		
FPHD243	25	164		
FPHD363	25	164		
Floating Air® Pro Outdoor				
FPHMR18A3A	25	82/164		
FPHMR24A3A	25	66/197		
FPHMR36A3A	25	66/246		
FPHMR42A3A	25	66/246		
Floating Air® Premier				
FRHW093A	10	66		
FRHW123A	10	66		
Floating Air® Select				
FSHW091	10	66		
FSHW121	10	66		
FSHW183	10	82		
FSHW243	10	82		
FSHW363	15	98		

TORQUE WRENCH SETTINGS

Outside Diameter		Torque	
mm	inch	ft-lbs.	N⋅m
6.35	1/4	13 – 18	17.6 – 24.5
9.52	3/8	25 – 30	33.3 – 41.2
12.7	1/2	40 – 47	53.9 - 64.7
15.88	5/8	45 – 59	61.7 - 80.4

CEILING CASSETTE GRILLES

(REQUIRED)

Decorative Grille		
FPCG0912	FPCG182436	
Fits FPHFC09A3B FPHFC12A3B	Fits FPHFC18A3B FPHFC24A3B FPHFC36A3B	





WALL CONTROLLERS

(OPTIONAL)





(OPTIONAL)



WIRELESS REMOTE ACCESSORY FOR FLOATING AIR® SELECT MODELS

FPWC1 FSWC1

FPWC1 Optional wired wall controller for Floating Air Premier single zone, and Floating Air® Pro, single and multi zone models.

DFACC

Does not work with FPHSW36A3B at this time. Please check with your Friedrich representative for options.

FSWC1 Optional wired wall controller for Floating Air® Select single zone models.

DFACC LCD remote for cooling only operation of all Floating Air Select heat pump models.

FreshAire IAQ READY

Introducing Friedrich FreshAire® IAQ.

Proven solutions that improve the health and quality of indoor air, and ease customer concerns about the air they breathe. Easy-to-install FreshAire IAQ accessories improve the health and quality of indoor air.

AIR PURIFICATION

FreshAire® Purifier APWM1

FreshAire Purifier by iWave® features needlepoint bi-polar ionization to address any mold, bacteria, virus, allergens, and VOC's that may be in your air stream to ensure delivery of healthy, clean, purified air. Optional accessory for all Friedrich wall-mounted ductless models.



ULTRAVIOLET LED

Friedrich UV UVL1

Germicidal UV light kits have been tested and certified for use on Friedrich products. The UV kit can be installed on the indoor coil and is designed to disinfect surfaces and the air as it cir culates through the ventilation system. UV light can kill airborne bacteria, viruses, mold, reduce maintenance costs and extend the life of an HVAC system. Optional accessory for all Friedrich wall-mounted ductless models.



FRIEDRICH ADVANTAGE PROGRAM

Make Friedrich Ductless Your Advantage

Exceptional Benefits for Friedrich Ductless Contractors. The Advantage Program is designed to encourage top HVAC contractors, nationwide, to become part of a motivated team of industry professionals dedicated to the sale, installation, and support of the Friedrich Floating Air® Ductless equipment line through Advantage ONLY ductless warranties, contractor rewards, exclusive promotions, and annual Friedrich product training

Ready for your Friedrich Advantage?

Contractor enrollment via your Friedrich Distributor http://www.advantage.Friedrich.com



Many Friedrich ductless models qualify for rebates

Many utility companies offer rebates on ductless air conditioners. Contact your local energy provider for information on ductless rebates or visit: http://www.dsireusa.org

Find a factory trained Friedrich ductless installer at www.friedrich.com

LINKS TO INSTALLATION/OPERATION MANUALS



FLOATING AIR® PREMIER Model FRHW093

FLOATING AIR® PREMIER Model FRHW123

FLOATING AIR® PREMIER Remote Controller (All Models)

FLOATING AIR® PRO SINGLE ZONE 115V/230V 9K & 12K Wall-mounted Systems

FLOATING AIR® PRO SINGLE/MULTI-ZONE 7K, 9K, 12K, 18, Wall-mounted Systems

FLOATING AIR® PRO SINGLE ZONE 36K Wall-mounted System

FLOATING AIR® PRO SINGLE/MULTI-ZONE Cassette Systems

FLOATING AIR® PRO MULTI-ZONE 24K, Outdoor Unit

FLOATING AIR® PRO MULTI-ZONE 36K, Outdoor Unit

FLOATING AIR® PRO MULTI-ZONE Cassette Systems

FLOATING AIR® PRO SINGLE ZONE Concealed Ducted Systems

FLOATING AIR® PRO Remote Controller

FLOATING AIR® PREMIER/PRO Wall Controller

FLOATING AIR® Accessory FPCG182436

FLOATING AIR® Accessory FPCG0912

FLOATING AIR® Wall Controller FPWC1

FLOATING AIR® SELECT 9K, 12K, 18K, 24K Wall-mounted Systems Outdoor Units

FLOATING AIR® SELECT 9K, 12K, 18K, 24K Wall-mounted Systems Indoor Units

FLOATING AIR® SELECT 36K Wall-mounted System

FRIEDRICHGO™ APP

